

Appendix 2 - Appraisal results — "Wider Wandsworth"

Wandsworth Affordable Housing Economic Viability Assessment Update "Wider Wandsworth" (incl private sites in Roehampton)

	Tenure split				(CIL	
	Aff Hsg %	Rent	Shrd Own	Profit	Mayor	Borough	Grant per unit
Model 1	25%	60%	40%	17%	£50	£250	Nil
Model 2	25%	50%	50%	17%	£50	£250	Nil
Model 3	25%	60%	40%	20%	£50	£250	Nil
Model 4	25%	50%	50%	20%	£50	£250	Nil
Model 5	25%	60%	40%	17%	£50	£250	£30,000 / £15,000
Model 6	25%	50%	50%	17%	£50	£250	£30,000 / £15,000
Model 7	25%	60%	40%	20%	£50	£250	£30,000 / £15,000
Model 8	25%	50%	50%	20%	£50	£250	£30,000 / £15,000
Model 9	33%	60%	40%	17%	£50	£250	Nil
Model 10	33%	50%	50%	17%	£50	£250	Nil
Model 11	33%	60%	40%	20%	£50	£250	Nil
Model 12	33%	50%	50%	20%	£50	£250	Nil
Model 13	33%	60%	40%	17%	£50	£250	£30,000 / £15,000
Model 14	33%	50%	50%	17%	£50	£250	£30,000 / £15,000
Model 15	33%	60%	40%	20%	£50	£250	£30,000 / £15,000
Model 16	33%	50%	50%	20%	£50	£250	£30,000 / £15,000
Model 17	40%	60%	40%	17%	£50	£250	Nil
Model 18	40%	50%	50%	17%	£50	£250	Nil
Model 19	40%	60%	40%	20%	£50	£250	Nil
Model 20	40%	50%	50%	20%	£50	£250	Nil
Model 21	40%	60%	40%	17%	£50	£250	£30,000 / £15,000
Model 22	40%	50%	50%	17%	£50	£250	£30,000 / £15,000
Model 23	40%	60%	40%	20%	£50	£250	£30,000 / £15,000
Model 24	40%	50%	50%	20%	£50	£250	£30,000 / £15,000

MODEL	1								
Density -									1
units/ha ->	100 uph	150 uph	200 uph	250 uph	300 uph	350 uph	450 uph	625 uph	
Build costs ->	£1554 per sqm	£1554 per sqm	£2087 per sqm	£2227 per sqm	£2584 per sqm	£2871 per sqm	£3261 per sqm	£3409 per sqm	
Sales value									Sales value
per sm									per sm
£3,444	1,876,702	2,552,554	- 6,806,292	- 16,234,108	- 27,537,527	- 44,259,533	- 71,068,572	- 110,078,194	£3,444
£4,198	4,591,771	6,594,268	- 1,338,865	- 9,418,682	- 19,359,017	- 34,781,161	- 59,077,236	- 93,463,640	£4,198
£4,951	7,395,275	10,747,241	4,155,146	- 2,450,057	- 11,002,916	- 25,096,973	- 46,877,593	- 76,560,468	£4,951
£5,705	10,269,686	15,010,140	9,714,230	4,550,243	- 2,513,812	- 15,206,970	- 34,469,643	- 59,368,677	£5,705
£6,458	12,962,501	19,012,324	14,962,162	11,118,477	5,467,214	- 5,758,505	- 22,478,306	- 42,754,124	£6,458
£7,212	15,743,025	23,144,866	20,305,218	17,811,689	13,534,134	3,715,821	- 10,306,073	- 25,850,951	£7,212
£7,965	18,611,258	27,405,600	25,779,682	24,613,707	21,717,082	13,285,423	1,909,641	- 8,875,113	£7,965
£8,719	21,304,073	31,387,838	30,944,022	31,072,615	29,486,348	22,373,107	13,559,492	7,229,562	£8,719
£9,472	23,996,889	35,370,076	36,108,362	37,480,138	37,244,463	31,395,934	25,112,185	23,146,473	£9,472
£10,226	26,689,704	39,352,313	41,272,702	43,887,659	44,971,099	40,382,785	36,618,307	38,926,030	£10,226
£10,979	29,557,937	43,593,965	46,698,351	50,629,104	52,994,048	49,728,242	48,409,386	55,197,310	£10,979
£11,733	32,250,752	47,576,202	51,831,105	57,002,388	60,683,075	58,630,294	59,790,238	70,768,115	£11,733
£12,486	34,943,567	51,558,439	56,963,859	63,365,211	68,372,101	67,532,345	71,123,314	86,324,614	£12,486
£13,240	37,636,383	55,540,677	62,096,613	69,728,033	76,026,804	76,434,397	82,397,706	101,818,744	£13,240
Private floor area	5,730	8,595	11,460	14,325	17,190	20,055	25,785	35,813	

Aff Hsg	25%
% SR	60%
% SO	40%
S106 (private)	£1,500 per unit
S106 (affordable)	£1,500 per unit
CSH (uplift p.u. on PD)	Level 4
CSH (p.u. uplift on AH)	Level 4
Grant	No
Developer's profit	17%
CIL (per sqm)*	£250

RLVs less existing use value

£15,620,000 per hectare £6,323,887 per acre Incl premium to landowner £18,744,000 per hectare


		Incl premium t	o landowner	£18,744,000	per hectare							
Density - units/ha ->	100 uph	150 uph	200 uph	250 uph	300 uph	350 uph	450 uph	625 uph]		Value ranges	
Build costs ->	£1554 per sqm	£1554 per sqm	£2087 per sqm	£2227 per sqm	£2584 per sqm	£2871 per sqm	£3261 per sqm	£3409 per sqm]	Current	Inflated	Inflated
Sales value									Sales value		(10% real growth)	(25% real growth)
per sq m									per sq m			
£3,444	- 16,867,298	- 16,191,446	- 25,550,292	- 34,978,108	- 46,281,527	- 63,003,533	- 89,812,572	- 128,822,194	£3,444			
£4,198	- 14,152,229	- 12,149,732	- 20,082,865	- 28,162,682	- 38,103,017	- 53,525,161	- 77,821,236	- 112,207,640	£4,198		A	
£4,951	- 11,348,725	- 7,996,759	- 14,588,854	- 21,194,057	- 29,746,916	- 43,840,973	- 65,621,593	- 95,304,468	£4,951			A
£5,705	- 8,474,314	- 3,733,860	- 9,029,770	- 14,193,757	- 21,257,812	- 33,950,970	- 53,213,643	- 78,112,677				
£6,458	- 5,781,499	268,324	- 3,781,838	- 7,625,523	- 13,276,786	- 24,502,505	- 41,222,306	- 61,498,124	£6,458			1 1
£7,212	- 3,000,975	4,400,866	1,561,218		- 5,209,866	- 15,028,179	- 29,050,073	- 44,594,951	£7,212			
£7,965	- 132,742	8,661,600	7,035,682	5,869,707	2,973,082	- 5,458,577	- 16,834,359	- 27,619,113				
£8,719	2,560,073	12,643,838	12,200,022	12,328,615	10,742,348	3,629,107	- 5,184,508	- 11,514,438	£8,719			
£9,472	5,252,889	16,626,076	17,364,362	18,736,138	18,500,463	12,651,934	6,368,185	4,402,473				
£10,226	7,945,704	20,608,313	22,528,702	25,143,659	26,227,099	21,638,785	17,874,307	20,182,030	£10,226	V		
£10,979	10,813,937	24,849,965	27,954,351	31,885,104	34,250,048	30,984,242	29,665,386	36,453,310				
£11,733	13,506,752	28,832,202	33,087,105	38,258,388	41,939,075	39,886,294	41,046,238	52,024,115				
£12,486	16,199,567	32,814,439	38,219,859	44,621,211	49,628,101	48,788,345	52,379,314	67,580,614	£12,486			1
£13,240	18,892,383	36,796,677	43,352,613	50,984,033	57,282,804	57,690,397	63,653,706	83,074,744	£13,240			V

RLVs less existing use value

Industrial/Storage/Distribution

£11,620,000 per hectare £4,704,453 per acre lncl premium to landowner £13,944,000 per hectare

Density -									
units/ha ->	100 uph	150 uph	200 uph	250 uph	300 uph	350 uph	450 uph	625 uph	
Build costs ->	£1554 per sqm	£1554 per sqm	£2087 per sqm	£2227 per sqm	£2584 per sqm	£2871 per sqm	£3261 per sqm	£3409 per sqm	
Sales value		•	•			•			Sales value
per sq m									per sq m
£3,444	- 12,067,298	- 11,391,446	- 20,750,292	- 30,178,108	- 41,481,527	- 58,203,533	- 85,012,572	- 124,022,194	£3,444
£4,198	- 9,352,229	- 7,349,732	- 15,282,865	- 23,362,682	- 33,303,017	- 48,725,161	- 73,021,236	- 107,407,640	£4,198
£4,951	- 6,548,725	- 3,196,759	- 9,788,854	- 16,394,057	- 24,946,916	- 39,040,973	- 60,821,593	- 90,504,468	£4,951
£5,705	- 3,674,314	1,066,140	- 4,229,770	- 9,393,757	- 16,457,812	- 29,150,970	- 48,413,643	- 73,312,677	£5,705
£6,458	- 981,499	5,068,324	1,018,162	- 2,825,523	- 8,476,786	- 19,702,505	- 36,422,306	- 56,698,124	£6,458
£7,212	1,799,025	9,200,866	6,361,218	3,867,689	- 409,866	- 10,228,179	- 24,250,073	- 39,794,951	£7,212
£7,965	4,667,258	13,461,600	11,835,682	10,669,707	7,773,082	- 658,577	- 12,034,359	- 22,819,113	£7,965
£8,719	7,360,073	17,443,838	17,000,022	17,128,615	15,542,348	8,429,107	- 384,508	- 6,714,438	£8,719
£9,472	10,052,889	21,426,076	22,164,362	23,536,138	23,300,463	17,451,934	11,168,185	9,202,473	£9,472
£10,226	12,745,704	25,408,313	27,328,702	29,943,659	31,027,099	26,438,785	22,674,307	24,982,030	£10,226
£10,979	15,613,937	29,649,965	32,754,351	36,685,104	39,050,048	35,784,242	34,465,386	41,253,310	£10,979
£11,733	18,306,752	33,632,202	37,887,105	43,058,388	46,739,075	44,686,294	45,846,238	56,824,115	£11,733
£12,486	20,999,567	37,614,439	43,019,859	49,421,211	54,428,101	53,588,345	57,179,314	72,380,614	£12,486
£13 240	23 692 383	41 596 677	48 152 613	55 784 033	62 082 804	62 490 397	68 453 706	87 874 744	£13.240



RLVs less existing use value

£6,000,000 per hectare £2,429,150 per acre lncl premium to landowner £7,200,000 per hectare

Car Parking sites etc

Density -									1			
units/ha ->	100 uph	150 uph	200 uph	250 uph	300 uph	350 uph	450 uph	625 uph			Value ranges	
Build costs ->	£1554 per sqm	£1554 per sqm	£2087 per sqm	£2227 per sqm	£2584 per sqm	£2871 per sqm	£3261 per sqm	£3409 per sqm		Current	Inflated	Inflated
Sales value									Sales value		(10% real growth)	(25% real growth)
per sq m									per sq m			
£3,444	- 5,323,298	- 4,647,446	- 14,006,292	- 23,434,108	- 34,737,527	- 51,459,533	- 78,268,572	- 117,278,194	£3,444			
£4,198	- 2,608,229	- 605,732	- 8,538,865	- 16,618,682	- 26,559,017	- 41,981,161	- 66,277,236	- 100,663,640	£4,198			
£4,951	195,275	3,547,241	- 3,044,854	- 9,650,057	- 18,202,916	- 32,296,973	- 54,077,593	- 83,760,468	£4,951			A
£5,705	3,069,686	7,810,140	2,514,230	- 2,649,757	- 9,713,812	- 22,406,970	- 41,669,643	- 66,568,677	£5,705			
£6,458	5,762,501	11,812,324	7,762,162	3,918,477	- 1,732,786	- 12,958,505	- 29,678,306	- 49,954,124	£6,458			1 1
£7,212	8,543,025	15,944,866	13,105,218	10,611,689	6,334,134	- 3,484,179	- 17,506,073	- 33,050,951	£7,212			
£7,965	11,411,258	20,205,600	18,579,682	17,413,707	14,517,082	6,085,423	- 5,290,359	- 16,075,113	£7,965			
£8,719	14,104,073	24,187,838	23,744,022	23,872,615	22,286,348	15,173,107	6,359,492	29,562				
£9,472	16,796,889	28,170,076	28,908,362	30,280,138	30,044,463	24,195,934	17,912,185	15,946,473	£9,472			
£10,226	19,489,704	32,152,313	34,072,702	36,687,659	37,771,099	33,182,785	29,418,307	31,726,030	£10,226	V		
£10,979	22,357,937	36,393,965	39,498,351	43,429,104	45,794,048	42,528,242	41,209,386	47,997,310	£10,979			
£11,733	25,050,752	40,376,202	44,631,105	49,802,388	53,483,075	51,430,294	52,590,238	63,568,115				, , ,
£12,486	27,743,567	44,358,439	49,763,859	56,165,211	61,172,101	60,332,345	63,923,314	79,124,614	£12,486			
£13,240	30,436,383	48,340,677	54,896,613	62,528,033	68,826,804	69,234,397	75,197,706	94,618,744	£13,240			V

RLVs less existing use value

£4,000,000 per hectare £1,619,433 per acre Incl premium to landowner £4,800,000 per hectare

Density -			l .			1			1			
units/ha ->	100 uph	150 uph	200 uph	250 uph	300 uph	350 uph	450 uph	625 uph			Value ranges	
Build costs ->	£1554 per sqm	£1554 per sqm	£2087 per sqm	£2227 per sqm	£2584 per sqm	£2871 per sqm	£3261 per sqm	£3409 per sqm		Current	Inflated	Inflated
Sales value									Sales value		(10% real growth)	(25% real growth
Eper sq m									£per sq m			
£3,444	- 2,923,298	- 2,247,446	- 11,606,292	- 21,034,108	- 32,337,527	- 49,059,533	- 75,868,572	- 114,878,194	£3,444			
£4,198	- 208,229	1,794,268	- 6,138,865	- 14,218,682	- 24,159,017	- 39,581,161	- 63,877,236	- 98,263,640	£4,198			
£4,951	2,595,275	5,947,241	- 644,854	- 7,250,057	- 15,802,916	- 29,896,973	- 51,677,593	- 81,360,468	£4,951			A
£5,705	5,469,686	10,210,140	4,914,230		- 7,313,812	- 20,006,970	- 39,269,643	- 64,168,677	£5,705			
£6,458	8,162,501	14,212,324	10,162,162	6,318,477	667,214	- 10,558,505	- 27,278,306	- 47,554,124	£6,458			
£7,212	10,943,025	18,344,866	15,505,218	13,011,689	8,734,134	- 1,084,179	- 15,106,073	- 30,650,951	£7,212			
£7,965	13,811,258	22,605,600	20,979,682	19,813,707	16,917,082	8,485,423	- 2,890,359	- 13,675,113				
£8,719	16,504,073	26,587,838	26,144,022	26,272,615	24,686,348	17,573,107	8,759,492	2,429,562				
£9,472	19,196,889	30,570,076	31,308,362	32,680,138	32,444,463	26,595,934	20,312,185	18,346,473				
£10,226	21,889,704	34,552,313	36,472,702	39,087,659	40,171,099	35,582,785	31,818,307	34,126,030	£10,226	V		
£10,979	24,757,937	38,793,965	41,898,351	45,829,104	48,194,048	44,928,242	43,609,386	50,397,310			V	
£11,733	27,450,752	42,776,202	47,031,105	52,202,388	55,883,075	53,830,294	54,990,238	65,968,115				
£12,486	30,143,567	46,758,439	52,163,859	58,565,211	63,572,101	62,732,345	66,323,314	81,524,614	£12,486			
£12 240	22 026 202	E0 740 677	57 206 612	64 029 022	71 226 904	71 624 207	77 507 706	97 019 744	£12 240			1

ODEL	•								
Density -]
units/ha ->	100 uph	150 uph	200 uph	250 uph	300 uph	350 uph	450 uph	625 uph	
Build costs ->	£1554 per sqm	£1554 per sqm	£2087 per sqm	£2227 per sqm	£2584 per sqm	£2871 per sqm	£3261 per sqm	£3409 per sqm	
Sales value									Sales value
psm									psm
£3,444	1,876,702	2,552,554	- 6,806,292	- 16,234,108	- 27,537,527	- 44,259,533	- 71,068,572	- 110,078,194	£3,444
£4,198	4,591,771	6,594,268	- 1,338,865	- 9,418,682	- 19,359,017	- 34,781,161	- 59,077,236	- 93,463,640	£4,198
£4,951	7,395,275	10,747,241	4,155,146	- 2,450,057	- 11,002,916	- 25,096,973	- 46,877,593	- 76,560,468	£4,951
£5,705	10,269,686	15,010,140	9,714,230	4,550,243	- 2,513,812	- 15,206,970	- 34,469,643	- 59,368,677	£5,705
£6,458	12,962,501	19,012,324	14,962,162	11,118,477	5,467,214	- 5,758,505	- 22,478,306	- 42,754,124	£6,458
£7,212	15,743,025	23,144,866	20,305,218	17,811,689	13,534,134	3,715,821	- 10,306,073	- 25,850,951	£7,212
£7,965	18,611,258	27,405,600	25,779,682	24,613,707	21,717,082	13,285,423	1,909,641	- 8,875,113	£7,965
£8,719	21,304,073	31,387,838	30,944,022	31,072,615	29,486,348	22,373,107	13,559,492	7,229,562	£8,719
£9,472	23,996,889	35,370,076	36,108,362	37,480,138	37,244,463	31,395,934	25,112,185	23,146,473	£9,472
£10,226	26,689,704	39,352,313	41,272,702	43,887,659	44,971,099	40,382,785	36,618,307	38,926,030	£10,226
£10,979	29,557,937	43,593,965	46,698,351	50,629,104	52,994,048	49,728,242	48,409,386	55,197,310	£10,979
£11,733	32,250,752	47,576,202	51,831,105	57,002,388	60,683,075	58,630,294	59,790,238	70,768,115	£11,733
£12,486	34,943,567	51,558,439	56,963,859	63,365,211	68,372,101	67,532,345	71,123,314	86,324,614	£12,486
£13,240	37,636,383	55,540,677	62,096,613	69,728,033	76,026,804	76,434,397	82,397,706	101,818,744	£13,240

Aff Hsg	25%
% SR	60%
% SO	40%
S106 (private)	£1,500 per unit
S106 (affordable)	£1,500 per unit
CSH (% uplift on Private	0%
CSH (% uplift on AH)	0%
Grant	No
Developer's profi	17%

RLVs less existing use value	£15,620,000 per hectare	Office
	£6,323,887 per acre	

Density -												
units/ha -> Build costs->	100 uph	150 uph £1554 per sqm	200 uph	250 uph	300 uph	350 uph	450 uph	625 uph		Current	Value ranges Inflated	Inflated
	£ 1554 per sqrii	£1554 per sqrii	£2067 per sqrii	£2227 per sqrii	£2364 per sqrii	£207 i pei sqiii	£326 i pei sqiii		•	Current	(10% real growth)	(25% real growth)
Sales value									Sales value		(10% lear growth)	(25% real glowill)
£per sq m		_				_		_	£per sq m			
£3,444	8	8	8	⊗	8	8	⊗	8	£3,444			
£4,198	8	8	8	8	8	8	8	8	£4,198		A	
£4,951	8	8	8	8	8	8	8	8	£4,951			
£5,705	8	8	8	8	8	8	8	8	£5,705			
£6,458	8	<u> </u>	8	8	8	8	8	8	£6,458			T
£7,212	8	(0)	0	8	8	8	8	⊗	£7,212			
£7,965	8	8	0	0	8	8	8	⊗	£7,965			
£8,719	0	8	(9)	8	8	8	8	®	£8,719			
£9,472	0	8	(3)	8	8	8	8	0	£9,472			
£10,226	0	0	0	8	0	9	8	0	£10,226	V		
£10,979	9	0	0	(3)	0	9	(3)	0	£10,979		V	
£11,733	9	0	<u> </u>	0	0	0	0	9	£11,733			
£12,486	9	0	<u>©</u>	0	0	0	0	8	£12,486			
£13,240	8	(3)	8		<u>©</u>	8	<u>©</u>	0	£13,240			V

RLVs less existing use value	£11,620,000 per hectare	Industrial/Storage/Distribution
	£4,704,453 per acre	

Density - units/ha ->	100 uph	150 uph	200 uph	250 uph	300 uph	350 uph	450 uph	625 uph			Value ranges	
Build costs ->	£1554 per sqm	£1554 per sqm	£2087 per sqm	£2227 per sqm		£2871 per sqm				Current	Inflated	Inflated
Sales value per sq m									Sales value per sq m		(10% real growth)	(25% real growth)
£3,444	8	8	8	8	8	8	8	8	£3,444	A		
£4,198	8	8	8	8	8	8	8	<u>®</u>	£4,198		A	
£4,951	8	8	8	8	8	8	8	8	£4,951			A
£5,705	8	(0)	8	8	8	8	8	⊗	£5,705			
£6,458	8	8	8	8	8	8	8	8	£6,458			
£7,212	8	8	8	8	8	8	8	8	£7,212			
£7,965	8	8	8	8	8	8	8	8	£7,965			
£8,719	8	8	8	8	8	8	8	8	£8,719			
£9,472	8	<u>©</u>	8	8	8	8	<u> </u>	8	£9,472			
£10,226	©	<u>©</u>	8	8	8	8	<u> </u>	8	£10,226			
£10,979	6	(3)	(6)	(9)	69	(9)	8	69	£10,979		V	
£11,733	8	8	(6)	(9)	(9)	(9)	(9)	<u> </u>	£11,733		•	
£12,486	8	8	(6)	(9)	<u> </u>	8	(6)	<u> </u>	£12,486			
£13,240	<u>©</u>	<u>©</u>	(8)	(8)	(9)	(8)	<u>()</u>	<u> </u>	£13,240			V

RLVs less existing use value	£6,000,000 per hectare	Car Parking sites et
	£2,429,150 per acre	

Density - units/ha ->	100 uph	150 uph	200 uph	250 uph	300 uph	350 uph	450 uph	625 uph			Value ranges	
Build costs ->	£1554 per sqm	£1554 per sqm	£2087 per sqm	£2227 per sqm	£2584 per sqm	£2871 per sqm	£3261 per sqm	£3409 per sqm		Current	Inflated	Inflated
Sales value		•		•	•	•			Sales value		(10% real growth)	(25% real growth
£per sq m									£per sq m			
£3,444	8	8	8	8	8	8	8	8	£3,444			
£4,198	8	8	8	8	8	8	8	8	£4,198			
£4,951	(5)	8	8	8	8	8	8	8	£4,951			A
£5,705	<u> </u>	8	<u>©</u>	8	8	8	8	8	£5,705			
£6,458	<u> </u>	(3)	<u>©</u>	(3)	8	8	8	8	£6,458			T
£7,212	9	0	0	0	0	8	8	⊗	£7,212			
£7,965	9	9	0	9	0	0	8	<u>®</u>	£7,965			
£8,719	(9)	(9)	9	9	0	0	(0	£8,719			
£9,472	(9)	9	8	9	0	0	(9)	8	£9,472			
£10,226	(9)	8	<u>©</u>	9	8	8	(9)	©	£10,226			
£10,979	(5)	8	<u>©</u>	9	8	8	<u> </u>	<u>©</u>	£10,979			
£11,733	0	9	9	9	0	8	(9)	(6)	£11,733			1 1
£12,486	0	9	9	9	0	8	9	(6)	£12,486			
£13.240	8	(8)	0	8	(6)	0	(6)	0	£13 240			1 7

RLVs less existing use value	£4,000,000 per hectare	Community sites/backlands
	£1,619,433 per acre	

Density - units/ha ->	100 uph	150 uph	200 uph	250 uph	300 uph	350 uph	450 uph	625 uph			Value ranges	
Build costs ->		£1554 per sqm								Current	Inflated	Inflated
Sales value									Sales value		(10% real growth)	(25% real growth)
per sq m									per sq m			
£3,444	8	8	8	8	8	8	8	8	£3,444	A		
£4,198	8	3	8	8	8	8	8	8	£4,198			
£4,951	(3)	3	8	8	8	8	8	8	£4,951			A
£5,705	<u> </u>	<u>©</u>	<u>©</u>	8	8	8	8	8	£5,705			
£6,458	((0)	8	(3)	0	8	8	8	£6,458			
£7,212	<u>(0)</u>	(0)	8	8	0	8	8	8	£7,212			
£7,965	8	8	0	8	0	0	8	8	£7,965			
£8,719	8	8	8	8	0	0	8	(9)	£8,719			
£9,472	8	8	0	8	0	0	(3)	0	£9,472			
£10,226	©	0	0	8	0	0	(3)	0	£10,226	V		
£10,979	(0	(<u>(9)</u>	0	0	(3)	(£10,979		V	
£11,733	<u>©</u>	0	<u> </u>	<u> </u>	0	0	0	8	£11,733			-
£12,486	<u>©</u>	8	<u>©</u>	9	<u>©</u>	8	3	(3)	£12,486			
£13,240	(0	8	(3)	0	0	(8)	8	£13,240	-		V


2								
100 uph	150 uph	200 uph	250 uph	300 uph	350 uph	450 uph	625 uph	
								1
£1554 per sqm	£1554 per sqm	£2087 per sqm	£2227 per sqm	£2584 per sqm	£2871 per sqm	£3261 per sqm	£3409 per sqm	
								Sales value
								per sm
2.042.170	2 901 071	6 424 400	. 15 7/2 200	. 26 022 121	. 42 516 120	- 70 067 127	. 100 641 210	£3,44
								£4.198
								£4,95
								£5,705
								£6,458
15,906,197	23,390,621	20,668,309	18,275,168	14,122,806	4,438,698	- 9,318,304	- 24,414,075	£7,212
18,774,429	27,648,244	26,137,330	25,077,186	22,305,754	13,998,019	2,883,717	- 7,476,557	£7,96
21,467,245	31,630,482	31,301,670	31,529,221	30,066,426	23,085,704	14,533,568	8,608,926	£8,719
24,160,060	35,612,719	36,466,010	37,936,743	37,824,540	32,098,238	26,072,554	24,525,837	£9,472
26,852,875	39,594,956	41,630,350	44,344,265	45,542,574	41,085,089	37,578,675	40,286,181	£10,226
29,721,108	43,836,608	47,050,550	51,085,709	53,565,523	50,420,243	49,356,032	56,552,532	£10,979
								£11,73
								£12,486
								£13,240
5,730	8,595	11,460	14,325	17,190	20,055	25,785	35,813	
ina use value			£15 620 000	ner hectare		Office		
ing doc value						011100		
	Incl premium t	o landowner	£18,744,000	per hectare				
1	I	I				I	1	1
100 uph	150 uph	200 uph	250 uph	300 uph	350 uph	450 uph	625 uph	
								1
								Sales value
								per sq m
	100 uph £1554 per sqm 2,042,179 4,757,248 10,432,867 11,432,867 11,3125,673 15,006,197 15,006,197 14,476,036 24,4160,030 25,522,106 32,415,923 37,799,553 37,799,553 ing use value	100 uph 150 uph E1554 per sqm E1554 per sqm 2,042,179 2,801,971 4,757,248 6,843,696 7,560,751 10,992,998 10,432,867 15,256,895 115,096,197 23,390,821 115,096,197 23,390,821 115,096,197 23,390,821 21,467,245 31,630,482 21,467,245 31,630,482 21,467,245 31,630,482 21,467,245 31,630,482 21,4160,296 32,413,923 47,818,846 33,719,9553 65,783,330 37,799,553 65,783,330 6,595 ing use value Incl premium t Incl premium t 100 uph 150 uph	100 uph 150 uph 200 uph E1554 per sqm E1554 per sqm E2087 per sqm 2,042,179 2,801,971 6,421,490 4,767,248 6,843,866 959,482 10,432,867 15,256,895 10,082,767 10,432,867 15,256,895 10,082,767 15,125,673 19,256,896 10,082,767 15,125,673 19,256,896 10,082,767 15,125,673 19,256,896 10,082,767 15,774,429 12,256,895 10,082,767 15,774,429 12,568,895 11,536,568 15,774,429 12,568,895 11,536,568 15,774,429 13,568,648 11,536,568 15,774,429 13,568,648 11,536,568 15,774,429 13,568,648 11,568,568 15,774,429 13,568,648 11,568,568 15,774,429 13,568,648 11,568,568 15,774,429 13,568,648 11,568,568 15,774,429 13,568,648 11,568,568 15,774,429 13,568,648 11,568,568 15,774,429 13,568,648 11,568,568 15,774,774,774,774,774,774,774,774,774,77	100 uph 150 uph 200 uph 250 uph	100 uph 150 uph 200 uph 250 uph 300 uph E1554 per sqm E1554 per sqm E2087 per sqm E2227 per sqm E2584 per	100 uph 150 uph 200 uph 250 uph 300 uph 350 uph 350 uph 150 uph 250 uph 300 uph 350 uph 350 uph 2554 per sqm £1554 per sqm £287 per sqm £2227 per sqm £2584 per sqm £2871 per sqm £2687 per sqm £2584 per sqm £2871 per sqm £2871 per sqm £2871 per sqm £2871 per sqm £2882 per sqm £28871 per sq	100 uph 150 uph 200 uph 250 uph 300 uph 350 uph 450 uph 450 uph 2554 per sqm E1554 per sqm E2087 per sqm E2227 per sqm E2584 per sqm E2871 per sqm E3261 per sqm	100 uph 150 uph 200 uph 250 uph 300 uph 350 uph 450 uph 625

Aff Hsg	25%
% SR	50%
% SO	50%
S106 (private)	£1,500 per unit
S106 (affordable)	£1,500 per unit
CSH (uplift p.u. on PD)	Level 4
CSH (p.u. uplift on AH)	Level 4
Grant	No
Developer's profit	17%
CIL (per sqm)*	£250

Density -			l					l		1					
units/ha ->	100 uph	150 uph	200 uph	250 uph	300 uph	350 uph	450 uph	625 uph				Value ran	ges		
Build costs ->	£1554 per sqm	£1554 per sqm	£2087 per sqm	£2227 per sqm	£2584 per sqm	£2871 per sqm	£3261 per sqm	£3409 per sqm		Current	t	Inflate	d	Infla	ited
Sales value									Sales value			(10% real gr	rowth)	(25% rea	I growth
per sq m									per sq m						
£3,444	- 16,701,821	- 15,942,029	- 25,165,490	- 34,487,209	- 45,667,131	- 62,260,128	- 88,811,127	- 127,385,318	£3,444	A					
£4,198	- 13,986,752	- 11,900,314	- 19,703,482	- 27,671,784	- 37,488,622	- 52,781,756	- 76,819,790	- 110,770,764	£4,198						
£4,951	- 11,183,249	- 7,751,002	- 14,214,895	- 20,710,002	- 29,132,521	- 43,097,568	- 64,620,148	- 93,867,591	£4,951					1	_
£5,705	- 8,311,143	- 3,488,105	- 8,661,243	- 13,716,553	- 20,651,982	- 33,207,565	- 52,212,198	- 76,675,801	£5,705					/	
£6,458	- 5,618,327	514,080	- 3,418,747	- 7,155,178	- 12,679,530	- 23,769,358	- 40,220,861	- 60,061,247	£6,458					1 4	_
£7,212	- 2,837,803	4,646,621	1,924,309	- 468,832	- 4,621,194	- 14,305,302	- 28,062,304	- 43,158,075	£7,212						
£7,965	30,429	8,904,244	7,393,330	6,333,186	3,561,754	- 4,745,981	- 15,860,283	- 26,220,557	£7,965						
£8,719	2,723,245	12,886,482	12,557,670	12,785,221	11,322,426	4,341,704	- 4,210,432	- 10,135,074	£8,719						
£9,472	5,416,060	16,868,719	17,722,010	19,192,743	19,080,540	13,354,238	7,328,554	5,781,837	£9,472		,				
£10,226	8,108,875	20,850,956	22,886,350	25,600,265	26,798,574	22,341,089	18,834,675	21,542,181	£10,226						
£10,979	10,977,108	25,092,608	28,306,550	32,341,709	34,821,523	31,676,243	30,612,032	37,808,532	£10,979						
£11,733	13,669,923	29,074,845	33,439,303	38,708,112	42,510,549	40,578,295	41,992,884	53,365,031	£11,733					7	5
£12,486	16,362,739	33,057,083	38,572,057	45,070,934	50,199,575	49,480,345	53,312,220	68,921,529	£12,486					\ \	
£13,240	19.055.553	37.039.320	43.704.811	51.433.757	57.845.666	58.378.710	64.586.613	84.396.401	£13,240						

RLVs less existing use value £11,620,000 per hectare £4,704,435 per acre incl premium to landowner £1,944,000 per hectare

Density -									
units/ha ->	100 uph	150 uph	200 uph	250 uph	300 uph	350 uph	450 uph	625 uph	
Build costs ->	£1554 per sqm	£1554 per sqm	£2087 per sqm	£2227 per sqm	£2584 per sqm	£2871 per sqm	£3261 per sqm	£3409 per sqm	
Sales value									Sales value
per sq m									per sq m
£3,444	- 11,901,821	- 11,142,029	- 20,365,490	- 29,687,209	- 40,867,131	- 57,460,128	- 84,011,127	- 122,585,318	£3,444
£4,198	- 9,186,752	- 7,100,314	- 14,903,482	- 22,871,784	- 32,688,622	- 47,981,756	- 72,019,790	- 105,970,764	£4,198
£4,951	- 6,383,249	- 2,951,002	- 9,414,895	- 15,910,002	- 24,332,521	- 38,297,568	- 59,820,148	- 89,067,591	£4,951
£5,705	- 3,511,143	1,311,895	- 3,861,243	- 8,916,553	- 15,851,982	- 28,407,565	- 47,412,198	- 71,875,801	£5,705
£6,458	- 818,327	5,314,080	1,381,253	- 2,355,178	- 7,879,530	- 18,969,358	- 35,420,861	- 55,261,247	£6,458
£7,212	1,962,197	9,446,621	6,724,309	4,331,168	178,806	- 9,505,302	- 23,262,304	- 38,358,075	£7,212
£7,965	4,830,429	13,704,244	12,193,330	11,133,186	8,361,754	54,019	- 11,060,283	- 21,420,557	£7,965
£8,719	7,523,245	17,686,482	17,357,670	17,585,221	16,122,426	9,141,704	589,568	- 5,335,074	£8,719
£9,472	10,216,060	21,668,719	22,522,010	23,992,743	23,880,540	18,154,238	12,128,554	10,581,837	£9,472
£10,226	12,908,875	25,650,956	27,686,350	30,400,265	31,598,574	27,141,089	23,634,675	26,342,181	£10,226
£10,979	15,777,108	29,892,608	33,106,550	37,141,709	39,621,523	36,476,243	35,412,032	42,608,532	£10,979
£11,733	18,469,923	33,874,845	38,239,303	43,508,112	47,310,549	45,378,295	46,792,884	58,165,031	£11,733
£12,486	21,162,739	37,857,083	43,372,057	49,870,934	54,999,575	54,280,345	58,112,220	73,721,529	£12,486
£13,240	23,855,553	41.839.320	48.504.811	56.233.757	62.645.666	63,178,710	69.386.613	89,196,401	£13,240



RLVs less existing use value £5,000,000 per hectare £2,429,150 per acre lncl premium to landowner £2,720,000 per hectare

Density - units/ha ->	100 uph	150 uph	200 uph	250 uph	300 uph	350 uph	450 uph	625 uph			Value ranges	
Build costs ->	£1554 per sqm	£1554 per sqm		£2227 per sqm		£2871 per sqm				Current	Inflated	Inflated
Sales value									Sales value		(10% real growth)	(25% real growth)
per sq m									per sq m			
£3,444	- 5,157,821	- 4,398,029	- 13,621,490	- 22,943,209	- 34,123,131	- 50,716,128	- 77,267,127	- 115,841,318	£3,444	A		
£4,198	- 2,442,752	- 356,314	- 8,159,482	- 16,127,784	- 25,944,622	- 41,237,756	- 65,275,790	- 99,226,764	£4,198			
£4,951	360,751	3,792,998	- 2,670,895	- 9,166,002	- 17,588,521	- 31,553,568	- 53,076,148	- 82,323,591	£4,951			A
£5,705	3,232,857	8,055,895	2,882,757	- 2,172,553	- 9,107,982	- 21,663,565	- 40,668,198	- 65,131,801	£5,705			
£6,458	5,925,673	12,058,080	8,125,253	4,388,822	- 1,135,530	- 12,225,358	- 28,676,861	- 48,517,247	£6,458			1
£7,212	8,706,197	16,190,621	13,468,309	11,075,168	6,922,806	- 2,761,302	- 16,518,304	- 31,614,075	£7,212			
£7,965	11,574,429	20,448,244	18,937,330	17,877,186	15,105,754	6,798,019	- 4,316,283	- 14,676,557	£7,965			
£8,719	14,267,245	24,430,482	24,101,670	24,329,221	22,866,426	15,885,704	7,333,568	1,408,926	£8,719			
£9,472	16,960,060	28,412,719	29,266,010	30,736,743	30,624,540	24,898,238	18,872,554	17,325,837	£9,472			
£10,226	19,652,875	32,394,956	34,430,350	37,144,265	38,342,574	33,885,089	30,378,675	33,086,181	£10,226	V		
£10,979	22,521,108	36,636,608	39,850,550	43,885,709	46,365,523	43,220,243	42,156,032	49,352,532	£10,979			
£11,733	25,213,923	40,618,845	44,983,303	50,252,112	54,054,549	52,122,295	53,536,884	64,909,031	£11,733			
£12,486	27,906,739	44,601,083	50,116,057	56,614,934	61,743,575	61,024,345	64,856,220	80,465,529	£12,486			
£13,240	30,599,553	48,583,320	55,248,811	62,977,757	69,389,666	69,922,710	76,130,613	95,940,401	£13,240			

RLVs less existing use value £4,000,000 per hectare £1,619,633 per acre lncl premium to landowner £1,619,633 per acre

Density -												
units/ha ->	100 uph	150 uph	200 uph	250 uph	300 uph	350 uph	450 uph	625 uph			Value ranges	
Build costs ->	£1554 per sqm	£1554 per sqm	£2087 per sqm	£2227 per sqm	£2584 per sqm	£2871 per sqm	£3261 per sqm	£3409 per sqm		Current	Inflated	Inflated
Sales value									Sales value		(10% real growth)	(25% real growth)
£per sq m									£per sq m			
£3,444	- 2,757,821	- 1,998,029	- 11,221,490	- 20,543,209	- 31,723,131	- 48,316,128	- 74,867,127	- 113,441,318	£3,444			
£4,198	- 42,752	2,043,686	- 5,759,482	- 13,727,784	- 23,544,622	- 38,837,756	- 62,875,790	- 96,826,764	£4,198			
£4,951	2,760,751	6,192,998	- 270,895	- 6,766,002	- 15,188,521	- 29,153,568	- 50,676,148	- 79,923,591	£4,951			
£5,705	5,632,857	10,455,895	5,282,757	227,447	- 6,707,982	- 19,263,565	- 38,268,198	- 62,731,801	£5,705			
£6,458	8,325,673	14,458,080	10,525,253	6,788,822	1,264,470	- 9,825,358	- 26,276,861	- 46,117,247	£6,458			1 1
£7,212	11,106,197	18,590,621	15,868,309	13,475,168	9,322,806	- 361,302	- 14,118,304	- 29,214,075	£7,212			
£7,965	13,974,429	22,848,244	21,337,330	20,277,186	17,505,754	9,198,019	- 1,916,283	- 12,276,557	£7,965			
£8,719	16,667,245	26,830,482	26,501,670	26,729,221	25,266,426	18,285,704	9,733,568	3,808,926	£8,719			
£9,472	19,360,060	30,812,719	31,666,010	33,136,743	33,024,540	27,298,238	21,272,554	19,725,837	£9,472			
£10,226	22,052,875	34,794,956	36,830,350	39,544,265	40,742,574	36,285,089	32,778,675	35,486,181	£10,226			
£10,979	24,921,108	39,036,608	42,250,550	46,285,709	48,765,523	45,620,243	44,556,032	51,752,532	£10,979			
£11,733	27,613,923	43,018,845	47,383,303	52,652,112	56,454,549	54,522,295	55,936,884	67,309,031	£11,733			
£12,486	30,306,739	47,001,083	52,516,057	59,014,934	64,143,575	63,424,345	67,256,220	82,865,529	£12,486			
£13,240	32,999,553	50,983,320	57,648,811	65,377,757	71,789,666	72,322,710	78,530,613	98,340,401	£13,240			

ODLL	-								
Density -									1
units/ha ->	100 uph	150 uph	200 uph	250 uph	300 uph	350 uph	450 uph	625 uph	
Build costs ->	£1554 per sqm	£1554 per sqm	£2087 per sqm	£2227 per sqm	£2584 per sqm	£2871 per sqm	£3261 per sqm	£3409 per sqm	
Sales value									Sales value
psm									psm
£3,444	2,042,179	2,801,971	- 6,421,490	- 15,743,209	- 26,923,131	- 43,516,128	- 70,067,127	- 108,641,318	£3,444
£4,198	4,757,248	6,843,686	- 959,482	- 8,927,784	- 18,744,622	- 34,037,756	- 58,075,790	- 92,026,764	£4,198
£4,951	7,560,751	10,992,998	4,529,105	- 1,966,002	- 10,388,521	- 24,353,568	- 45,876,148	- 75,123,591	£4,951
£5,705	10,432,857	15,255,895	10,082,757	5,027,447	- 1,907,982	- 14,463,565	- 33,468,198	- 57,931,801	£5,705
£6,458	13,125,673	19,258,080	15,325,253	11,588,822	6,064,470	- 5,025,358	- 21,476,861	- 41,317,247	£6,458
£7,212	15,906,197	23,390,621	20,668,309	18,275,168	14,122,806	4,438,698	- 9,318,304	- 24,414,075	£7,212
£7,965	18,774,429	27,648,244	26,137,330	25,077,186	22,305,754	13,998,019	2,883,717	- 7,476,557	£7,965
£8,719	21,467,245	31,630,482	31,301,670	31,529,221	30,066,426	23,085,704	14,533,568	8,608,926	£8,719
£9,472	24,160,060	35,612,719	36,466,010	37,936,743	37,824,540	32,098,238	26,072,554	24,525,837	£9,472
£10,226	26,852,875	39,594,956	41,630,350	44,344,265	45,542,574	41,085,089	37,578,675	40,286,181	£10,226
£10,979	29,721,108	43,836,608	47,050,550	51,085,709	53,565,523	50,420,243	49,356,032	56,552,532	£10,979
£11,733	32,413,923	47,818,845	52,183,303	57,452,112	61,254,549	59,322,295	60,736,884	72,109,031	£11,733
£12,486	35,106,739	51,801,083	57,316,057	63,814,934	68,943,575	68,224,345	72,056,220	87,665,529	£12,486
£13,240	37,799,553	55,783,320	62,448,811	70,177,757	76,589,666	77,122,710	83,330,613	103,140,401	£13,240

Aff Hsg	25%
% SR	50%
% SO	50%
S106 (private)	£1,500 per unit
S106 (affordable)	£1,500 per unit
CSH (% uplift on Private	0%
CSH (% uplift on AH)	0%
Grant	No
Developer's profi	17%

RLVs less existing use value	£15,620,000 per hectare	Office
	£6,323,887 per acre	

Density - units/ha ->	100 uph	150 uph	200 uph	250 uph	300 uph	350 uph	450 uph	625 uph			Value ranges	
Build costs->	£1554 per sqm	£1554 per sqm	£2087 per sqm	£2227 per sqm	£2584 per sqm	£2871 per sqm	£3261 per sqm	£3409 per sqm		Current	Inflated	Inflated
Sales value	•	•	•	•	•	•		•	Sales value		(10% real growth)	(25% real growth)
£per sq m									£per sq m			
£3,444	8	8	8	8	8	8	8	8	£3,444	<u> </u>		
£4,198	8	8	8	8	8	8	8	8	£4,198		A	
£4,951	8	8	8	8	8	8	8	8	£4,951			A
£5,705	8	8	8	8	8	8	8	8	£5,705			
£6,458	8	8	8	8	8	8	8	8	£6,458			
£7,212	8	8	8	8	8	8	8	8	£7,212			
£7,965	8	8	0	8	8	8	8	8	£7,965			
£8,719	8	8	0	8	8	0	8	8	£8,719			
£9,472	8	8	0	8	8	0	8	0	£9,472			
£10,226	8	8	0	8	0	0	8	0	£10,226			
£10,979	©	<u> </u>	0	8	0	9	0	<u>©</u>	£10,979		V	
£11,733	8	8	()	8	0	0	0	<u>©</u>	£11,733			
£12,486	9	8	8	8	8	0	0	<u>©</u>	£12,486			
£13,240		<u>()</u>	<u> </u>	<u> </u>	<u> </u>	<u> </u>	(3)	<u>©</u>	£13,240			▼

RLVs less existing use value	£11,620,000 per hectare	Industrial/Storage/Distribution
	£4,704,453 per acre	

Density -												
units/ha ->	100 uph	150 uph	200 uph	250 uph	300 uph	350 uph	450 uph	625 uph			Value ranges	
Build costs ->	£1554 per sqm	£1554 per sqm	£2087 per sqm	£2227 per sqm	£2584 per sqm	£2871 per sqm	£3261 per sqm	£3409 per sqm		Current	Inflated	Inflated
Sales value									Sales value		(10% real growth)	(25% real growth)
per sq m									per sq m			
£3,444	8	8	8	8	8	8	8	8	£3,444	A		
£4,198	8	8	8	8	8	8	8	8	£4,198		A	
£4,951	8	8	8	8	8	8	8	8	£4,951			A
£5,705	8	8	8	8	8	8	8	8	£5,705			
£6,458	8	<u> </u>	(b)	8	8	8	8	8	£6,458			T T
£7,212	8	8	©	8	©	8	8	8	£7,212			
£7,965	8	8	©	8	<u> </u>	8	8	8	£7,965			
£8,719	8	8	©	8	©	8	8	8	£8,719			
£9,472	8	8	©	3	0	8	8	8	£9,472			
£10,226	8	8	©	8	0	8	8	8	£10,226	V		
£10,979	(5)	<u> </u>	(9)	(3)	(2)	8	<u> </u>	(3)	£10,979		▼	
£11,733	8	8	9	8	9	9	0	8	£11,733			4
£12,486	8	8	(5)	8	(9)	©	8	8	£12,486			
£13,240	(5)	8	8	8	8	8	8	<u>@</u>	£13,240			l V

RLVs less exis	sting use value			£6,000,000 £2,429,150	per hectare per acre		Car Parking sit	tes etc
Density -	100 uph	150 uph	200 uph	250 unh	300 uph	350 unh	450 uph	60

RLVs less exist	ting use value			£6,000,000 £2,429,150	per hectare per acre		Car Parking si	tes etc				
Density - units/ha ->	100 uph	150 uph	200 uph	250 uph	300 uph	350 uph	450 uph	625 uph			Value ranges	
Build costs ->		£1554 per sqm					£3261 per sqm			Current	Inflated	Inflated
Sales value £per sq m									Sales value £per sq m		(10% real growth)	(25% real growth)
£3,444	8	8	8	8	8	8	8	8	£3,444	A		
£4,198	8	8	8	8	8	8	8	8	£4,198		A	
£4,951	(5)	<u>(3)</u>	8	8	8	8	8	8	£4,951			A
£5,705	8	<u> </u>	<u> </u>	8	8	8	8	8	£5,705			
£6,458	8	<u> </u>	0	8	8	8	8	8	£6,458			7
£7,212	9	(3)	9	9	9	8	8	8	£7,212			
£7,965	9	()	9	8	(9)	9	8	8	£7,965			
£8,719	9	(9)	(9)	8	(9)	(9)	(9)	(9)	£8,719			
£9,472	(9)	(3)	8	8	(9)	(9)	(9)	(8)	£9,472			
£10,226	(9)	<u>(8)</u>	8	<u> </u>	8	8	8	<u>©</u>	£10,226			
£10,979	8	8	<u>©</u>	<u>©</u>	9	<u> </u>	(9)	<u>©</u>	£10,979	•	V	
£11,733	8	<u>(3)</u>	8	8	8	8	8	8	£11,733		•	
£12,486	8	<u>(3)</u>	8	8	8	8	8	8	£12,486			
£13,240	8	<u> </u>	(6)	8	8	8	8	(9)	£13,240			V

RLVs less existing use value	£4,000,000 per hectare	Community sites/backlands
	£1,619,433 per acre	

Jensity -												
units/ha ->	100 uph	150 uph	200 uph	250 uph	300 uph	350 uph	450 uph	625 uph			Value ranges	
Build costs ->	£1554 per sqm	£1554 per sqm	£2087 per sqm	£2227 per sqm	£2584 per sqm	£2871 per sqm	£3261 per sqm	£3409 per sqm		Current	Inflated	Inflated
Sales value									Sales value		(10% real growth)	(25% real grow
er sq m									per sq m			
£3,444	8	8	8	8	8	8	8	8	£3,444	A		
£4,198	8	0	8	8	8	8	Œ	8	£4,198		A	
£4,951	(9)	<u>©</u>	8	8	8	8	®	8	£4,951			A
£5,705	(5)	8	8	<u>(8)</u>	8	8	8	8	£5,705			
£6,458	(5)	8	8	<u>©</u>	8	8	8	8	£6,458			
£7,212	<u> </u>	8	8	8	8	8	8	8	£7,212			
£7,965	<u> </u>	8	8	8	8	©	8	8	£7,965			
£8,719	(5)	8	8	8	<u>©</u>	3	8	(3)	£8,719			
£9,472	(5)	8	<u>©</u>	8	<u> </u>	3	8	(3)	£9,472			
£10,226	(5)	8	©	<u> </u>	©	9	8	8	£10,226	V		
£10,979	8	8	©	<u> </u>	©	<u> </u>	8	8	£10,979		V	
£11,733	<u> </u>	<u>©</u>	0	<u> </u>	0	0	0	<u> </u>	£11,733			1
£12,486	(5)	8	8	<u>©</u>	8	<u>©</u>	9	(3)	£12,486			
£13,240	(2)	<u>@</u>	<u> </u>	<u>©</u>	<u>©</u>	<u>©</u>	(5)		£13,240			l V

Density - units/ha ->	100 uph £1554 per sqm	150 uph	200 uph	250 uph	300 uph	050			
units/ha ->			200 uph	250 uph	300 uph				
	£1554 per sqm				000 apri	350 uph	450 uph	625 uph	
	£1554 per sqm								
Build costs ->		£1554 per sqm	£2087 per sqm	£2227 per sqm	£2584 per sqm	£2871 per sqm	£3261 per sqm	£3409 per sqm	
Sales value									Sales value
per sm									per sm
£3,444	1,407,475	1,854,166	- 7,748,032	- 17,403,825	- 28,936,053	- 45,880,070	- 73,111,191	- 112,906,964	£3,444
£4,198	4,024,410	5,749,794	- 2,461,607	- 10,834,741	- 21,053,152	- 36,744,291	- 61,553,276	- 96,892,937	£4,198
£4,951	6,726,582	9,761,545	2,850,460	- 4,094,485	- 12,999,078	- 27,410,133	- 49,794,583	- 80,600,723	£4,951
£5,705	9,502,739	13,870,362	8,225,266	2,677,888	- 4,783,665	- 17,877,600	- 37,835,113	- 64,030,322	£5,705
£6,458	12,098,224	17,727,890	13,296,711	9,033,059	2,942,072	- 8,741,819	- 26,277,198	- 48,016,294	£6,458
£7,212	14,778,247	21,711,062	18,450,119	15,496,283	10,750,636	449,517	- 14,518,506	- 31,724,080	£7,212
£7,965	17,542,809	25,819,879	23,730,838	22,064,880	18,637,814	9,706,372	- 2,702,055	- 15,215,420	£7,965
£8,719	20,138,293	29,663,874	28,721,080	28,296,297	26,159,521	18,476,658	8,583,216	367,340	£8,719
£9,472	22,733,778	33,502,175	33,698,758	34,490,657	33,637,221	27,217,624	19,781,043	15,772,955	£9,472
£10,226	25,329,262	37,340,476	38,676,434	40,666,582	41,114,921	35,879,649	30,871,280	31,072,573	£10,226
£10,979	28,093,824	41,428,815	43,913,519	47,164,360	48,850,839	44,917,851	42,298,946	46,755,733	£10,979
£11,733	30,689,308	45,267,117	48,869,918	53,331,711	56,261,949	53,511,925	53,268,442	61,854,245	£11,733
£12,486	33,284,793	49,105,417	53,817,150	59,464,551	63,673,058	62,092,215	64,237,939	76,848,460	£12,486
£13,240	35,880,278	52,943,719	58,764,383	65,597,392	71,084,168	70,672,506	75,121,615	91,842,675	£13,240
Private floor area	5,730	8,595	11,460	14,325	17,190	20,055	25,785	35,813	

Aff Hsg	25%
% SR	60%
% SO	40%
S106 (private)	£1,500 per unit
S106 (affordable)	£1,500 per unit
CSH (uplift p.u. on PD)	Level 4
CSH (p.u. uplift on AH)	Level 4
Grant	No
Developer's profit	20%
CIL (per sqm)*	£250

RLVs less existing use value

Incl premium to landowner

£15,620,000 per hectare £6,323,887 per acre £18,744,000 per hectare Office

Density -															
units/ha ->	100 uph	150 uph	200 uph	250 uph	300 uph	350 uph	450 uph	625 uph				Value r	anges		
Build costs ->	£1554 per sqm	£1554 per sqm	£2087 per sqm	£2227 per sqm	£2584 per sqm	£2871 per sqm	£3261 per sqm	£3409 per sqm		Curre	nt	Infla	ited	Infla	
Sales value									Sales value			(10% rea	l growth)	(25% rea	I growth
per sq m									per sq m						
£3,444	- 17,336,525	- 16,889,834	- 26,492,032	- 36,147,825	- 47,680,053	- 64,624,070	- 91,855,191	- 131,650,964	£3,444						
£4,198	- 14,719,590	- 12,994,206	- 21,205,607	- 29,578,741	- 39,797,152	- 55,488,291	- 80,297,276	- 115,636,937	£4,198				_		
£4,951	- 12,017,418	- 8,982,455	- 15,893,540	- 22,838,485	- 31,743,078	- 46,154,133	- 68,538,583	- 99,344,723	£4,951						<u> </u>
£5,705	- 9,241,261	- 4,873,638	- 10,518,734	- 16,066,112	- 23,527,665	- 36,621,600	- 56,579,113	- 82,774,322	£5,705						
£6,458	- 6,645,776	- 1,016,110	- 5,447,289	- 9,710,941	- 15,801,928	- 27,485,819	- 45,021,198	- 66,760,294	£6,458					4	7
£7,212	- 3,965,753	2,967,062	- 293,881	- 3,247,717	- 7,993,364	- 18,294,483	- 33,262,506	- 50,468,080	£7,212						
£7,965	- 1,201,191	7,075,879	4,986,838	3,320,880	- 106,186	- 9,037,628	- 21,446,055	- 33,959,420	£7,965						
£8,719	1,394,293	10,919,874	9,977,080	9,552,297	7,415,521	- 267,342	- 10,160,784	- 18,376,660	£8,719						
£9,472	3,989,778	14,758,175	14,954,758	15,746,657	14,893,221	8,473,624	1,037,043	- 2,971,045	£9,472						
£10,226	6,585,262	18,596,476	19,932,434	21,922,582	22,370,921	17,135,649	12,127,280	12,328,573	£10,226	V			7		
£10,979	9,349,824	22,684,815	25,169,519	28,420,360	30,106,839	26,173,851	23,554,946	28,011,733	£10,979				V		
£11,733	11,945,308	26,523,117	30,125,918	34,587,711	37,517,949	34,767,925	34,524,442	43,110,245	£11,733					7	5
£12,486	14,540,793	30,361,417	35,073,150	40,720,551	44,929,058	43,348,215	45,493,939	58,104,460	£12,486						
£13,240	17,136,278	34.199.719	40,020,383	46,853,392	52,340,168	51,928,506	56,377,615	73.098.675	£13,240					1	

RLVs less existing use value


£11,620,000 per hectare £4,704,453 per acre £13.944.000 per hectare

r hectare Industrial/Storage/Distribution r acre

Incl premium to landowner	£13,944,000 per hectare

Incl premium to landowner

Density -									
units/ha ->	100 uph	150 uph	200 uph	250 uph	300 uph	350 uph	450 uph	625 uph	
Build costs ->	£1554 per sqm	£1554 per sqm	£2087 per sqm	£2227 per sqm	£2584 per sqm	£2871 per sqm	£3261 per sqm	£3409 per sqm	
Sales value	•								Sales value
per sq m									per sq m
£3,444	- 12,536,525	- 12,089,834	- 21,692,032	- 31,347,825	- 42,880,053	- 59,824,070	- 87,055,191	- 126,850,964	£3,444
£4,198	- 9,919,590	- 8,194,206	- 16,405,607	- 24,778,741	- 34,997,152	- 50,688,291	- 75,497,276	- 110,836,937	£4,198
£4,951	- 7,217,418	- 4,182,455	- 11,093,540	- 18,038,485	- 26,943,078	- 41,354,133	- 63,738,583	- 94,544,723	£4,951
£5,705	- 4,441,261	- 73,638	- 5,718,734	- 11,266,112	- 18,727,665	- 31,821,600	- 51,779,113	- 77,974,322	£5,705
£6,458	- 1,845,776	3,783,890	- 647,289	- 4,910,941	- 11,001,928	- 22,685,819	- 40,221,198	- 61,960,294	£6,458
£7,212	834,247	7,767,062	4,506,119	1,552,283	- 3,193,364	- 13,494,483	- 28,462,506	- 45,668,080	£7,212
£7,965	3,598,809	11,875,879	9,786,838	8,120,880	4,693,814		- 16,646,055	- 29,159,420	£7,965
£8,719	6,194,293	15,719,874	14,777,080	14,352,297	12,215,521	4,532,658	- 5,360,784	- 13,576,660	£8,719
£9,472	8,789,778	19,558,175	19,754,758	20,546,657	19,693,221	13,273,624	5,837,043	1,828,955	£9,472
£10,226	11,385,262	23,396,476	24,732,434	26,722,582	27,170,921	21,935,649	16,927,280	17,128,573	£10,226
£10,979	14,149,824	27,484,815	29,969,519	33,220,360	34,906,839	30,973,851	28,354,946	32,811,733	£10,979
£11,733	16,745,308	31,323,117	34,925,918	39,387,711	42,317,949	39,567,925	39,324,442	47,910,245	£11,733
£12,486	19,340,793	35,161,417	39,873,150	45,520,551	49,729,058	48,148,215	50,293,939	62,904,460	£12,486
£13,240	21,936,278	38,999,719	44,820,383	51,653,392	57,140,168	56,728,506	61,177,615	77,898,675	£13,240



RLVs less existing use value

£6,000,000 per hectare £2,429,150 per acre £7,200,000 per hectare Car Parking sites etc

Density - units/ha ->	100 uph	150 uph	200 uph	250 uph	300 uph	350 uph	450 uph	625 uph			Value ranges	
Build costs ->	£1554 per sqm	£1554 per sqm	£2087 per sqm	£2227 per sqm	£2584 per sqm	£2871 per sqm	£3261 per sqm	£3409 per sqm		Current	Inflated	Inflated
Sales value							•		Sales value		(10% real growth)	(25% real growth)
per sq m									per sq m			
£3,444	- 5,792,525	- 5,345,834	- 14,948,032	- 24,603,825	- 36,136,053	- 53,080,070	- 80,311,191	- 120,106,964	£3,444	A		
£4,198	- 3,175,590	- 1,450,206	- 9,661,607	- 18,034,741	- 28,253,152	- 43,944,291	- 68,753,276	- 104,092,937	£4,198			
£4,951	- 473,418	2,561,545	- 4,349,540	- 11,294,485	- 20,199,078	- 34,610,133	- 56,994,583	- 87,800,723	£4,951			_
£5,705	2,302,739	6,670,362	1,025,266	- 4,522,112	- 11,983,665	- 25,077,600	- 45,035,113	- 71,230,322	£5,705			
£6,458	4,898,224	10,527,890	6,096,711	1,833,059	- 4,257,928	- 15,941,819	- 33,477,198	- 55,216,294	£6,458			1
£7,212	7,578,247	14,511,062	11,250,119	8,296,283	3,550,636	- 6,750,483	- 21,718,506	- 38,924,080	£7,212			
£7,965	10,342,809	18,619,879	16,530,838	14,864,880	11,437,814	2,506,372	- 9,902,055	- 22,415,420	£7,965			
£8,719	12,938,293	22,463,874	21,521,080	21,096,297	18,959,521	11,276,658	1,383,216	- 6,832,660	£8,719			
£9,472	15,533,778	26,302,175	26,498,758	27,290,657	26,437,221	20,017,624	12,581,043	8,572,955	£9,472			
£10,226	18,129,262	30,140,476	31,476,434	33,466,582	33,914,921	28,679,649	23,671,280	23,872,573	£10,226			
£10,979	20,893,824	34,228,815	36,713,519	39,964,360	41,650,839	37,717,851	35,098,946	39,555,733	£10,979		V	
£11,733	23,489,308	38,067,117	41,669,918	46,131,711	49,061,949	46,311,925	46,068,442	54,654,245	£11,733			-
£12,486	26,084,793	41,905,417	46,617,150	52,264,551	56,473,058	54,892,215	57,037,939	69,648,460	£12,486			
£13,240	28,680,278	45,743,719	51,564,383	58,397,392	63,884,168	63,472,506	67,921,615	84,642,675	£13,240			V

RLVs less existing use value

£4,000,000 per hectare £1,619,433 per acre Incl premium to landowner £4,800,000 per hectare

Density -												
units/ha ->	100 uph	150 uph	200 uph	250 uph	300 uph	350 uph	450 uph	625 uph			Value ranges	
Build costs ->	£1554 per sqm	£1554 per sqm	£2087 per sqm	£2227 per sqm	£2584 per sqm	£2871 per sqm	£3261 per sqm	£3409 per sqm		Current	Inflated	Inflated
Sales value									Sales value		(10% real growth)	(25% real growth)
£per sq m									£per sq m			
£3,444	- 3,392,525	- 2,945,834	- 12,548,032	- 22,203,825	- 33,736,053	- 50,680,070	- 77,911,191	- 117,706,964	£3,444	A		
£4,198	- 775,590	949,794	- 7,261,607	- 15,634,741	- 25,853,152	- 41,544,291	- 66,353,276	- 101,692,937	£4,198			
£4,951	1,926,582	4,961,545	- 1,949,540	- 8,894,485	- 17,799,078	- 32,210,133	- 54,594,583	- 85,400,723	£4,951			A
£5,705	4,702,739	9,070,362	3,425,266	- 2,122,112	- 9,583,665	- 22,677,600	- 42,635,113	- 68,830,322	£5,705			
£6,458	7,298,224	12,927,890	8,496,711	4,233,059	- 1,857,928	- 13,541,819	- 31,077,198	- 52,816,294				1
£7,212	9,978,247	16,911,062	13,650,119	10,696,283	5,950,636	- 4,350,483	- 19,318,506	- 36,524,080	£7,212			
£7,965	12,742,809	21,019,879	18,930,838	17,264,880	13,837,814	4,906,372	- 7,502,055	- 20,015,420				
£8,719	15,338,293	24,863,874	23,921,080	23,496,297	21,359,521	13,676,658	3,783,216	- 4,432,660	£8,719			
£9,472	17,933,778	28,702,175	28,898,758	29,690,657	28,837,221	22,417,624	14,981,043	10,972,955				
£10,226	20,529,262	32,540,476	33,876,434	35,866,582	36,314,921	31,079,649	26,071,280	26,272,573	£10,226	∨		
£10,979	23,293,824	36,628,815	39,113,519	42,364,360	44,050,839	40,117,851	37,498,946	41,955,733	£10,979			
£11,733	25,889,308	40,467,117	44,069,918	48,531,711	51,461,949	48,711,925	48,468,442	57,054,245	£11,733			
£12,486	28,484,793	44,305,417	49,017,150	54,664,551	58,873,058	57,292,215	59,437,939	72,048,460				
£13,240	31,080,278	48,143,719	53,964,383	60,797,392	66,284,168	65,872,506	70,321,615	87,042,675	£13,240			· •

ODEL									
Density -									1
units/ha ->	100 uph	150 uph	200 uph	250 uph	300 uph	350 uph	450 uph	625 uph	
Build costs ->	£1554 per sqm	£1554 per sqm	£2087 per sqm	£2227 per sqm	£2584 per sqm	£2871 per sqm	£3261 per sqm	£3409 per sqm	
Sales value									Sales value
psm									psm
£3,444	1,407,475	1,854,166	- 7,748,032	- 17,403,825	- 28,936,053	- 45,880,070	- 73,111,191	- 112,906,964	£3,444
£4,198	4,024,410	5,749,794	- 2,461,607	- 10,834,741	- 21,053,152	- 36,744,291	- 61,553,276	- 96,892,937	£4,198
£4,951	6,726,582	9,761,545	2,850,460	- 4,094,485	- 12,999,078	- 27,410,133	- 49,794,583	- 80,600,723	£4,951
£5,705	9,502,739	13,870,362	8,225,266	2,677,888	- 4,783,665	- 17,877,600	- 37,835,113	- 64,030,322	£5,705
£6,458	12,098,224	17,727,890	13,296,711	9,033,059	2,942,072	- 8,741,819	- 26,277,198	- 48,016,294	£6,458
£7,212	14,778,247	21,711,062	18,450,119	15,496,283	10,750,636	449,517	- 14,518,506	- 31,724,080	£7,212
£7,965	17,542,809	25,819,879	23,730,838	22,064,880	18,637,814	9,706,372	- 2,702,055	- 15,215,420	£7,965
£8,719	20,138,293	29,663,874	28,721,080	28,296,297	26,159,521	18,476,658	8,583,216	367,340	£8,719
£9,472	22,733,778	33,502,175	33,698,758	34,490,657	33,637,221	27,217,624	19,781,043	15,772,955	£9,472
£10,226	25,329,262	37,340,476	38,676,434	40,666,582	41,114,921	35,879,649	30,871,280	31,072,573	£10,226
£10,979	28,093,824	41,428,815	43,913,519	47,164,360	48,850,839	44,917,851	42,298,946	46,755,733	£10,979
£11,733	30,689,308	45,267,117	48,869,918	53,331,711	56,261,949	53,511,925	53,268,442	61,854,245	£11,733
£12,486	33,284,793	49,105,417	53,817,150	59,464,551	63,673,058	62,092,215	64,237,939	76,848,460	£12,486
£13,240	35,880,278	52,943,719	58,764,383	65,597,392	71,084,168	70,672,506	75,121,615	91,842,675	£13,240

Aff Hsg	25%
% SR	60%
% SO	40%
S106 (private)	£1,500 per unit
S106 (affordable)	£1,500 per unit
CSH (% uplift on Private	0%
CSH (% uplift on AH)	0%
Grant	No
Developer's profi	20%

RLVs less existing use value	£15,620,000 per hectare	Office
	CC 222 007 max anno	

Density - units/ha ->	100 uph	150 uph	200 uph	250 uph	300 uph	350 uph	450 uph	625 uph			Value ranges	
Build costs->	£1554 per sqm									Current	Inflated	Inflated
Sales value	E 1004 per aqui	21004 per oqui	EE007 per oqui	EEEE por oqui	EEOO4 per oqui	ELOT I per aqui	LOLO I poi oqui		Sales value	Guiteik	(10% real growth)	(25% real growth)
£per sq m									£per sq m			
£3,444	8	8	8	8	8	8	8	8	£3,444	A		
£4,198	8	8	8	8	8	8	8	8	£4,198		A	
£4,951	8	8	8	8	8	8	8	8	£4,951			A
£5,705	8	8	8	8	8	8	8	⊗	£5,705			
£6,458	8	8	8	8	8	8	8	⊗	£6,458			
£7,212	8	(0)	8	8	8	8	8	⊗	£7,212			
£7,965	8	8	0	0	8	8	8	⊗	£7,965			
£8,719	0	8	(9)	8	8	8	8	®	£8,719			
£9,472	0	8	(3)	8	8	8	8	<u>®</u>	£9,472			
£10,226	0	0	0	8	0	9	8	0	£10,226	V		
£10,979	9	0	©	(3)	©	9	(3)	0	£10,979		V	
£11,733	9	0	<u> </u>	0	0	0	0	9	£11,733			
£12,486	9	0	<u>©</u>	0	0	0	0	<u>©</u>	£12,486			
£13,240	8	(3)	8		0	0	<u>©</u>	0	£13,240			V

RLVs less existing use value	£11,620,000 per hectare	Industrial/Storage/Distribution
	£4,704,453 per acre	

Density -		1				1						
units/ha ->	100 uph	150 uph	200 uph	250 uph	300 uph	350 uph	450 uph	625 uph			Value ranges	
Build costs ->	£1554 per sqm	£1554 per sqm	£2087 per sqm	£2227 per sqm	£2584 per sqm	£2871 per sqm	£3261 per sqm	£3409 per sqm		Current	Inflated	Inflated
Sales value per sq m									Sales value per sq m		(10% real growth)	(25% real grow
£3,444	8	8	8	8	8	8	8	⊗	£3,444	A		
£4,198	8	8	8	8	8	8	8	<u>®</u>	£4,198		A	
£4,951	8	8	8	8	8	8	8	8	£4,951			A
£5,705	8	8	8	8	8	8	8	8	£5,705			
£6,458	8	0	8	8	8	8	8	8	£6,458			T
£7,212	©	0	(0)	8	8	8	8	⊗	£7,212			
£7,965	©	0	0	8	0	8	8	⊗	£7,965			
£8,719	©	0	8	8	0	0	8	⊗	£8,719			
£9,472	©	0	8	8	0	0	8	0	£9,472			
£10,226	(3)	0	0	<u> </u>	0	9	8	0	£10,226	V		
£10,979	0	0	(9)	(9)	(9)	(9)	(9)	(0)	£10,979		V	
£11,733	0	0	(9)	(9)	0	(9)	0	(0)	£11,733			
£12,486	©	0	(0)	(3)	0	0	(6)	0	£12,486			
C42 240	(A)	8	<u>(A)</u>	(2)	<u>(2)</u>	<u>@</u>	<u>(A)</u>		C42 240			V

RLVs less existing use value	£6,000,000 per hectare	Car Parking sites etc
	£2,429,150 per acre	

Density - units/ha ->	100 uph	150 uph	200 uph	250 uph	300 uph	350 uph	450 uph	625 uph			Value ranges	
Build costs ->	£1554 per sqm	£1554 per sqm	£2087 per sqm	£2227 per sqm	£2584 per sqm	£2871 per sqm	£3261 per sqm	£3409 per sqm		Current	Inflated	Inflated
Sales value									Sales value		(10% real growth)	(25% real growth)
Eper sq m				_			_		£per sq m			
£3,444	8	8	8	8	8	8	8	8	£3,444			
£4,198	8	8	8	8	8	8	8	8	£4,198			
£4,951	8	8	8	8	8	8	8	8	£4,951			A
£5,705	©	<u>©</u>	(9)	8	8	8	8	8	£5,705			I 🔼
£6,458	©	8	0	0	8	8	8	<u>®</u>	£6,458			T
£7,212	©	8	0	0	0	8	8	<u>®</u>	£7,212			
£7,965	©	8	0	0	0	0	8	<u>®</u>	£7,965			
£8,719	©	(3)	(9)	0	0	0	(3)	<u>®</u>	£8,719			
£9,472	©	8	0	0	9	0	8	8	£9,472			
£10,226	<u>©</u>	8	(5)	8	<u>©</u>	8	8	8	£10,226			
£10,979	<u> </u>	0	0	0	0	0	(8)	G	£10,979		V	
£11,733	©	8	0	0	0	0	8	<u>G</u>	£11,733			
£12,486	©	8	0	0	0	0	8	<u>C</u>	£12,486			
£13.240	(8)	(3)	(9)	(9)	(3)	(9)	(3)	(6)	£13.240			V

RLVs less existing use value	£4,000,000 per hectare	Community sites/backlands
	£1,619,433 per acre	

Jensity -												
ınits/ha ->	100 uph	150 uph	200 uph	250 uph	300 uph	350 uph	450 uph	625 uph			Value ranges	
uild costs ->	£1554 per sqm	£1554 per sqm	£2087 per sqm	£2227 per sqm	£2584 per sqm	£2871 per sqm	£3261 per sqm	£3409 per sqm		Current	Inflated	Inflated
ales value									Sales value		(10% real growth)	(25% real growt
er sq m									per sq m			
£3,444	8	8	8	8	8	8	8	8	£3,444	À		
£4,198	8	0	8	8	8	8	8	<u>®</u>	£4,198		A	
£4,951	8	(3)	8	8	8	8	8	8	£4,951			
£5,705	8	(3)	(9)	8	8	8	8	8	£5,705			
£6,458	89	(8)	8	8	8	8	8	8	£6,458			
£7,212	8	8	89	8	8	8	8	8	£7,212			
£7,965	8	8	89	8	8	8	8	8	£7,965			
£8,719	8	8	8	8	8	8	8	8	£8,719			
£9,472	8	8	8	8	8	8	8	0	£9,472			
£10,226	8	8	0	0	0	0	8	0	£10,226			
£10,979	8	8	0	0	0	0	(9)	0	£10,979		V	
£11,733	<u> </u>	8	<u>©</u>	(3)	(9)	9	(2)	9	£11,733			
£12,486	8	8	8	8	8	8	0	<u>©</u>	£12,486			V
£13,240	(3)	<u>©</u>	<u>©</u>	<u>©</u>	<u>©</u>	<u> </u>	<u>©</u>	<u>©</u>	£13,240			V

MODEL	4								_
Density -									
ınits/ha ->	100 uph	150 uph	200 uph	250 uph	300 uph	350 uph	450 uph	625 uph	1
Build costs ->	£1554 per sqm	£1554 per sqm	£2087 per sqm	£2227 per sqm	£2584 per sqm	£2871 per sqm	£3261 per sqm	£3409 per sqm	
Sales value									Sales value
er sm									per sm
£3,444	1,572,953		- 7,363,231	- 16,912,927	- 28,321,658		- 72,109,746	- 111,470,088	£3,44
£4,198	4,189,887	5,999,211	- 2,082,224	- 10,343,842	- 20,438,757	- 36,000,886	- 60,551,831	- 95,456,060	£4,19
£4,951	6,892,058	10,007,300	3,224,419	- 3,609,650	- 12,384,684	- 26,666,729	- 48,793,139	- 79,163,846	£4,95
£5,705	9,665,910	14,116,118	8,593,793	3,155,092	- 4,177,835	- 17,134,195	- 36,833,669	- 62,593,446	£5,70
£6,458	12,261,394	17,973,645	13,663,278	9,503,405	3,539,328	- 7,998,415	- 25,275,753	- 46,579,418	£6,45
£7,212	14,941,418	21,956,818	18,813,210	15,966,629	11,339,308	1,172,394	- 13,517,061	- 30,287,204	£7,2
£7,965	17,705,979	26,065,635	24,093,929	22,528,360	19,226,486	10,429,249	- 1,714,287	- 13,797,693	£7,96
£8,719	20,301,464	29,906,517	29,078,728	28,759,776	26,739,599	19,189,255	9,557,293	1,765,897	£8,71
£9,472	22,896,948	33,744,819	34,056,405	34,947,263	34,217,299	27,919,929	20,741,412	17,152,319	£9,47
£10,226	25,492,433	37,583,120	39,034,083	41,123,187	41,689,351	36,581,953	31,831,649	32,432,723	£10,22
£10,979	28,256,995	41,671,458	44,271,167	47,620,966	49,422,314	45,620,156	43,245,591	48,115,883	£10,97
£11,733	30,852,479	45,509,760	49,222,117	53,781,434	56,833,423	54,203,925	54,215,088	63,195,159	£11,73
£12,486	33,447,964	49,348,060	54,169,349	59,914,275	64,244,533	62,784,215	65,184,585	78,189,374	£12,48
£13,240	36,043,448	53,186,362	59,116,582	66,047,116	71,647,279	71,364,506	76,054,522	93,183,590	£13,24
Private floor area	5,730	8,595	11,460	14,325	17,190	20.055	25.785	35,813	

Aff Hsg	25%
% SR	50%
% SO	50%
S106 (private)	£1,500 per unit
S106 (affordable)	£1,500 per unit
CSH (uplift p.u. on PD)	Level 4
CSH (p.u. uplift on AH)	Level 4
Grant	No
Developer's profit	20%
CIL (per sqm)*	£250


RLVs less existing use value

E15,620,000 per hectare
E6,323,887 per acre
E17,474,000 per hectare

			inci premium to	landowner	210,744,000	per nectare							
Density - units/ha ->	Г	100 uph	150 uph	200 uph	250 uph	300 uph	350 uph	450 uph	625 uph			Value ranges	
Build costs ->	£						£2871 per sam				Current	Inflated	Inflated
Sales value										Sales value		(10% real growth)	(25% real growth)
per sq m										per sq m			
£3,444	-	17,171,047	- 16,640,416	- 26,107,231	- 35,656,927	- 47,065,658	- 63,880,666	- 90,853,746	- 130,214,088		I 🔺		
£4,198	-	14,554,113	- 12,744,789	- 20,826,224	- 29,087,842	- 39,182,757	- 54,744,886	- 79,295,831	- 114,200,060	£4,198			
£4,951	-	11,851,942	- 8,736,700	- 15,519,581	- 22,353,650	- 31,128,684	- 45,410,729	- 67,537,139	- 97,907,846	£4,951			A
£5,705	-	9,078,090	- 4,627,882	- 10,150,207	- 15,588,908	- 22,921,835	- 35,878,195	- 55,577,669	- 81,337,446	£5,705			
£6,458	-	6,482,606	- 770,355	- 5,080,722	- 9,240,595	- 15,204,672	- 26,742,415	- 44,019,753	- 65,323,418	£6,458			
£7,212	-	3,802,582	3,212,818	69,210	- 2,777,371	- 7,404,692	- 17,571,606	- 32,261,061	- 49,031,204	£7,212			
£7,965	-	1,038,021	7,321,635	5,349,929	3,784,360	482,486	- 8,314,751	- 20,458,287	- 32,541,693	£7,965			
£8,719		1,557,464	11,162,517	10,334,728	10,015,776	7,995,599	445,255	- 9,186,707	- 16,978,103	£8,719			
£9,472		4,152,948	15,000,819	15,312,405	16,203,263	15,473,299	9,175,929	1,997,412	- 1,591,681	£9,472			
£10,226		6,748,433	18,839,120	20,290,083	22,379,187	22,945,351	17,837,953	13,087,649	13,688,723	£10,226	V		
£10,979	Т	9,512,995	22,927,458	25,527,167	28,876,966	30,678,314	26,876,156	24,501,591	29,371,883	£10,979		V	
£11,733		12,108,479	26,765,760	30,478,117	35,037,434	38,089,423	35,459,925	35,471,088	44,451,159	£11,733			
£12,486	Т	14,703,964	30,604,060	35,425,349	41,170,275	45,500,533	44,040,215	46,440,585	59,445,374	£12,486			
£13,240		17,299,448	34,442,362	40,372,582	47,303,116	52,903,279	52,620,506	57,310,522	74,439,590	£13,240			V

RLVs less existing use value £11,620,000 per hectare £4,704,453 per acre lncl premium to landowner £1,944,000 per hectare £4,944,000 per hectare

Density -									
units/ha ->	100 uph	150 uph	200 uph	250 uph	300 uph	350 uph	450 uph	625 uph	
Build costs ->	£1554 per sqm	£1554 per sqm	£2087 per sqm	£2227 per sqm	£2584 per sqm	£2871 per sqm	£3261 per sqm	£3409 per sqm	
Sales value	•	•	•			•			Sales value
per sq m									per sq m
£3,444	- 12,371,047	- 11,840,416	- 21,307,231	- 30,856,927	- 42,265,658	- 59,080,666	- 86,053,746	- 125,414,088	£3,444
£4,198	- 9,754,113	- 7,944,789	- 16,026,224	- 24,287,842	- 34,382,757	- 49,944,886	- 74,495,831	- 109,400,060	£4,198
£4,951	- 7,051,942	- 3,936,700	- 10,719,581	- 17,553,650	- 26,328,684	- 40,610,729	- 62,737,139	- 93,107,846	£4,951
£5,705	- 4,278,090	172,118	- 5,350,207	- 10,788,908	- 18,121,835	- 31,078,195	- 50,777,669	- 76,537,446	£5,705
£6,458	- 1,682,606	4,029,645	- 280,722	- 4,440,595	- 10,404,672	- 21,942,415	- 39,219,753	- 60,523,418	£6,458
£7,212	997,418	8,012,818	4,869,210	2,022,629	- 2,604,692	- 12,771,606	- 27,461,061	- 44,231,204	£7,212
£7,965	3,761,979	12,121,635	10,149,929	8,584,360	5,282,486	- 3,514,751	- 15,658,287	- 27,741,693	£7,965
£8,719	6,357,464	15,962,517	15,134,728	14,815,776	12,795,599	5,245,255	- 4,386,707	- 12,178,103	£8,719
£9,472	8,952,948	19,800,819	20,112,405	21,003,263	20,273,299	13,975,929	6,797,412	3,208,319	£9,472
£10,226	11,548,433	23,639,120	25,090,083	27,179,187	27,745,351	22,637,953	17,887,649	18,488,723	£10,226
£10,979	14,312,995	27,727,458	30,327,167	33,676,966	35,478,314	31,676,156	29,301,591	34,171,883	£10,979
£11,733	16,908,479	31,565,760	35,278,117	39,837,434	42,889,423	40,259,925	40,271,088	49,251,159	£11,733
£12,486	19,503,964	35,404,060	40,225,349	45,970,275	50,300,533	48,840,215	51,240,585	64,245,374	£12,486
£13.240	22 099 448	39 242 362	45 172 582	52 103 116	57 703 279	57 420 506	62 110 522	79 239 590	£13.240



RLVs less existing use value £5,000,000 per hectare £2,429,150 per acre lncl premium to landowner £2,720,000 per hectare

Density - units/ha ->	100 uph	150 uph	200 uph	250 uph	300 uph	350 uph	450 uph	625 uph			Value ranges	
Build costs ->	£1554 per sqm									Current	Inflated	Inflated
Sales value	,						•		Sales value		(10% real growth)	(25% real growth)
per sq m									per sq m			
£3,444	- 5,627,047	- 5,096,416	- 14,563,231	- 24,112,927	- 35,521,658	- 52,336,666	- 79,309,746	- 118,670,088	£3,444	A		
£4,198	- 3,010,113	- 1,200,789	- 9,282,224	- 17,543,842	- 27,638,757	- 43,200,886	- 67,751,831	- 102,656,060	£4,198			
£4,951	- 307,942	2,807,300	- 3,975,581	- 10,809,650	- 19,584,684	- 33,866,729	- 55,993,139	- 86,363,846	£4,951			A
£5,705	2,465,910	6,916,118	1,393,793	- 4,044,908	- 11,377,835	- 24,334,195	- 44,033,669	- 69,793,446	£5,705			
£6,458	5,061,394	10,773,645	6,463,278	2,303,405	- 3,660,672	- 15,198,415	- 32,475,753	- 53,779,418	£6,458			
£7,212	7,741,418	14,756,818	11,613,210	8,766,629	4,139,308	- 6,027,606	- 20,717,061	- 37,487,204	£7,212			
£7,965	10,505,979	18,865,635	16,893,929	15,328,360	12,026,486	3,229,249	- 8,914,287	- 20,997,693	£7,965			
£8,719	13,101,464	22,706,517	21,878,728	21,559,776	19,539,599	11,989,255	2,357,293	- 5,434,103	£8,719			
£9,472	15,696,948	26,544,819	26,856,405	27,747,263	27,017,299	20,719,929	13,541,412	9,952,319	£9,472			
£10,226	18,292,433	30,383,120	31,834,083	33,923,187	34,489,351	29,381,953	24,631,649	25,232,723	£10,226			
£10,979	21,056,995	34,471,458	37,071,167	40,420,966	42,222,314	38,420,156	36,045,591	40,915,883	£10,979			
£11,733	23,652,479	38,309,760	42,022,117	46,581,434	49,633,423	47,003,925	47,015,088	55,995,159	£11,733			7 5
£12,486	26,247,964	42,148,060	46,969,349	52,714,275	57,044,533	55,584,215	57,984,585	70,989,374	£12,486			
£13,240	28,843,448	45,986,362	51,916,582	58,847,116	64,447,279	64,164,506	68,854,522	85,983,590	£13,240			

Density - units/ha ->	400	450	000	250 uph	300 uph	350 uph	450 uph	625 uph				
	100 uph	150 uph	200 uph								Value ranges	
Build costs ->	£1554 per sqm	£1554 per sqm	£2087 per sqm	£2227 per sqm	£2584 per sqm	£2871 per sqm	£3261 per sqm	£3409 per sqm		Current	Inflated	Inflated
Sales value									Sales value		(10% real growth)	(25% real growth)
£per sq m									£per sq m			
£3,444	- 3,227,047	- 2,696,416	- 12,163,231	- 21,712,927	- 33,121,658	- 49,936,666	- 76,909,746	- 116,270,088		A		
£4,198	- 610,113	1,199,211	- 6,882,224	- 15,143,842	- 25,238,757	- 40,800,886	- 65,351,831	- 100,256,060	£4,198			
£4,951	2,092,058	5,207,300	- 1,575,581	- 8,409,650	- 17,184,684	- 31,466,729	- 53,593,139	- 83,963,846	£4,951			A
£5,705	4,865,910	9,316,118	3,793,793	- 1,644,908	- 8,977,835	- 21,934,195	- 41,633,669	- 67,393,446	£5,705			
£6,458	7,461,394	13,173,645	8,863,278	4,703,405	- 1,260,672	- 12,798,415	- 30,075,753	- 51,379,418	£6,458			
£7,212	10,141,418	17,156,818	14,013,210	11,166,629	6,539,308	- 3,627,606	- 18,317,061	- 35,087,204	£7,212			
£7,965	12,905,979	21,265,635	19,293,929	17,728,360	14,426,486	5,629,249	- 6,514,287	- 18,597,693	£7,965			
£8,719	15,501,464	25,106,517	24,278,728	23,959,776	21,939,599	14,389,255	4,757,293	- 3,034,103	£8,719			
£9,472	18,096,948	28,944,819	29,256,405	30,147,263	29,417,299	23,119,929	15,941,412	12,352,319	£9,472			
£10,226	20,692,433	32,783,120	34,234,083	36,323,187	36,889,351	31,781,953	27,031,649	27,632,723	£10,226	_		
£10,979	23,456,995	36,871,458	39,471,167	42,820,966	44,622,314	40,820,156	38,445,591	43,315,883	£10,979		V	
£11,733	26,052,479	40,709,760	44,422,117	48,981,434	52,033,423	49,403,925	49,415,088	58,395,159	£11,733			7.5
£12,486	28,647,964	44,548,060	49,369,349	55,114,275	59,444,533	57,984,215	60,384,585	73,389,374	£12,486			
£13,240	31,243,448	48,386,362	54,316,582	61,247,116	66,847,279	66,564,506	71,254,522	88,383,590	£13,240			V

	-								
Density -									1
units/ha ->	100 uph	150 uph	200 uph	250 uph	300 uph	350 uph	450 uph	625 uph	
Build costs ->	£1554 per sqm	£1554 per sqm	£2087 per sqm	£2227 per sqm	£2584 per sqm	£2871 per sqm	£3261 per sqm	£3409 per sqm	
Sales value									Sales value
psm									psm
£3,444	1,572,953	2,103,584	- 7,363,231	- 16,912,927	- 28,321,658	- 45,136,666	- 72,109,746	- 111,470,088	£3,444
£4,198	4,189,887	5,999,211	- 2,082,224	- 10,343,842	- 20,438,757	- 36,000,886	- 60,551,831	- 95,456,060	£4,198
£4,951	6,892,058	10,007,300	3,224,419	- 3,609,650	- 12,384,684	- 26,666,729	- 48,793,139	- 79,163,846	£4,951
£5,705	9,665,910		8,593,793	3,155,092	- 4,177,835	- 17,134,195	- 36,833,669	- 62,593,446	£5,705
£6,458	12,261,394	17,973,645	13,663,278	9,503,405	3,539,328	- 7,998,415	- 25,275,753	- 46,579,418	£6,458
£7,212	14,941,418	21,956,818	18,813,210	15,966,629	11,339,308	1,172,394	- 13,517,061	- 30,287,204	£7,212
£7,965	17,705,979	26,065,635	24,093,929	22,528,360	19,226,486	10,429,249	- 1,714,287	- 13,797,693	£7,965
£8,719	20,301,464	29,906,517	29,078,728	28,759,776	26,739,599	19,189,255	9,557,293	1,765,897	£8,719
£9,472	22,896,948	33,744,819	34,056,405	34,947,263	34,217,299	27,919,929	20,741,412	17,152,319	£9,472
£10,226	25,492,433	37,583,120	39,034,083	41,123,187	41,689,351	36,581,953	31,831,649	32,432,723	£10,226
£10,979	28,256,995	41,671,458	44,271,167	47,620,966	49,422,314	45,620,156	43,245,591	48,115,883	£10,979
£11,733	30,852,479	45,509,760	49,222,117	53,781,434	56,833,423	54,203,925	54,215,088	63,195,159	£11,733
£12,486	33,447,964	49,348,060	54,169,349	59,914,275	64,244,533	62,784,215	65,184,585	78,189,374	£12,486
£13,240	36,043,448	53,186,362	59,116,582	66,047,116	71,647,279	71,364,506	76,054,522	93,183,590	£13,240

Aff Hsg	25%
% SR	50%
% SO	50%
S106 (private)	£1,500 per unit
S106 (affordable)	£1,500 per unit
CSH (% uplift on Private	0%
CSH (% uplift on AH)	0%
Grant	No
Developer's profi	20%

RLVs less existing use value	£15,620,000 per hectare	Office
	£6,323,887 per acre	

Density - units/ha ->	100 uph	150 uph	200 uph	250 uph	300 uph	350 uph	450 uph	625 uph			Value ranges	
Build costs->	£1554 per sqm	£1554 per sqm	£2087 per sqm	£2227 per sqm	£2584 per sqm	£2871 per sqm	£3261 per sqm	£3409 per sqm		Current	Inflated	Inflated
Sales value £per sq m									Sales value £per sq m		(10% real growth)	(25% real growth)
£3,444	8	8	8	8	8	8	8	8	£3,444	A		
£4,198	8	8	8	8	8	8	8	8	£4,198		A	
£4,951	8	8	8	8	8	8	8	8	£4,951			<u> </u>
£5,705	8	8	8	8	8	8	8	8	£5,705			
£6,458	8	8	8	8	8	8	8	8	£6,458			_
£7,212	8	0	8	8	8	8	8	8	£7,212			
£7,965	8	8	8	8	9	8	8	8	£7,965			
£8,719	©	8	8	8	9	8	8	8	£8,719			
£9,472	©	8	(8)	8	(9)	8	(3)	8	£9,472			
£10,226	©	©	8	8	0	89	<u>©</u>	8	£10,226	V		
£10,979	©	<u>©</u>	8	8	0	0	<u>©</u>	8	£10,979		V	
£11,733	0	(6)	0	(6)	(9)	(9)	(9)	0)	£11,733			-
£12,486	(4)	(0)	0	8	(6)	(9)	(8)	0	£12,486			
£13,240	(9)	8	0	(8)	(9)	0	9	0	£13,240			V

RLVs less existing use value	£11,620,000 per hectare	Industrial/Storage/Distribution
	£4,704,453 per acre	

Density -													
units/ha ->	100 uph	150 uph	200 uph	250 uph	300 uph	350 uph	450 uph	625 uph			Value ranges		
Build costs ->	£1554 per sqm	£1554 per sqm	£2087 per sqm	£2227 per sqm	£2584 per sqm	£2871 per sqm	£3261 per sqm	£3409 per sqm		Current	Inflated	Inflated	
Sales value									Sales value		(10% real growth)	(25% real grow	vth)
per sq m									per sq m				
£3,444	8	8	8	8	8	8	8	8	£3,444	A			
£4,198	8	8	8	8	8	8	8	8	£4,198		A		
£4,951	8	8	8	8	8	8	8	8	£4,951				
£5,705	8	8	8	8	8	8	8	8	£5,705				
£6,458	8	8	8	8	8	8	8	8	£6,458				
£7,212	8	8	<u>©</u>	8	8	8	8	8	£7,212				
£7,965	8	8	<u>©</u>	8	<u> </u>	8	8	8	£7,965				
£8,719	8	8	<u>©</u>	8	©	©	8	8	£8,719				
£9,472	8	8	<u> </u>	3	0	©	<u> </u>	<u>©</u>	£9,472				
£10,226	8	8	<u> </u>	8	0	8	<u> </u>	<u> </u>	£10,226	V			
£10,979	8	8	<u> </u>	8	8	8	<u> </u>	<u> </u>	£10,979		V		
£11,733	9	8	(9)	9	0	9	(9)	(9)	£11,733				
£12,486	8	8	<u>©</u>	8	<u> </u>	8	8	<u>©</u>	£12,486				
£13,240	<u>@</u>	<u>@</u>	<u>©</u>	<u>@</u>	<u>©</u>	<u>@</u>	<u>©</u>	<u>©</u>	£13,240			V	

RLVs less exis	iting use value			£6,000,000 £2,429,150	per hectare per acre		Car Parking sit	tes etc
Density -	100 uph	150 uph	200 uph	250 unh	300 uph	350 unh	450 uph	625

RLVs less exist	ting use value			£6,000,000 £2,429,150	per hectare per acre		Car Parking sit	tes etc						
Density - units/ha ->	100 uph	150 uph	200 uph	250 uph	300 uph	350 uph	450 uph	625 uph			Value ranges			
Build costs -> Sales value	£1554 per sqm	£1554 per sqm	£2087 per sqm	£2227 per sqm	£2584 per sqm	£2871 per sqm	£3261 per sqm	£3409 per sqm	Sales value	Current	Inflated (10% real growth)	Inflated (25% real growth)		
£per sq m									£per sq m					
£3,444	8	8	8	8	8	8	8	8	£3,444					
£4,198	8	8	8	8	8	8	8	8	£4,198		A			
£4,951	8	8	8	8	8	8	8	8	£4,951			A		
£5,705	©	3	8	8	8	8	8	8	£5,705					
£6,458	8	3	8	8	8	8	8	8	£6,458					
£7,212	(S)	©	(9)	(3)	(3)	8	8	8	£7,212					
£7,965	8	3	8	8	8	8	8	8	£7,965					
£8,719	8	8	8	8	8	8	8	8	£8,719					
£9,472	(5)	6	8	(5)	8	8	8	8	£9,472					
£10,226	(9)	8	<u>©</u>	8	(9)	8	8	©	£10,226					
£10,979	©	8	<u> </u>	8	©	8	8	<u> </u>	£10,979		V			
£11,733	©	8	8	8	©	8	8	<u> </u>	£11,733		· ·			
£12,486	8	3	8	8	9	8	3	9	£12,486					
£13,240	8	3	8	3	©	8	3	8	£13,240			V		

RLVs less existing use value	£4,000,000 per hectare	Community sites/backlands
	£1,619,433 per acre	

Density - units/ha ->	100 uph	150 uph	200 uph	250 uph	300 uph	350 uph	450 uph	625 uph			Value ranges	
Build costs ->		£1554 per sqm								Current	Inflated	Inflated
Sales value									Sales value		(10% real growth)	(25% real growth)
per sq m									per sq m			
£3,444	8	8	8	8	8	8	8	8	£3,444	A		
£4,198	8	8	8	8	8	8	8	8	£4,198		A	
£4,951	9	8	8	8	8	8	8	8	£4,951			
£5,705	<u> </u>	8	<u>©</u>	8	8	8	8	8	£5,705			
£6,458	<u>©</u>	8	<u>©</u>	(3)	8	8	8	8	£6,458			
£7,212	©	8	<u> </u>	(3)	(2)	8	8	8	£7,212			
£7,965	8	8	8	(3)	(3)	8	8	8	£7,965			
£8,719	8	8	8	(3)	(3)	8	②	8	£8,719			
£9,472	8	8	8	(3)	(3)	8	③	0	£9,472			
£10,226	8	©	8	8	(3)	8	(3)	©	£10,226	V		
£10,979	<u>©</u>	3	(3)	8	(9)	(3)	©	(3)	£10,979		▼	
£11,733	9	8	9	0	0	0	0	9	£11,733			_
£12,486	<u> </u>	8	<u>©</u>	(2)	9	8	3	(3)	£12,486			
£13,240	<u>©</u>	8		(3)	9	8		(3)	£13,240			V


MODEL Density -	5	1	,		1	1	I	I	1
units/ha ->	100 uph	150 uph	200 uph	250 uph	300 uph	350 uph	450 uph	625 uph	
Build costs ->	£1554 per sqm	£1554 per sqm	£2087 per sqm	£2227 per sqm	£2584 per sqm	£2871 per sqm	£3261 per sqm	£3409 per sqm	i i
Sales value									Sales value
per sm									per sm
									•
£3,444	2,359,776		- 5,756,313	- 14,917,104	- 25,957,123	- 42,408,682	- 68,679,197	- 106,703,508	£3,444
£4,198	5,074,845	7,322,390	- 303,672	- 8,101,679	- 17,778,612	- 32,930,310	- 56,687,860	- 90,088,955	
£4,951	7,877,796	11,464,673	5,175,537	- 1,151,413	- 9,422,511	- 23,246,122	- 44,488,216	- 73,185,782	£4,951
£5,705	10,746,029	15,727,571	10,719,802	5,830,508	- 955,439	- 13,356,118	- 32,080,267	- 55,993,992	£5,705
£6,458	13,438,844	19,729,756	15,952,899	12,380,341	7,003,532	- 3,933,192	- 20,088,930	- 39,379,438	£6,458
£7,212	16,219,368	23,862,297	21,295,955	19,055,132	15,048,371	5,515,566		- 22,476,266	£7,212
£7,965	19,087,601	28,113,946	26,755,567	25,857,149	23,220,366	15,059,571	4,233,717	- 5,590,427	£7,965
£8,719	21,780,416	32,096,183	31,919,906	32,297,616	30,978,480	24,147,256	15,883,567	10,469,172	
£9,472	24,473,232	36,078,421	37,084,247	38,705,138	38,736,593	33,144,458	27,403,556	26,386,084	£9,472
£10,226	27,166,047	40,060,658	42,248,587	45,112,660	46,441,100	42,131,309	38,891,759	42,120,515	
£10,979	30,034,280	44,302,310	47,659,367	51,846,104	54,464,049	51,451,113	50,668,014	58,360,925	
£11,733	32,727,095	48,284,547	52,792,121	58,208,926	62,153,075	60,353,165	62,048,867	73,917,423	
£12,486	35,419,910	52,266,784	57,924,874	64,571,749	69,839,263	69,255,216	73,349,163	89,473,922	
£13,240	38,112,726	56,249,022	63,057,629	70,934,571	77,474,650	78,138,213	84,623,556	104,922,824	
Private floor area	5,730	8,595	11,460	14,325	17,190	20,055	25,785	35,813	
RLVs less exis	ting use value			£15,620,000			Office		
				£6,323,887					
		Incl premium to	o landowner	£18,744,000	per hectare				
D									-
Density -									

Aff Hsg	25%
% SR	60%
% SO	40%
S106 (private)	£1,500 per unit
S106 (affordable)	£1,500 per unit
CSH (uplift p.u. on PD)	Level 4
CSH (p.u. uplift on AH)	Level 4
Grant	Yes
Developer's profit	17%
CIL (per sqm)*	£250

Density -		1	l .					l .		1				
units/ha ->	100 uph	150 uph	200 uph	250 uph	300 uph	350 uph	450 uph	625 uph			Value rar	nges		
Build costs ->	£1554 per sqm	£1554 per sqm	£2087 per sqm	£2227 per sqm	£2584 per sqm	£2871 per sqm	£3261 per sqm	£3409 per sqm		Current	Inflate	ed	Infla	ted
Sales value									Sales value		(10% real g	growth)	(25% rea	growth
per sq m									per sq m					
£3,444	- 16,384,224	- 15,463,324	- 24,500,313	- 33,661,104	- 44,701,123	- 61,152,682	- 87,423,197	- 125,447,508	£3,444					
£4,198	- 13,669,155	- 11,421,610	- 19,047,672	- 26,845,679	- 36,522,612	- 51,674,310	- 75,431,860	- 108,832,955	£4,198		_			
£4,951	- 10,866,204	- 7,279,327	- 13,568,463	- 19,895,413	- 28,166,511	- 41,990,122	- 63,232,216	- 91,929,782	£4,951				/	
£5,705	- 7,997,971	- 3,016,429	- 8,024,198	- 12,913,492	- 19,699,439	- 32,100,118	- 50,824,267	- 74,737,992	£5,705				/	
£6,458	- 5,305,156	985,756	- 2,791,101	- 6,363,659	- 11,740,468	- 22,677,192	- 38,832,930	- 58,123,438	£6,458				4	_
£7,212	- 2,524,632	5,118,297	2,551,955	311,132	- 3,695,629	- 13,228,434	- 26,693,328	- 41,220,266	£7,212					
£7,965	343,601	9,369,946	8,011,567	7,113,149	4,476,366	- 3,684,429	- 14,510,283	- 24,334,427	£7,965					
£8,719	3,036,416	13,352,183	13,175,906	13,553,616	12,234,480	5,403,256	- 2,860,433	- 8,274,828	£8,719					
£9,472	5,729,232	17,334,421	18,340,247	19,961,138	19,992,593	14,400,458	8,659,556	7,642,084	£9,472					
£10,226	8,422,047	21,316,658	23,504,587	26,368,660	27,697,100	23,387,309	20,147,759	23,376,515	£10,226	V		7		
£10,979	11,290,280	25,558,310	28,915,367	33,102,104	35,720,049	32,707,113	31,924,014	39,616,925	£10,979		V			
£11,733	13,983,095	29,540,547	34,048,121	39,464,926	43,409,075	41,609,165	43,304,867	55,173,423	£11,733		_		7	5
£12,486	16,675,910	33,522,784	39,180,874	45,827,749	51,095,263	50,511,216	54,605,163	70,729,922	£12,486					7
£13.240	19.368,726	37.505.022	44.313.629	52.190.571	58,730,650	59.394.213	65.879.556	86.178.824	£13.240				1	

RLVs less existing use value £11,620,000 per hectare £4,704,435 per acre incl premium to landowner £1,944,000 per hectare

Density -		1	1	ı	ı	ı	ı	ı	1
units/ha ->	100 uph	150 uph	200 uph	250 uph	300 uph	350 uph	450 uph	625 uph	
Build costs ->	£1554 per sqm	£1554 per sqm	£2087 per sqm	£2227 per sqm	£2584 per sqm	£2871 per sqm	£3261 per sqm	£3409 per sqm	1
Sales value									Sales value
per sq m									per sq m
£3,444	- 11,584,224	- 10,663,324	- 19,700,313	- 28,861,104	- 39,901,123	- 56,352,682	- 82,623,197	- 120,647,508	£3,444
£4,198	- 8,869,155	- 6,621,610	- 14,247,672	- 22,045,679	- 31,722,612	- 46,874,310	- 70,631,860	- 104,032,955	£4,198
£4,951	- 6,066,204	- 2,479,327	- 8,768,463	- 15,095,413	- 23,366,511	- 37,190,122	- 58,432,216	- 87,129,782	£4,951
£5,705	- 3,197,971	1,783,571	- 3,224,198	- 8,113,492	- 14,899,439	- 27,300,118	- 46,024,267	- 69,937,992	£5,705
£6,458	- 505,156	5,785,756	2,008,899	- 1,563,659	- 6,940,468	- 17,877,192	- 34,032,930	- 53,323,438	£6,458
£7,212	2,275,368	9,918,297	7,351,955	5,111,132	1,104,371	- 8,428,434	- 21,893,328	- 36,420,266	£7,212
£7,965	5,143,601	14,169,946	12,811,567	11,913,149	9,276,366	1,115,571	- 9,710,283	- 19,534,427	£7,965
£8,719	7,836,416	18,152,183	17,975,906	18,353,616	17,034,480	10,203,256	1,939,567	- 3,474,828	£8,719
£9,472	10,529,232	22,134,421	23,140,247	24,761,138	24,792,593	19,200,458	13,459,556	12,442,084	£9,472
£10,226	13,222,047	26,116,658	28,304,587	31,168,660	32,497,100	28,187,309	24,947,759	28,176,515	£10,226
£10,979	16,090,280	30,358,310	33,715,367	37,902,104	40,520,049	37,507,113	36,724,014	44,416,925	£10,979
£11,733	18,783,095	34,340,547	38,848,121	44,264,926	48,209,075	46,409,165	48,104,867	59,973,423	£11,73
£12,486	21,475,910	38,322,784	43,980,874	50,627,749	55,895,263	55,311,216	59,405,163	75,529,922	£12,486
£13,240	24,168,726	42,305,022	49,113,629	56,990,571	63,530,650	64,194,213	70,679,556	90,978,824	£13,240



RLVs less existing use value £5,000,000 per hectare £2,429,150 per acre lncl premium to landowner £2,720,000 per hectare

Density -	400	450	000	050	000	050	450	005				
units/ha ->	100 uph	150 uph	200 uph	250 uph	300 uph	350 uph	450 uph	625 uph	1		Value ranges	
Build costs ->	£1554 per sqm	£1554 per sqm	£2087 per sqm	£2227 per sqm	£2584 per sqm	£2871 per sqm	£3261 per sqm	£3409 per sqm		Current	Inflated	Inflated
Sales value									Sales value		(10% real growth)	(25% real growth)
per sq m									per sq m			
£3,444	- 4,840,224	- 3,919,324	- 12,956,313	- 22,117,104	- 33,157,123	- 49,608,682	- 75,879,197	- 113,903,508	£3,444	<u> </u>		
£4,198	- 2,125,155	122,390	- 7,503,672	- 15,301,679	- 24,978,612	- 40,130,310	- 63,887,860	- 97,288,955	£4,198			
£4,951	677,796	4,264,673	- 2,024,463	- 8,351,413	- 16,622,511	- 30,446,122	- 51,688,216	- 80,385,782	£4,951			_ A
£5,705	3,546,029	8,527,571	3,519,802	- 1,369,492	- 8,155,439	- 20,556,118	- 39,280,267	- 63,193,992	£5,705			
£6,458	6,238,844	12,529,756	8,752,899	5,180,341	- 196,468	- 11,133,192	- 27,288,930	- 46,579,438	£6,458			
£7,212	9,019,368	16,662,297	14,095,955	11,855,132	7,848,371	- 1,684,434	- 15,149,328	- 29,676,266	£7,212			
£7,965	11,887,601	20,913,946	19,555,567	18,657,149	16,020,366	7,859,571	- 2,966,283	- 12,790,427	£7,965			
£8,719	14,580,416	24,896,183	24,719,906	25,097,616	23,778,480	16,947,256	8,683,567	3,269,172	£8,719			
£9,472	17,273,232	28,878,421	29,884,247	31,505,138	31,536,593	25,944,458	20,203,556	19,186,084	£9,472			
£10,226	19,966,047	32,860,658	35,048,587	37,912,660	39,241,100	34,931,309	31,691,759	34,920,515	£10,226			
£10,979	22,834,280	37,102,310	40,459,367	44,646,104	47,264,049	44,251,113	43,468,014	51,160,925	£10,979		_	
£11,733	25,527,095	41,084,547	45,592,121	51,008,926	54,953,075	53,153,165	54,848,867	66,717,423	£11,733			
£12,486	28,219,910	45,066,784	50,724,874	57,371,749	62,639,263	62,055,216	66,149,163	82,273,922	£12,486			
£13,240	30,912,726	49,049,022	55,857,629	63,734,571	70,274,650	70,938,213	77,423,556	97,722,824	£13,240			V

Density - units/ha ->	100 uph	150 uph	200 uph	250 uph	300 uph	350 uph	450 uph	625 uph				
	£1554 per sqm									Current	Value ranges Inflated	Inflated
Dullu Custs ->	£ 1354 per sqrii	£1004 per sqiii	£2067 per sqrii	zzzzi pei sqiii	£2304 per sqrii	£207 i pei sqiii	2320 i pei sqiii	23409 per sqrri		Current		
Sales value									Sales value		(10% real growth)	(25% real growth)
£per sq m									£per sq m			
£3,444	- 2,440,224	- 1,519,324	- 10,556,313	- 19,717,104	- 30,757,123	- 47,208,682	- 73,479,197	- 111,503,508	£3,444	A		
£4,198	274,845	2,522,390	- 5,103,672	- 12,901,679	- 22,578,612	- 37,730,310	- 61,487,860	- 94,888,955	£4,198			
£4,951	3,077,796	6,664,673	375,537	- 5,951,413	- 14,222,511	- 28,046,122	- 49,288,216	- 77,985,782	£4,951			
£5,705	5,946,029	10,927,571	5,919,802	1,030,508	- 5,755,439	- 18,156,118	- 36,880,267	- 60,793,992	£5,705			
£6,458	8,638,844	14,929,756	11,152,899	7,580,341	2,203,532	- 8,733,192	- 24,888,930	- 44,179,438	£6,458			
£7,212	11,419,368	19,062,297	16,495,955	14,255,132	10,248,371	715,566	- 12,749,328	- 27,276,266	£7,212			
£7,965	14,287,601	23,313,946	21,955,567	21,057,149	18,420,366	10,259,571	- 566,283	- 10,390,427	£7,965			
£8,719	16,980,416	27,296,183	27,119,906	27,497,616	26,178,480	19,347,256	11,083,567	5,669,172	£8,719			
£9,472	19,673,232	31,278,421	32,284,247	33,905,138	33,936,593	28,344,458	22,603,556	21,586,084	£9,472			
£10,226	22,366,047	35,260,658	37,448,587	40,312,660	41,641,100	37,331,309	34,091,759	37,320,515	£10,226	V		
£10,979	25,234,280	39,502,310	42,859,367	47,046,104	49,664,049	46,651,113	45,868,014	53,560,925	£10,979		V	
£11,733	27,927,095	43,484,547	47,992,121	53,408,926	57,353,075	55,553,165	57,248,867	69,117,423	£11,733			
£12,486	30,619,910	47,466,784	53,124,874	59,771,749	65,039,263	64,455,216	68,549,163	84,673,922	£12,486			
£13,240	33,312,726	51,449,022	58,257,629	66,134,571	72,674,650	73,338,213	79,823,556	100,122,824	£13,240			V

ODEL	0								
Density -									1
units/ha ->	100 uph	150 uph	200 uph	250 uph	300 uph	350 uph	450 uph	625 uph	
Build costs ->	£1554 per sqm	£1554 per sqm	£2087 per sqm	£2227 per sqm	£2584 per sqm	£2871 per sqm	£3261 per sqm	£3409 per sqm	
Sales value									Sales value
psm									psm
£3,444	2,359,776	3,280,676	- 5,756,313	- 14,917,104	- 25,957,123	- 42,408,682	- 68,679,197	- 106,703,508	£3,444
£4,198	5,074,845	7,322,390	- 303,672	- 8,101,679	- 17,778,612	- 32,930,310	- 56,687,860	- 90,088,955	£4,198
£4,951	7,877,796	11,464,673	5,175,537	- 1,151,413	- 9,422,511	- 23,246,122	- 44,488,216	- 73,185,782	£4,951
£5,705	10,746,029	15,727,571	10,719,802	5,830,508	- 955,439	- 13,356,118	- 32,080,267	- 55,993,992	£5,705
£6,458	13,438,844	19,729,756	15,952,899	12,380,341	7,003,532	- 3,933,192	- 20,088,930	- 39,379,438	£6,458
£7,212	16,219,368	23,862,297	21,295,955	19,055,132	15,048,371	5,515,566	- 7,949,328	- 22,476,266	£7,212
£7,965	19,087,601	28,113,946	26,755,567	25,857,149	23,220,366	15,059,571	4,233,717	- 5,590,427	£7,965
£8,719	21,780,416	32,096,183	31,919,906	32,297,616	30,978,480	24,147,256	15,883,567	10,469,172	£8,719
£9,472	24,473,232	36,078,421	37,084,247	38,705,138	38,736,593	33,144,458	27,403,556	26,386,084	£9,472
£10,226	27,166,047	40,060,658	42,248,587	45,112,660	46,441,100	42,131,309	38,891,759	42,120,515	£10,226
£10,979	30,034,280	44,302,310	47,659,367	51,846,104	54,464,049	51,451,113	50,668,014	58,360,925	£10,979
£11,733	32,727,095	48,284,547	52,792,121	58,208,926	62,153,075	60,353,165	62,048,867	73,917,423	£11,733
£12,486	35,419,910	52,266,784	57,924,874	64,571,749	69,839,263	69,255,216	73,349,163	89,473,922	£12,486
£13,240	38,112,726	56,249,022	63,057,629	70,934,571	77,474,650	78,138,213	84,623,556	104,922,824	£13,240

Aff Hsq	25%
% SR	60%
% SO	40%
S106 (private)	£1,500 per unit
S106 (affordable)	£1,500 per unit
CSH (% uplift on Private	
CSH (% uplift on AH)	0%
Grant	Yes
Developer's profi	17%

RLVs less existing use value	£15,620,000 per hectare	Office

Density - units/ha ->	100 uph	150 uph	200 uph	250 uph	300 uph	350 uph	450 uph	625 uph			Value ranges	
Build costs->		£1554 per sqm								Current	Inflated	Inflated
Sales value	E 1004 per aqui	21004 per oqui	ELOO7 per oqui	EEEE pur oqui	ELOU- per oqui	ZZOF F POF SQUI	LOLOT PUT SQIII		Sales value	Garrena	(10% real growth)	(25% real growth)
Eper sq m									£per sq m		(5 ,	, ,
£3,444	8	8	8	8	8	8	8	8	£3.444	A		
£4,198	8	8	8	8	8	8	8	8	£4,198		A	
£4,951	8	8	8	8	8	8	8	8	£4,951	1		A
£5,705	8	8	8	8	8	8	8	8	£5,705			
£6,458	8	0	8	8	8	8	8	8	£6,458			1
£7,212	8	8	<u>©</u>	(3)	8	8	8	8	£7,212			
£7,965	<u> </u>	8	8	8	8	8	8	8	£7,965			
£8,719	8	8	8	8	8	8	8	8	£8,719			
£9,472	8	8	0	8	8	8	8	0	£9,472			
£10,226	<u>(0)</u>	8	0	9	0	0	8	0	£10,226	V		
£10,979	<u>(9</u>	(9)	(9)	(9)	(9)	(9)	<u>©</u>	8	£10,979			
£11,733	(9)	(9)	(8)	(6)	(9)	(9)	(3)	8	£11,733			
£12,486	(8)	(9)	(8)	(6)	(3)	(9)	(6)	8	£12,486			V
£13,240	<u> </u>	(3)	<u>©</u>	(3)	(3)	<u>©</u>	<u>©</u>	<u>©</u>	£13,240			▼

RLVs less existing use value	£11,620,000 per hectare	Industrial/Storage/Distribution
	£4,704,453 per acre	

Density -													
units/ha ->	100 uph	150 uph	200 uph	250 uph	300 uph	350 uph	450 uph	625 uph			Value ranges		
Build costs ->	£1554 per sqm	£1554 per sqm	£2087 per sqm	£2227 per sqm	£2584 per sqm	£2871 per sqm	£3261 per sqm	£3409 per sqm		Current	Inflated	Inflate	
Sales value									Sales value		(10% real growth)	(25% real of	growth)
per sq m									per sq m				
£3,444	8	8	8	8	8	8	8	⊗	£3,444	A			
£4,198	8	8	8	8	8	8	8	8	£4,198		A		
£4,951	8	8	8	8	8	8	8	8	£4,951			A	
£5,705	8	(3)	8	8	8	8	8	8	£5,705				
£6,458	8	9	8	8	8	8	8	8	£6,458				1
£7,212	8	9	8	<u> </u>	©	8	8	8	£7,212				
£7,965	8	(3)	8	<u> </u>	<u> </u>	8	8	8	£7,965				
£8,719	3	(3)	8	©	©	8	(3)	8	£8,719				
£9,472	8	<u> </u>	<u>©</u>	8	8	8	<u>©</u>	8	£9,472				
£10,226	©	8	0	8	0	0	8	0	£10,226	V			
£10,979	8	(3)	<u>©</u>	8	0	(9)	(9)	(8)	£10,979		V		
£11,733	3	(3)	(3)	8	0	8	(6)	8	£11,733				
£12,486	3	(3)	8	8	8	8	<u>©</u>	8	£12,486			V	
C42 240	(A)		<u>(A)</u>	<u>@</u>	<u>@</u>	<u>@</u>		<u>@</u>	C42 240			▼	

RLVs less existing use value	£6,000,000 per hectare £2,429,150 per acre	Car Parking sites etc

Density - units/ha ->	100 uph	150 uph	200 uph	250 uph	300 uph	350 uph	450 uph	625 uph			Value ranges	
Build costs ->			£2087 per sqm			£2871 per sqm				Current	Inflated	Inflated
Sales value £per sq m		•			•				Sales value £per sq m		(10% real growth)	(25% real growth
£3,444	8	8	8	8	8	8	8	8	£3,444	<u> </u>		
£4,198	8	0	8	8	8	8	8	8	£4,198		A	
£4,951	(9)	0	8	8	8	8	8	8	£4,951			A
£5,705	(9)	0	0	8	8	8	8	8	£5,705			
£6,458	9	0	0	0	8	8	8	8	£6,458			1
£7,212	9	0	0	0	0	8	8	8	£7,212			
£7,965	9	9	9	9	0	0	8	8	£7,965			
£8,719	(9)	(9)	9	8	0	0	(©	£8,719			
£9,472	(9)	9	8	8	0	0	(9)	(9)	£9,472			
£10,226	(9)	8	8	8	8	8	(9)	(9)	£10,226			
£10,979	<u>©</u>	0	(8)	0	0	0	(9)	<u>©</u>	£10,979		V	
£11,733	0	9	(8)	0	0	8	(9)	<u>©</u>	£11,733			1 1
£12,486	0	9	9	0	0	8	9	9	£12,486			
£13.240	8	(8)	0	8	(6)	0		(8)	£13 240			1 7

RLVs less existing use value	£4,000,000 per hectare	Community sites/backlands
	£1,619,433 per acre	

Density - units/ha ->	100 uph	150 uph	200 uph	250 uph	300 uph	350 uph	450 uph	625 uph			Value ranges	
Build costs ->	£1554 per sqm	£1554 per sqm	£2087 per sqm	£2227 per sqm	£2584 per sqm	£2871 per sqm	£3261 per sqm	£3409 per sqm		Current	Inflated	Inflated
Sales value				•	•			•	Sales value		(10% real growth)	(25% real growth)
per sq m									per sq m	_		
£3,444	8	<u>®</u>	8	8	8	8	8	8	£3,444	A		
£4,198	8	0	8	8	8	8	8	8	£4,198		A	
£4,951	(3)	0	8	8	8	8	8	8	£4,951			A
£5,705	<u>©</u>	9	<u> </u>	8	8	8	8	8	£5,705			
£6,458	<u>©</u>	8	<u> </u>	8	<u>©</u>	8	8	8	£6,458			
£7,212	<u> </u>	<u>©</u>	<u>©</u>	8	<u>©</u>	<u>©</u>	8	8	£7,212			
£7,965	<u> </u>	©	<u>©</u>	8	<u>©</u>	(3)	8	8	£7,965			
£8,719	8	8	8	©	<u>©</u>	8	(3)	8	£8,719			
£9,472	3	8	8	9	6	8	8	8	£9,472			
£10,226	<u> </u>	8	8	9	8	8	8	8	£10,226	V		
£10,979	(3)	©	(3)	8	<u>©</u>	<u>©</u>	(3)	©	£10,979		▼	
£11,733	<u>©</u>	0	9	9	0	9	0	8	£11,733			
£12,486	<u>©</u>	9	<u>©</u>	8	<u>©</u>	(9)	0	(3)	£12,486			
£13,240	<u> </u>	<u>©</u>	<u>©</u>	0	<u>©</u>	<u>@</u>	<u>©</u>	<u>©</u>	£13,240			▼

RLVs less exi	sting use value			£15,620,000	per hectare		Office		
Private floor area	5,730	8,595	11,460	14,325	17,190	20,055	25,785	35,813	
£13,240	38,246,125	56,447,393	63,349,764	71,308,886	77,947,021	78,713,823	85,417,348	106,050,476	£13,240
£12,486	35,553,310	52,465,156	58,217,009	64,946,064	70,311,635	69,839,537	74,142,955	90,618,004	£12,486
£11,733	32,860,495	48,482,919	53,084,256	58,583,241	62,632,675	60,937,485	62,854,348	75,061,507	£11,733
£10,979	30,167,680	44,500,682	47,951,502	52,220,419	54,943,649	52,035,434	51,473,496	59,505,008	£10,979
£10,226	27,299,447	40,259,030	42,545,242	45,492,703	46,920,700	42,724,330	39,697,240	43,281,010	£10,226
£9,472	24,606,632	36,276,793	37,380,902	39,085,181	39,223,413	33,737,480	28,220,715	27,556,060	£9,472
£8,719	21,913,817	32,294,555	32,216,562	32,677,659	31,465,300	24,748,969	16,712,388	11,646,061	£8,719
£7,965	19,221,001	28,312,318	27,052,222	26,242,914	23,707,186	15,661,284	5,062,539	- 4,397,164	£7,965
£7,212	16,352,769	24,063,213	21,597,125	19,440,896	15,542,403	6,125,960	- 7,108,857	- 21,250,308	£7,212
£6,458	13,572,245	19,930,672	16,254,069	12,771,820	7,504,767	- 3,314,127	- 19,236,821	- 38,153,479	£6,458
£5,705	10,879,429	15,928,487	11,025,482	6,227,696	- 447,007	- 12,728,392	- 31,228,158	- 54,768,034	£5,705
£4,951	8,011,197	11,665,590	5,485,722	- 748,523	- 8,906,892	- 22,618,395	- 43,636,108	- 71,959,824	£4,951
£4,198	5,210,129	7,526,300	11,012	- 7,693,093	- 17,262,992	- 32,302,584	- 55,835,751	- 88,862,996	£4,198
£3,444	2,495,060	3,484,587	- 5,437,135	- 14,508,518	- 25,441,503	- 41,780,956	- 67,827,088	- 105,477,550	£3,444
per sin									per siii
Sales value per sm									Sales value per sm
	£1354 per aqrii	£1334 per sqiii	ZZ007 per sqrii	zzzzi pei sqiii	22304 per sqrii	ZZ07 i pei sqiii	23201 per sqiii	20409 per sqrii	
Build costs ->	£1554 per cam	£1554 per cam	£2087 per sqm	£2227 par cam	£2594 por cam	£2971 per cam	£2261 par cam	£2400 por com	
units/ha ->	100 uph	150 uph	200 uph	250 uph	300 uph	350 uph	450 uph	625 uph	
Density -									
MODEL	6								,

Aff Hsg	25%
% SR	50%
% SO	50%
S106 (private)	£1,500 per unit
S106 (affordable)	£1,500 per unit
CSH (uplift p.u. on PD)	Level 4
CSH (p.u. uplift on AH)	Level 4
Grant	Yes
Developer's profit	17%
CIL (per sqm)*	£250

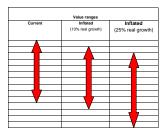
RLVs less existing use value £15,620,000 per hectare 65,323,887 per acre lincl premium to landowner £18,744,000 per hectare

Density -												
ınits/ha ->	100 uph	150 uph	200 uph	250 uph	300 uph	350 uph	450 uph	625 uph			Value ranges	
Build costs ->	£1554 per sqm	£1554 per sqm	£2087 per sqm	£2227 per sqm	£2584 per sqm	£2871 per sqm	£3261 per sqm	£3409 per sqm		Current	Inflated	Inflated
ales value									Sales value		(10% real growth)	(25% real growth)
er sq m									per sq m			
£3,444	- 16,248,940	15,259,413	- 24,181,135	- 33,252,518	- 44,185,503	- 60,524,956	- 86,571,088	- 124,221,550	£3,444			
£4,198	- 13,533,871	11,217,700	- 18,732,988	- 26,437,093	- 36,006,992	- 51,046,584	- 74,579,751	- 107,606,996	£4,198			
£4,951	- 10,732,803	7,078,410	- 13,258,278	- 19,492,523	- 27,650,892	- 41,362,395	- 62,380,108	- 90,703,824	£4,951			A
£5,705	- 7,864,571	2,815,513	- 7,718,518	- 12,516,304	- 19,191,007	- 31,472,392	- 49,972,158	- 73,512,034	£5,705			
£6,458	- 5,171,755	1,186,672	- 2,489,931	- 5,972,180	- 11,239,233	- 22,058,127	- 37,980,821	- 56,897,479	£6,458			47
£7,212	- 2,391,231	5,319,213	2,853,125	696,896	- 3,201,597	- 12,618,040	- 25,852,857	- 39,994,308	£7,212			
£7,965	477,001	9,568,318	8,308,222	7,498,914	4,963,186	- 3,082,716	- 13,681,461	- 23,141,164	£7,965			
£8,719	3,169,817	13,550,555	13,472,562	13,933,659	12,721,300	6,004,969	- 2,031,612	- 7,097,939	£8,719			
£9,472	5,862,632	17,532,793	18,636,902	20,341,181	20,479,413	14,993,480	9,476,715	8,812,060	£9,472			
£10,226	8,555,447	21,515,030	23,801,242	26,748,703	28,176,700	23,980,330	20,953,240	24,537,010	£10,226	V		
£10,979	11,423,680	25,756,682	29,207,502	33,476,419	36,199,649	33,291,434	32,729,496	40,761,008	£10,979		▼	
£11,733	14,116,495	29,738,919	34,340,256	39,839,241	43,888,675	42,193,485	44,110,348	56,317,507	£11,733			, , , , , , , , , , , , , , , , , , ,
£12,486	16,809,310	33,721,156	39,473,009	46,202,064	51,567,635	51,095,537	55,398,955	71,874,004	£12,486			
£13,240	19,502,125	37,703,393	44.605.764	52,564,886	59,203,021	59,969,823	66.673.348	87.306.476	£13,240			

Industrial/Storage/Distribution

RLVs less existing use value £11,620,000 per hectare £4,704,453 per acre Incl premium to landowner £13,344,000 per hectare

Density -									
units/ha ->	100 uph	150 uph	200 uph	250 uph	300 uph	350 uph	450 uph	625 uph	
Build costs ->	£1554 per sqm	£1554 per sqm	£2087 per sqm	£2227 per sqm	£2584 per sqm	£2871 per sqm	£3261 per sqm	£3409 per sqm	
Sales value									Sales value
per sq m									per sq m
£3,444	- 11,448,940	- 10,459,413	- 19,381,135	- 28,452,518	- 39,385,503	- 55,724,956	- 81,771,088	- 119,421,550	£3,444
£4,198	- 8,733,871	- 6,417,700	- 13,932,988	- 21,637,093	- 31,206,992	- 46,246,584	- 69,779,751	- 102,806,996	£4,198
£4,951	- 5,932,803	- 2,278,410	- 8,458,278	- 14,692,523	- 22,850,892	- 36,562,395	- 57,580,108	- 85,903,824	£4,951
£5,705	- 3,064,571	1,984,487	- 2,918,518	- 7,716,304	- 14,391,007	- 26,672,392	- 45,172,158	- 68,712,034	£5,705
£6,458	- 371,755	5,986,672	2,310,069	- 1,172,180	- 6,439,233	- 17,258,127	- 33,180,821	- 52,097,479	£6,458
£7,212	2,408,769	10,119,213	7,653,125	5,496,896	1,598,403	- 7,818,040	- 21,052,857	- 35,194,308	£7,212
£7,965	5,277,001	14,368,318	13,108,222	12,298,914	9,763,186	1,717,284	- 8,881,461	- 18,341,164	£7,965
£8,719	7,969,817	18,350,555	18,272,562	18,733,659	17,521,300	10,804,969	2,768,388	- 2,297,939	£8,719
£9,472	10,662,632	22,332,793	23,436,902	25,141,181	25,279,413	19,793,480	14,276,715	13,612,060	£9,472
£10,226	13,355,447	26,315,030	28,601,242	31,548,703	32,976,700	28,780,330	25,753,240	29,337,010	£10,226
£10,979	16,223,680	30,556,682	34,007,502	38,276,419	40,999,649	38,091,434	37,529,496	45,561,008	£10,979
£11,733	18,916,495	34,538,919	39,140,256	44,639,241	48,688,675	46,993,485	48,910,348	61,117,507	£11,733
£12,486	21,609,310	38,521,156	44,273,009	51,002,064	56,367,635	55,895,537	60,198,955	76,674,004	£12,486
£13,240	24,302,125	42,503,393	49,405,764	57,364,886	64,003,021	64,769,823	71,473,348	92,106,476	£13,240



RLVs less existing use value £5,000,000 per hectare £2,429,150 per acre lncl premium to landowner £2,720,000 per hectare

Density -	400	450	000	050	000	050	450	0051				
units/ha ->	100 uph	150 uph	200 uph	250 uph	300 uph	350 uph	450 uph	625 uph			Value ranges	
Build costs ->	£1554 per sqm	£1554 per sqm	£2087 per sqm	£2227 per sqm	£2584 per sqm	£2871 per sqm	£3261 per sqm	£3409 per sqm		Current	Inflated	Inflated
Sales value									Sales value		(10% real growth)	(25% real growth)
per sq m									per sq m			
£3,444	- 4,704,940	- 3,715,413	- 12,637,135	- 21,708,518	- 32,641,503	- 48,980,956	- 75,027,088	- 112,677,550	£3,444			
£4,198	- 1,989,871	326,300	- 7,188,988	- 14,893,093	- 24,462,992	- 39,502,584	- 63,035,751	- 96,062,996	£4,198			
£4,951	811,197	4,465,590	- 1,714,278	- 7,948,523	- 16,106,892	- 29,818,395	- 50,836,108	- 79,159,824	£4,951			
£5,705	3,679,429	8,728,487	3,825,482	- 972,304	- 7,647,007	- 19,928,392	- 38,428,158	- 61,968,034	£5,705			
£6,458	6,372,245	12,730,672	9,054,069	5,571,820	304,767	- 10,514,127	- 26,436,821	- 45,353,479	£6,458			4
£7,212	9,152,769	16,863,213	14,397,125	12,240,896	8,342,403	- 1,074,040	- 14,308,857	- 28,450,308	£7,212			
£7,965	12,021,001	21,112,318	19,852,222	19,042,914	16,507,186	8,461,284	- 2,137,461	- 11,597,164	£7,965			
£8,719	14,713,817	25,094,555	25,016,562	25,477,659	24,265,300	17,548,969	9,512,388	4,446,061	£8,719			
£9,472	17,406,632	29,076,793	30,180,902	31,885,181	32,023,413	26,537,480	21,020,715	20,356,060	£9,472			
£10,226	20,099,447	33,059,030	35,345,242	38,292,703	39,720,700	35,524,330	32,497,240	36,081,010	£10,226	V		
£10,979	22,967,680	37,300,682	40,751,502	45,020,419	47,743,649	44,835,434	44,273,496	52,305,008	£10,979		V	
£11,733	25,660,495	41,282,919	45,884,256	51,383,241	55,432,675	53,737,485	55,654,348	67,861,507	£11,733			
£12,486	28,353,310	45,265,156	51,017,009	57,746,064	63,111,635	62,639,537	66,942,955	83,418,004	£12,486			
£13,240	31,046,125	49,247,393	56,149,764	64,108,886	70,747,021	71,513,823	78,217,348	98,850,476	£13,240			V

Density -												
units/ha ->	100 uph	150 uph	200 uph	250 uph	300 uph	350 uph	450 uph	625 uph			Value ranges	
Build costs ->	£1554 per sqm	£1554 per sqm	£2087 per sqm	£2227 per sqm	£2584 per sqm	£2871 per sqm	£3261 per sqm	£3409 per sqm		Current	Inflated	Inflated
Sales value									Sales value		(10% real growth)	(25% real growth)
£per sq m									£per sq m			
£3,444	- 2,304,940	- 1,315,413	- 10,237,135	- 19,308,518	- 30,241,503	- 46,580,956	- 72,627,088	- 110,277,550	£3,444			
£4,198	410,129	2,726,300	- 4,788,988	- 12,493,093	- 22,062,992	- 37,102,584	- 60,635,751	- 93,662,996	£4,198			
£4,951	3,211,197	6,865,590	685,722	- 5,548,523	- 13,706,892	- 27,418,395	- 48,436,108	- 76,759,824	£4,951			
£5,705	6,079,429	11,128,487	6,225,482	1,427,696	- 5,247,007	- 17,528,392	- 36,028,158	- 59,568,034	£5,705			
£6,458	8,772,245	15,130,672	11,454,069	7,971,820	2,704,767	- 8,114,127	- 24,036,821	- 42,953,479	£6,458			1
£7,212	11,552,769	19,263,213	16,797,125	14,640,896	10,742,403	1,325,960	- 11,908,857	- 26,050,308	£7,212			
£7,965	14,421,001	23,512,318	22,252,222	21,442,914	18,907,186	10,861,284	262,539	- 9,197,164	£7,965			
£8,719	17,113,817	27,494,555	27,416,562	27,877,659	26,665,300	19,948,969	11,912,388	6,846,061	£8,719			
£9,472	19,806,632	31,476,793	32,580,902	34,285,181	34,423,413	28,937,480	23,420,715	22,756,060	£9,472			
£10,226	22,499,447	35,459,030	37,745,242	40,692,703	42,120,700	37,924,330	34,897,240	38,481,010	£10,226	_		
£10,979	25,367,680	39,700,682	43,151,502	47,420,419	50,143,649	47,235,434	46,673,496	54,705,008	£10,979		V	
£11,733	28,060,495	43,682,919	48,284,256	53,783,241	57,832,675	56,137,485	58,054,348	70,261,507	£11,733			
£12,486	30,753,310	47,665,156	53,417,009	60,146,064	65,511,635	65,039,537	69,342,955	85,818,004	£12,486			
£13,240	33,446,125	51,647,393	58,549,764	66,508,886	73,147,021	73,913,823	80,617,348	101,250,476	£13,240			

Density -									1
units/ha ->	100 uph	150 uph	200 uph	250 uph	300 uph	350 uph	450 uph	625 uph	
Build costs ->	£1554 per sqm	£1554 per sqm	£2087 per sqm	£2227 per sqm	£2584 per sqm	£2871 per sqm	£3261 per sqm	£3409 per sqm	
Sales value									Sales value
psm									psm
£3,444	2,495,060	3,484,587	- 5,437,135	- 14,508,518	- 25,441,503	- 41,780,956	- 67,827,088	- 105,477,550	£3,444
£4,198	5,210,129	7,526,300	11,012	- 7,693,093	- 17,262,992	- 32,302,584	- 55,835,751	- 88,862,996	£4,198
£4,951	8,011,197	11,665,590	5,485,722	- 748,523	- 8,906,892	- 22,618,395	- 43,636,108	- 71,959,824	£4,951
£5,705	10,879,429	15,928,487	11,025,482	6,227,696	- 447,007	- 12,728,392	- 31,228,158	- 54,768,034	£5,705
£6,458	13,572,245	19,930,672	16,254,069	12,771,820	7,504,767	- 3,314,127	- 19,236,821	- 38,153,479	£6,458
£7,212	16,352,769	24,063,213	21,597,125	19,440,896	15,542,403	6,125,960	- 7,108,857	- 21,250,308	£7,212
£7,965	19,221,001	28,312,318	27,052,222	26,242,914	23,707,186	15,661,284	5,062,539	- 4,397,164	£7,965
£8,719	21,913,817	32,294,555	32,216,562	32,677,659	31,465,300	24,748,969	16,712,388	11,646,061	£8,719
£9,472	24,606,632	36,276,793	37,380,902	39,085,181	39,223,413	33,737,480	28,220,715	27,556,060	£9,472
£10,226	27,299,447	40,259,030	42,545,242	45,492,703	46,920,700	42,724,330	39,697,240	43,281,010	£10,226
£10,979	30,167,680	44,500,682	47,951,502	52,220,419	54,943,649	52,035,434	51,473,496	59,505,008	£10,979
£11,733	32,860,495	48,482,919	53,084,256	58,583,241	62,632,675	60,937,485	62,854,348	75,061,507	£11,733
£12,486	35,553,310	52,465,156	58,217,009	64,946,064	70,311,635	69,839,537	74,142,955	90,618,004	£12,486
£13,240	38.246.125	56.447.393	63.349.764	71.308.886	77.947.021	78.713.823	85.417.348	106.050.476	£13,240

Aff Hsg	25%
% SR	50%
% SO	50%
S106 (private)	£1,500 per unit
S106 (affordable)	£1,500 per unit
CSH (% uplift on Private	0%
CSH (% uplift on AH)	0%
Grant	Yes
Developer's profi	17%

RLVs less existing use value	£15,620,000 per hectare	Office
	CC 222 007 max anno	

Density - units/ha ->	100 uph	150 uph	200 uph	250 uph	300 uph	350 uph	450 uph	625 uph			Value ranges	
Build costs->	£1554 per sqm	£1554 per sqm	£2087 per sqm	£2227 per sqm	£2584 per sqm	£2871 per sqm	£3261 per sqm	£3409 per sqm		Current	Inflated	Inflated
Sales value £per sq m									Sales value £per sq m		(10% real growth)	(25% real growth)
£3,444	8	8	8	8	8	8	8	8	£3,444	A		
£4,198	8	8	8	8	8	8	8	8	£4,198		A	
£4,951	8	8	8	8	8	8	8	8	£4,951			A
£5,705	8	8	8	8	8	8	8	8	£5,705			
£6,458	8	0	8	8	8	8	8	8	£6,458			
£7,212	8	0	8	8	8	8	8	8	£7,212			
£7,965	<u>©</u>	8	8	8	9	8	8	8	£7,965			
£8,719	©	8	8	8	9	8	8	8	£8,719			
£9,472	©	8	(8)	8	(9)	8	8	(6)	£9,472			
£10,226	©	8	9	9	(9)	9	8	(9)	£10,226	V		
£10,979	(3)	(3)	(8)	8	(9)	(9)	(8)	(8)	£10,979		V	
£11,733	(4)	(3)	(8)	(8)	(8)	(9)	(6)	(8)	£11,733			
£12,486	©	(0)	8	8	(8)	(0)	(6)	8	£12,486			
£13,240	(8	0	(8)	8	0	9	0	£13,240			V

RLVs less existing use value	£11,620,000 per hectare	Industrial/Storage/Distribution
	£4,704,453 per acre	

Density - units/ha ->	100 uph	150 uph	200 uph	250 uph	300 uph	350 uph	450 uph	625 uph			Value ranges	
Build costs ->		£1554 per sqm					£3261 per sqm			Current	Inflated	Inflated
Sales value			•		•	•			Sales value		(10% real growth)	(25% real growth)
per sq m									per sq m			
£3,444	8	8	8	8	8	8	8	8	£3,444	A		
£4,198	8	8	8	8	8	8	8	8	£4,198		A	
£4,951	8	8	8	8	8	8	8	8	£4,951			<u> </u>
£5,705	8	0	8	8	8	8	8	8	£5,705			
£6,458	8	0	(0)	8	8	8	8	8	£6,458			
£7,212	8	0	0	0	0	8	8	8	£7,212			
£7,965	8	0	0	8	0	8	8	8	£7,965			
£8,719	8	<u>©</u>	0	0	0	0	0	8	£8,719			
£9,472	8	8	<u> </u>	9	<u> </u>	3	8	0	£9,472			
£10,226	8	0	0	8	0	9	0	(3)	£10,226	V		
£10,979	(3)	0	0	<u>(9)</u>	0	9	0	9	£10,979		V	
£11,733	<u>©</u>	0	0	<u> </u>	0	0	0	9	£11,733			
£12,486	<u> </u>	8	<u>©</u>	9	8	<u>©</u>	8	(3)	£12,486			
£13,240	<u> </u>	8	8	<u>(3)</u>	8	8	8	8	£13,240			V

RLVs less existing use value	£6,000,000 per hectare	Car Parking sites etc
	£2,429,150 per acre	

Density - units/ha ->	100 uph	150 uph	200 uph	250 uph	300 uph	350 uph	450 uph	625 uph			Value ranges	
Build costs ->	£1554 per sqm	£1554 per sqm	£2087 per sqm	£2227 per sqm	£2584 per sqm	£2871 per sqm	£3261 per sqm	£3409 per sqm		Current	Inflated	Inflated
Sales value									Sales value		(10% real growth)	(25% real growth
									£per sq m			
Eper sq m												
£3,444	8	8	8	8	8	8	8	8	£3,444			
£4,198	8	8	8	8	8	8	8	8	£4,198		A	
£4,951	©	<u> </u>	8	8	8	8	8	8	£4,951			I 🛕
£5,705	(2)	<u> </u>	<u>©</u>	8	8	8	8	8	£5,705			I 🔼
£6,458	©	0	0	0	0	8	8	8	£6,458			T
£7,212	©	0	0	0	0	8	8	8	£7,212			
£7,965	©	0	0	0	<u>©</u>	<u>©</u>	8	8	£7,965			
£8,719	(3)	0	8	0	(3)	(9)	(6)	8	£8,719			
£9,472	(4)	0	8	0	(9)	(9)	(6)	8	£9,472			
£10,226	(3)	0	(3)	0	0	0	(8)	8	£10,226	V		
£10,979	(2)	0	(3)	0	0	0		8	£10,979		V	
£11,733	©	0	(3)	0	0	8	8	8	£11,733			
£12,486	0	0	8	0	(0)	8	(8)	8	£12,486			
£13.240	(8)	(9)	(6)	(9)	(3)	(8)	(3)	(9)	£13.240			V

RLVs less existing use value	£4,000,000 per hectare	Community sites/backlands
	£1,619,433 per acre	

Jensity -												
ınits/ha ->	100 uph	150 uph	200 uph	250 uph	300 uph	350 uph	450 uph	625 uph			Value ranges	
uild costs ->	£1554 per sqm	£1554 per sqm	£2087 per sqm	£2227 per sqm	£2584 per sqm	£2871 per sqm	£3261 per sqm	£3409 per sqm		Current	Inflated	Inflated
ales value									Sales value		(10% real growth)	(25% real growt
er sq m									per sq m			
£3,444	8	8	8	8	8	8	8	8	£3,444	A		
£4,198	(9)	0	8	8	8	8	8	8	£4,198		A	
£4,951	(3)	0	0	8	8	8	8	8	£4,951			
£5,705	③	8	<u>©</u>	<u>(8)</u>	8	8	8	8	£5,705			
£6,458	③	8	<u>©</u>	<u>©</u>	9	8	8	8	£6,458			
£7,212	3	8	<u>©</u>	8	(2)	8	8	8	£7,212			
£7,965	3	8	<u>©</u>	8	(3)	8	(3)	8	£7,965			
£8,719	3	<u> </u>	<u>©</u>	8	(3)	8	(3)	8	£8,719			
£9,472	3	<u> </u>	<u> </u>	8	(3)	8	8	8	£9,472			
£10,226	3	<u> </u>	<u> </u>	<u> </u>	(3)	8	8	©	£10,226	V		
£10,979	3	3	<u> </u>	<u> </u>	0	8	(3)	©	£10,979		V	
£11,733	8	(3)	(9)	(9)	(9)	9	8	8	£11,733			1
£12,486	(3)	8	<u>©</u>	8	8	8	0	(3)	£12,486			
£13,240	(2)	<u>©</u>	<u> </u>	<u>©</u>	<u>©</u>	<u> </u>	<u>©</u>	<u>©</u>	£13,240			I ▼

MODEL	7								
Density -									
units/ha ->	100 uph	150 uph	200 uph	250 uph	300 uph	350 uph	450 uph	625 uph	
Build costs ->	£1554 per sqm	£1554 per sqm	£2087 per sqm	£2227 per sqm	£2584 per sqm	£2871 per sqm	£3261 per sqm	£3409 per sqm	
Sales value									Sales value
per sm									per sm
£3,444	1,890,550	2,582,289	- 6,698,054	- 16,086,822	- 27,355,649	- 44,029,219	- 70,721,814	- 109,532,279	£3,444
£4,198	4,507,484	6,477,915	- 1,426,414	- 9,517,737	- 19,472,747	- 34,893,439	- 59,163,899	- 93,518,251	£4,198
£4,951	7,209,655	10,478,977	3,870,851	- 2,795,061	- 11,418,674	- 25,559,282	- 47,405,207	- 77,226,037	£4,951
£5,705	9,979,082	14,587,794	9,230,838	3,958,153	- 3,225,292	- 16,026,748	- 35,445,738	- 60,655,637	£5,705
£6,458	12,574,567	18,445,321	14,290,924	10,294,923	4,478,390	- 6,901,217	- 23,887,823	- 44,641,609	£6,458
£7,212	15,254,590	22,428,493	19,440,857	16,752,162	12,264,873	2,249,261	- 12,129,131	- 28,349,395	£7,212
£7,965	18,019,152	26,533,918	24,719,288	23,308,323	20,152,051	11,491,594	- 345,312	- 11,896,840	£7,965
£8,719	20,614,637	30,372,219	29,696,964	29,539,733	27,651,653	20,250,807	10,907,292	3,652,027	£8,719
£9,472	23,210,121	34,210,521	34,674,642	35,715,658	35,129,352	28,966,149	22,072,414	19,012,566	£9,472
£10,226	25,805,606	38,048,822	39,652,319	41,891,583	42,587,877	37,628,173	33,162,650	34,267,057	£10,226
£10,979	28,570,167	42,137,161	44,883,701	48,389,361	50,320,840	46,654,505	44,557,575	49,950,217	£10,979
£11,733	31,165,652	45,975,462	49,830,933	54,538,249	57,731,950	55,234,795	55,527,072	65,003,552	£11,733
£12,486	33,761,136	49,813,763	54,778,167	60,671,089	65,143,060	63,815,086	66,480,580	79,997,767	£12,486
£13,240	36,356,621	53,652,064	59,725,399	66,803,930	72,532,263	72,395,376	77,347,465	94,977,248	£13,240
Private floor area	5,730	8,595	11,460	14,325	17,190	20,055	25,785	35,813	
RLVs less exist	ting use value			£15,620,000 £6,323,887	per hectare per acre		Office		

Aff Hsg	25%
% SR	60%
% SO	40%
S106 (private)	£1,500 per unit
S106 (affordable)	£1,500 per unit
CSH (uplift p.u. on PD)	Level 4
CSH (p.u. uplift on AH)	Level 4
Grant	Yes
Developer's profit	20%
CIL (per sqm)*	£250

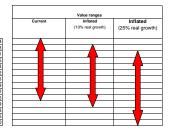
Incl premium to landowner £18,744,000 per hectare

Density -															
units/ha ->	100 uph	150 uph	200 uph	250 uph	300 uph	350 uph	450 uph	625 uph				Value ran	nges		
Build costs ->	£1554 per sqm	£1554 per sqm	£2087 per sqm	£2227 per sqm	£2584 per sqm	£2871 per sqm	£3261 per sqm	£3409 per sqm	i	Curren	t	Inflate	ed	Infla	ted
Sales value									Sales value			(10% real g	growth)	(25% rea	growth
per sq m									per sq m						
£3,444	- 16,853,450	- 16,161,711	- 25,442,054	- 34,830,822	- 46,099,649	- 62,773,219	- 89,465,814	- 128,276,279	£3,444						
£4,198	- 14,236,516	- 12,266,085	- 20,170,414	- 28,261,737	- 38,216,747	- 53,637,439	- 77,907,899	- 112,262,251	£4,198						
£4,951	- 11,534,345	- 8,265,023	- 14,873,149	- 21,539,061	- 30,162,674	- 44,303,282	- 66,149,207	- 95,970,037	£4,951			_		/	
£5,705	- 8,764,918	- 4,156,206	- 9,513,162	- 14,785,847	- 21,969,292	- 34,770,748	- 54,189,738	- 79,399,637	£5,705					/	
£6,458	- 6,169,433	- 298,679	- 4,453,076	- 8,449,077	- 14,265,610	- 25,645,217	- 42,631,823	- 63,385,609	£6,458					4	_
£7,212	- 3,489,410	3,684,493	696,857	- 1,991,838	- 6,479,127	- 16,494,739	- 30,873,131	- 47,093,395	£7,212						
£7,965	- 724,848	7,789,918	5,975,288	4,564,323	1,408,051	- 7,252,406	- 19,089,312	- 30,640,840	£7,965						
£8,719	1,870,637	11,628,219	10,952,964	10,795,733	8,907,653	1,506,807	- 7,836,708	- 15,091,973	£8,719						
£9,472	4,466,121	15,466,521	15,930,642	16,971,658	16,385,352	10,222,149	3,328,414	268,566	£9,472						
£10,226	7,061,606	19,304,822	20,908,319	23,147,583	23,843,877	18,884,173	14,418,650	15,523,057	£10,226				7		
£10,979	9,826,167	23,393,161	26,139,701	29,645,361	31,576,840	27,910,505	25,813,575	31,206,217	£10,979			\ \			
£11,733	12,421,652	27,231,462	31,086,933	35,794,249	38,987,950	36,490,795	36,783,072	46,259,552	£11,733			-		-	5
£12,486	15,017,136	31,069,763	36,034,167	41,927,089	46,399,060	45,071,086	47,736,580	61,253,767	£12,486						_
£13.240	17.612.621	34.908.064	40.981.399	48.059.930	53.788.263	53.651.376	58.603.465	76.233.248	£13,240					1	

£11,620,000 per hectare £4,704,453 per acre Incl premium to landowner £13,944,000 per hectare RLVs less existing use value

Industrial/Storage/Distribution

Density -									
units/ha ->	100 uph	150 uph	200 uph	250 uph	300 uph	350 uph	450 uph	625 uph	
Build costs ->	£1554 per sqm	£1554 per sqm	£2087 per sqm	£2227 per sqm	£2584 per sqm	£2871 per sqm	£3261 per sqm	£3409 per sqm	
Sales value	•	•	•	•	•	•	•	•	Sales value
per sq m									per sq m
£3,444	- 12,053,450	- 11,361,711	- 20,642,054	- 30,030,822	- 41,299,649	- 57,973,219	- 84,665,814	- 123,476,279	£3,444
£4,198	- 9,436,516	- 7,466,085	- 15,370,414	- 23,461,737	- 33,416,747	- 48,837,439	- 73,107,899	- 107,462,251	£4,198
£4,951	- 6,734,345	- 3,465,023	- 10,073,149	- 16,739,061	- 25,362,674	- 39,503,282	- 61,349,207	- 91,170,037	£4,951
£5,705	- 3,964,918	643,794	- 4,713,162	- 9,985,847	- 17,169,292	- 29,970,748	- 49,389,738	- 74,599,637	£5,705
£6,458	- 1,369,433	4,501,321	346,924	- 3,649,077	- 9,465,610	- 20,845,217	- 37,831,823	- 58,585,609	£6,458
£7,212	1,310,590	8,484,493	5,496,857	2,808,162	- 1,679,127	- 11,694,739	- 26,073,131	- 42,293,395	£7,212
£7,965	4,075,152	12,589,918	10,775,288	9,364,323	6,208,051	- 2,452,406	- 14,289,312	- 25,840,840	£7,965
£8,719	6,670,637	16,428,219	15,752,964	15,595,733	13,707,653	6,306,807	- 3,036,708	- 10,291,973	£8,719
£9,472	9,266,121	20,266,521	20,730,642	21,771,658	21,185,352	15,022,149	8,128,414	5,068,566	£9,472
£10,226	11,861,606	24,104,822	25,708,319	27,947,583	28,643,877	23,684,173	19,218,650	20,323,057	£10,226
£10,979	14,626,167	28,193,161	30,939,701	34,445,361	36,376,840	32,710,505	30,613,575	36,006,217	£10,979
£11,733	17,221,652	32,031,462	35,886,933	40,594,249	43,787,950	41,290,795	41,583,072	51,059,552	£11,733
£12,486	19,817,136	35,869,763	40,834,167	46,727,089	51,199,060	49,871,086	52,536,580	66,053,767	£12,486
£13,240	22,412,621	39,708,064	45,781,399	52,859,930	58,588,263	58,451,376	63,403,465	81,033,248	£13,240



£6,000,000 per hectare £2,429,150 per acre lncl premium to landowner £7,200,000 per hectare Car Parking sites etc RLVs less existing use value

Density - units/ha ->	400	450	000	250 uph	300 uph	350 uph	450 uph	625 uph				
	100 uph	150 uph	200 uph								Value ranges	
Build costs ->	£1554 per sqm	£1554 per sqm	£2087 per sqm	£2227 per sqm	£2584 per sqm	£2871 per sqm	£3261 per sqm	£3409 per sqm		Current	Inflated	Inflated
Sales value									Sales value		(10% real growth)	(25% real growth)
per sq m									per sq m			
£3,444	- 5,309,450	- 4,617,711	- 13,898,054	- 23,286,822	- 34,555,649	- 51,229,219	- 77,921,814	- 116,732,279	£3,444			
£4,198	- 2,692,516	- 722,085	- 8,626,414	- 16,717,737	- 26,672,747	- 42,093,439	- 66,363,899	- 100,718,251	£4,198			
£4,951	9,655	3,278,977	- 3,329,149	- 9,995,061	- 18,618,674	- 32,759,282	- 54,605,207	- 84,426,037	£4,951			A
£5,705	2,779,082	7,387,794	2,030,838	- 3,241,847	- 10,425,292	- 23,226,748	- 42,645,738	- 67,855,637	£5,705			
£6,458	5,374,567	11,245,321	7,090,924	3,094,923	- 2,721,610	- 14,101,217	- 31,087,823	- 51,841,609	£6,458			1
£7,212	8,054,590	15,228,493	12,240,857	9,552,162	5,064,873	- 4,950,739	- 19,329,131	- 35,549,395	£7,212			
£7,965	10,819,152	19,333,918	17,519,288	16,108,323	12,952,051	4,291,594	- 7,545,312	- 19,096,840	£7,965			
£8,719	13,414,637	23,172,219	22,496,964	22,339,733	20,451,653	13,050,807	3,707,292	- 3,547,973	£8,719			
£9,472	16,010,121	27,010,521	27,474,642	28,515,658	27,929,352	21,766,149	14,872,414	11,812,566	£9,472			
£10,226	18,605,606	30,848,822	32,452,319	34,691,583	35,387,877	30,428,173	25,962,650	27,067,057	£10,226			
£10,979	21,370,167	34,937,161	37,683,701	41,189,361	43,120,840	39,454,505	37,357,575	42,750,217	£10,979			
£11,733	23,965,652	38,775,462	42,630,933	47,338,249	50,531,950	48,034,795	48,327,072	57,803,552	£11,733			
£12,486	26,561,136	42,613,763	47,578,167	53,471,089	57,943,060	56,615,086	59,280,580	72,797,767	£12,486			
£13,240	29,156,621	46,452,064	52,525,399	59,603,930	65,332,263	65,195,376	70,147,465	87,777,248	£13,240			V

RLVs less existing use value

£4,000,000 per hectare £1,619,433 per acre Incl premium to landowner £4,800,000 per hectare

Density - units/ha ->	400	450	200 uph	250 uph	300 uph	350 uph	450 uph	625 uph				
	100 uph	150 uph									Value ranges	
Build costs ->	£1554 per sqm	£1554 per sqm	£2087 per sqm	£2227 per sqm	£2584 per sqm	£2871 per sqm	£3261 per sqm	£3409 per sqm		Current	Inflated	Inflated
Sales value									Sales value		(10% real growth)	(25% real growth)
£per sq m									£per sq m			
£3,444	- 2,909,450	- 2,217,711	- 11,498,054	- 20,886,822	- 32,155,649	- 48,829,219	- 75,521,814	- 114,332,279	£3,444	A		
£4,198	- 292,516	1,677,915	- 6,226,414	- 14,317,737	- 24,272,747	- 39,693,439	- 63,963,899	- 98,318,251	£4,198			
£4,951	2,409,655	5,678,977	- 929,149	- 7,595,061	- 16,218,674	- 30,359,282	- 52,205,207	- 82,026,037	£4,951			A
£5,705	5,179,082	9,787,794	4,430,838	- 841,847	- 8,025,292	- 20,826,748	- 40,245,738	- 65,455,637	£5,705			
£6,458	7,774,567	13,645,321	9,490,924	5,494,923	- 321,610	- 11,701,217	- 28,687,823	- 49,441,609	£6,458			
£7,212	10,454,590	17,628,493	14,640,857	11,952,162	7,464,873	- 2,550,739	- 16,929,131	- 33,149,395	£7,212			
£7,965	13,219,152	21,733,918	19,919,288	18,508,323	15,352,051	6,691,594	- 5,145,312	- 16,696,840	£7,965			
£8,719	15,814,637	25,572,219	24,896,964	24,739,733	22,851,653	15,450,807	6,107,292	- 1,147,973	£8,719			
£9,472	18,410,121	29,410,521	29,874,642	30,915,658	30,329,352	24,166,149	17,272,414	14,212,566	£9,472			
£10,226	21,005,606	33,248,822	34,852,319	37,091,583	37,787,877	32,828,173	28,362,650	29,467,057	£10,226	V		
£10,979	23,770,167	37,337,161	40,083,701	43,589,361	45,520,840	41,854,505	39,757,575	45,150,217	£10,979		V	
£11,733	26,365,652	41,175,462	45,030,933	49,738,249	52,931,950	50,434,795	50,727,072	60,203,552	£11,733			
£12,486	28,961,136	45,013,763	49,978,167	55,871,089	60,343,060	59,015,086	61,680,580	75,197,767	£12,486			
£13,240	31,556,621	48,852,064	54,925,399	62,003,930	67,732,263	67,595,376	72,547,465	90,177,248	£13,240			I ▼

Density -									1
units/ha ->	100 uph	150 uph	200 uph	250 uph	300 uph	350 uph	450 uph	625 uph	
Build costs ->	£1554 per sqm	£1554 per sqm	£2087 per sqm	£2227 per sqm	£2584 per sqm	£2871 per sqm	£3261 per sqm	£3409 per sqm	
Sales value									Sales value
psm									psm
£3,444	1,890,550	2,582,289	- 6,698,054	- 16,086,822	- 27,355,649	- 44,029,219	- 70,721,814	- 109,532,279	£3,444
£4,198	4,507,484	6,477,915	- 1,426,414	- 9,517,737	- 19,472,747	- 34,893,439	- 59,163,899	- 93,518,251	£4,198
£4,951	7,209,655	10,478,977	3,870,851	- 2,795,061	- 11,418,674	- 25,559,282	- 47,405,207	- 77,226,037	£4,951
£5,705	9,979,082		9,230,838	3,958,153		- 16,026,748	- 35,445,738	- 60,655,637	£5,705
£6,458	12,574,567	18,445,321	14,290,924	10,294,923	4,478,390	- 6,901,217	- 23,887,823	- 44,641,609	£6,458
£7,212	15,254,590		19,440,857	16,752,162	12,264,873	2,249,261	- 12,129,131	- 28,349,395	£7,212
£7,965	18,019,152	26,533,918	24,719,288	23,308,323	20,152,051	11,491,594	- 345,312	- 11,896,840	£7,965
£8,719	20,614,637	30,372,219	29,696,964	29,539,733	27,651,653	20,250,807	10,907,292	3,652,027	£8,719
£9,472	23,210,121	34,210,521	34,674,642	35,715,658	35,129,352	28,966,149	22,072,414	19,012,566	£9,472
£10,226	25,805,606	38,048,822	39,652,319	41,891,583	42,587,877	37,628,173	33,162,650	34,267,057	£10,226
£10,979	28,570,167	42,137,161	44,883,701	48,389,361	50,320,840	46,654,505	44,557,575	49,950,217	£10,979
£11,733	31,165,652	45,975,462	49,830,933	54,538,249	57,731,950	55,234,795	55,527,072	65,003,552	£11,733
£12,486	33,761,136		54,778,167	60,671,089	65,143,060	63,815,086	66,480,580	79,997,767	£12,486
£13.240	36.356.621	53.652.064	59.725.399	66.803.930	72.532.263	72.395.376	77.347.465	94.977.248	£13,240

Aff Hsg	25%
% SR	60%
% SO	40%
S106 (private)	£1,500 per unit
S106 (affordable)	£1,500 per unit
CSH (% uplift on Private	0%
CSH (% uplift on AH)	0%
Grant	Yes
Developer's profi	20%

RLVs less existing use value	£15,620,000 per hectare	Office
	£6,323,887 per acre	

Density - units/ha ->	100 uph	150 uph	200 uph	250 uph	300 uph	350 uph	450 uph	625 uph			Value ranges	
Build costs->	£1554 per sqm	£1554 per sqm	£2087 per sqm	£2227 per sqm	£2584 per sqm	£2871 per sqm	£3261 per sqm	£3409 per sqm		Current	Inflated	Inflated
Sales value Eper sq m	•	,	,			,			Sales value £per sq m		(10% real growth)	(25% real growth)
£3,444	8	8	8	8	8	8	8	8	£3,444	<u> </u>		
£4,198	8	8	8	8	8	8	8	8	£4,198		1	
£4,951	8	8	8	8	8	8	8	8	£4,951			
£5,705	8	8	8	8	8	8	8	8	£5,705			
£6,458	8	8	8	8	8	8	8	8	£6,458			T
£7,212	8	0	0	8	8	8	8	8	£7,212			
£7,965	8	8	0	8	0	8	8	8	£7,965			
£8,719	©	8	(9)	8	0	8	8	8	£8,719			
£9,472	©	8	(3)	8	0	8	8	(6)	£9,472			
£10,226	(3)	8	0	9	0	0	8	(9)	£10,226	V		
£10,979	(3)	8	©		0	<u>©</u>	(3)	9	£10,979		V	
£11,733	0	(6)	<u>©</u>	(6)	0	0	(6)	0)	£11,733			-
£12,486	<u> </u>	8	<u>©</u>	(6)	0	0	0	9	£12,486			
£13,240	8	<u>(3)</u>	8	8	8	8	<u> </u>	8	£13,240			V

RLVs less existing use value	£11,620,000 per hectare	Industrial/Storage/Distribution
	£4,704,453 per acre	

Density -									1			
units/ha ->	100 uph	150 uph	200 uph	250 uph	300 uph	350 uph	450 uph	625 uph			Value ranges	
Build costs ->	£1554 per sqm	£1554 per sqm	£2087 per sqm	£2227 per sqm	£2584 per sqm	£2871 per sqm	£3261 per sqm	£3409 per sqm		Current	Inflated	Inflated
Sales value									Sales value		(10% real growth)	(25% real grow
per sq m									per sq m			
£3,444	8	8	8	8	8	8	8	8	£3,444	A		
£4,198	8	8	8	8	8	8	8	8	£4,198			
£4,951	8	8	8	8	8	8	8	8	£4,951			A
£5,705	8	(9)	8	8	8	8	8	8	£5,705			
£6,458	8	(9)	<u>©</u>	8	8	8	8	8	£6,458			
£7,212	8	©	<u>©</u>	8	8	8	8	8	£7,212			
£7,965	8	<u>©</u>	<u>©</u>	8	(3)	8	8	8	£7,965			
£8,719	8	3	<u>©</u>	8	(3)	©	8	8	£8,719			
£9,472	8	3	<u> </u>	8	(3)	©	(3)	8	£9,472			
£10,226	(3)	<u> </u>	(9)	<u> </u>	(9)	(3)	(3)	©	£10,226	▼		
£10,979	<u>©</u>	8	0	<u>(9)</u>	0	9	((£10,979		1	
£11,733	©	0	0	<u> </u>	0	0	0	8	£11,733			
£12,486	9	0	0	0	0	<u> </u>	0	<u>©</u>	£12,486			
£13.240	<u> </u>	(8)	(8)	(0)	(3)	(3)	(0)	(8)	£13 240			V

RLVs less exist	ting use value			£6,000,000 £2,429,150	per hectare per acre		Car Parking sit	tes etc				
Density - units/ha ->	100 uph	150 uph	200 uph	250 uph	300 uph	350 uph	450 uph	625 uph			Value ranges	Inflated
Build costs -> Sales value £per sq m	£1554 per sqn	£1554 per sqm	£2087 per sqm	£2227 per sqm	£2584 per sqm	£2871 per sqm	£3261 per sqm		Sales value £per sq m	Current	(10% real growth)	(25% real growth)
£3,444	8	8	8	8	8	8	8	8	£3,444	A		
£4,198	8	8	8	8	8	8	8	8	£4,198		A	
£4,951	8	0	8	8	8	8	8	⊗	£4,951			A
£5,705	8	0	0	8	8	8	8	⊗	£5,705			
£6,458	8	0	0	0	8	8	8	⊗	£6,458			1
£7,212	0	0	0	0	0	8	8	⊗	£7,212			
£7,965	0	9	0	0	0	0	8	8	£7,965			
£8,719	©	9	0	0	0	0	(8	£8,719			
£9,472	©	9	0	0	9	0	<u> </u>	8	£9,472			
£10,226	8	(8)	0	0	0	0	(0)	0	£10,226	V		
£10,979	(8)	9	0	G	0	<u> </u>	0	8	£10,979		V	
£11,733	(8)	9	<u> </u>	G	0	9	0	0	£11,733			
£12,486	8	9	9	0	0	9	<u> </u>	C	£12,486			
£13,240	8	9	0	0	0	9	<u> </u>	©	£13,240			V

RLVs less existing use value	£4,000,000 per hectare	Community sites/backlands
	£1,619,433 per acre	

Density - units/ha ->	100 uph	150 uph	200 uph	250 uph	300 uph	350 uph	450 uph	625 uph			Value ranges	
Build costs ->						£2871 per sqm				Current	Inflated	Inflated
Sales value									Sales value		(10% real growth)	(25% real growth)
per sq m									per sq m			
£3,444	8	8	<u>®</u>	8	8	8	8	8	£3,444	A		
£4,198	8	8	8	8	8	8	8	8	£4,198			
£4,951	(3)	(3)	8	8	8	8	8	8	£4,951			A
£5,705	<u>©</u>	8	<u> </u>	8	8	8	8	8	£5,705			
£6,458	(0	G	(3)	8	8	8	8	£6,458			1
£7,212	<u>(0)</u>	0	G	<u>()</u>	0	8	8	8	£7,212			
£7,965	8	8	<u>G</u>	8	0	0	8	8	£7,965			
£8,719	8	8	<u>()</u>	8	0	0	8	8	£8,719			
£9,472	8	8	0	8	0	0	(3)	0	£9,472			
£10,226	©	8	0	8	0	0	(3)	0	£10,226	V		
£10,979	(8	0		0	0	(3)	(£10,979		V	
£11,733	<u>©</u>	8	9	<u> </u>	0	0	0	8	£11,733			
£12,486	<u>©</u>	8	<u> </u>	9	8	8	3	(3)	£12,486			V
£13,240	(0	<u>G</u>		0	0	(8)	8	£13,240	-		V

MODEL	88								_
Density - units/ha ->	100 uph	150 uph	200 uph	250 uph	300 uph	350 uph	450 uph	625 uph	
unitorna >	100 upii	100 0011	200 0011	E00 opii	000 001	000 upii	400 0011	OLO OPII	
Build costs ->	£1554 per sqm	£1554 per sqm	£2087 per sqm	£2227 per sqm	£2584 per sqm	£2871 per sqm	£3261 per sqm	£3409 per sqm	
Sales value									Sales value
per sm									per sm
£3,444	2,025,834	2,786,199		- 15,678,236	- 26,840,029	- 43,401,493	- 69,869,706	- 108,306,321	£3,444
£4,198	4,642,769	6,681,826	- 1,111,731	- 9,109,151	- 18,957,127	- 34,265,713	- 58,311,790	- 92,292,293	£4,198
£4,951	7,344,940	10,679,893	4,181,035	- 2,392,171	- 10,903,055	- 24,931,556	- 46,553,098	- 76,000,079	£4,951
£5,705	10,112,482	14,788,710	9,536,518	4,355,341	- 2,716,860	- 15,399,022	- 34,593,629	- 59,429,679	£5,705
£6,458	12,707,966	18,646,237	14,592,093	10,686,402	4,979,625	- 6,282,153	- 23,035,714	- 43,415,651	£6,458
£7,212	15,387,989	22,629,410	19,742,026	17,137,926	12,758,905	2,859,656	- 11,285,151	- 27,123,436	£7,212
£7,965	18,152,551	26,732,290	25,015,942	23,694,087	20,646,082	12,093,306	495,160	- 10,703,577	£7,965
£8,719	20,748,036	30,570,591	29,993,620	29,919,777	28,138,473	20,852,520	11,736,113	4,845,290	£8,719
£9,472	23,343,520	34,408,893	34,971,297	36,095,701	35,616,172	29,559,171	22,889,571	20,189,455	£9,472
£10,226	25,939,005	38,247,193	39,948,974	42,271,625	43,067,477	38,221,194	33,979,809	35,427,552	£10,226
£10,979	28,703,567	42,335,533	45,175,836	48,769,404	50,800,440	47,238,825	45,363,057	51,110,712	£10,979
£11,733	31,299,051	46,173,833	50,123,069	54,912,564	58,211,549	55,819,116	56,332,552	66,147,635	£11,733
£12,486	33,894,536	50,012,135	55,070,302	61,045,404	65,622,659	64,399,407	67,274,371	81,141,850	£12,486
£13,240	36,490,020	53,850,436	60,017,534	67,178,245	73,004,635	72,979,698	78,141,256	96,104,901	£13,240
Private floor area	5,730	8,595	11.460	14.325	17,190	20.055	25,785	35,813	

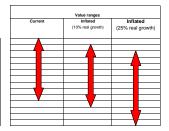
Aff Hsg	25%
% SR	50%
% SO	50%
S106 (private)	£1,500 per unit
S106 (affordable)	£1,500 per unit
CSH (uplift p.u. on PD)	Level 4
CSH (p.u. uplift on AH)	Level 4
Grant	Yes
Developer's profit	20%
CIL (per sqm)*	£250

RLVs less existing use value £15,620,000 per hectare 0 65,323,887 per acre 1 lncl premium to landowner 51,8744,000 per hectare

		inci premium o	landowner	£10,744,000	per nectare							
Density -												
units/ha ->	100 uph	150 uph	200 uph	250 uph	300 uph	350 uph	450 uph	625 uph			Value ranges	
Build costs ->	£1554 per sqm	£1554 per sqm	£2087 per sqm	£2227 per sqm	£2584 per sqm	£2871 per sqm	£3261 per sqm	£3409 per sqm		Current	Inflated	Inflated
Sales value									Sales value		(10% real growth)	(25% real growth)
per sq m									per sq m			
£3,444	- 16,718,166	- 15,957,801	- 25,122,875	- 34,422,236	- 45,584,029	- 62,145,493	- 88,613,706	- 127,050,321	£3,444			
£4,198	- 14,101,231	- 12,062,174	- 19,855,731	- 27,853,151	- 37,701,127	- 53,009,713	- 77,055,790	- 111,036,293	£4,198			
£4,951	- 11,399,060	- 8,064,107	- 14,562,965	- 21,136,171	- 29,647,055	- 43,675,556	- 65,297,098	- 94,744,079	£4,951			
£5,705	- 8,631,518	- 3,955,290	- 9,207,482	- 14,388,659	- 21,460,860	- 34,143,022	- 53,337,629	- 78,173,679	£5,705			
£6,458	- 6,036,034	- 97,763	- 4,151,907	- 8,057,598	- 13,764,375	- 25,026,153	- 41,779,714	- 62,159,651	£6,458			1 1
£7,212	- 3,356,011	3,885,410	998,026	- 1,606,074	- 5,985,095	- 15,884,344	- 30,029,151	- 45,867,436	£7,212			
£7,965	- 591,449	7,988,290	6,271,942	4,950,087	1,902,082	- 6,650,694	- 18,248,840	- 29,447,577	£7,965			
£8,719	2,004,036	11,826,591	11,249,620	11,175,777	9,394,473	2,108,520	- 7,007,887	- 13,898,710	£8,719			
£9,472	4,599,520	15,664,893	16,227,297	17,351,701	16,872,172	10,815,171	4,145,571	1,445,455	£9,472			
£10,226	7,195,005	19,503,193	21,204,974	23,527,625	24,323,477	19,477,194	15,235,809	16,683,552	£10,226			
£10,979	9,959,567	23,591,533	26,431,836	30,025,404	32,056,440	28,494,825	26,619,057	32,366,712	£10,979			
£11,733	12,555,051	27,429,833	31,379,069	36,168,564	39,467,549	37,075,116	37,588,552	47,403,635	£11,733			7 7
£12,486	15,150,536	31,268,135	36,326,302	42,301,404	46,878,659	45,655,407	48,530,371	62,397,850	£12,486			I 🔻
£13,240	17,746,020	35,106,436	41,273,534	48,434,245	54,260,635	54,235,698	59,397,256	77,360,901	£13,240			V

RLVs less existing use value £11,620,000 per hectare £4,704,453 per acre lncl premium to landowner £4,704,453 per acre

Deneite									1
Density - units/ha ->	100 uph	150 uph	200 uph	250 uph	300 uph	350 uph	450 uph	625 uph	
Build costs ->	£1554 per sqm	£1554 per sqm	£2087 per sqm	£2227 per sqm	£2584 per sqm	£2871 per sqm	£3261 per sqm	£3409 per sqm	i
Sales value									Sales value
per sq m									per sq m
£3,444	- 11,918,166	- 11,157,801	- 20,322,875	- 29,622,236	- 40,784,029	- 57,345,493	- 83,813,706	- 122,250,321	£3,44
£4,198	- 9,301,231	- 7,262,174	- 15,055,731	- 23,053,151	- 32,901,127	- 48,209,713	- 72,255,790	- 106,236,293	£4,19
£4,951	- 6,599,060	- 3,264,107	- 9,762,965	- 16,336,171	- 24,847,055	- 38,875,556	- 60,497,098	- 89,944,079	£4,95
£5,705	- 3,831,518	844,710	- 4,407,482	- 9,588,659	- 16,660,860	- 29,343,022	- 48,537,629	- 73,373,679	£5,70
£6,458	- 1,236,034	4,702,237	648,093	- 3,257,598	- 8,964,375	- 20,226,153	- 36,979,714	- 57,359,651	£6,45
£7,212	1,443,989	8,685,410	5,798,026	3,193,926	- 1,185,095	- 11,084,344	- 25,229,151	- 41,067,436	£7,21
£7,965	4,208,551	12,788,290	11,071,942	9,750,087	6,702,082	- 1,850,694	- 13,448,840	- 24,647,577	£7,96
£8,719	6,804,036	16,626,591	16,049,620	15,975,777	14,194,473	6,908,520	- 2,207,887	- 9,098,710	£8,71
£9,472	9,399,520	20,464,893	21,027,297	22,151,701	21,672,172	15,615,171	8,945,571	6,245,455	£9,47
£10,226	11,995,005	24,303,193	26,004,974	28,327,625	29,123,477	24,277,194	20,035,809	21,483,552	£10,22
£10,979	14,759,567	28,391,533	31,231,836	34,825,404	36,856,440	33,294,825	31,419,057	37,166,712	£10,97
£11,733	17,355,051	32,229,833	36,179,069	40,968,564	44,267,549	41,875,116	42,388,552	52,203,635	£11,73
£12,486	19,950,536	36,068,135	41,126,302	47,101,404	51,678,659	50,455,407	53,330,371	67,197,850	£12,48
£13,240	22,546,020	39,906,436	46,073,534	53,234,245	59,060,635	59,035,698	64,197,256	82,160,901	£13,24



RLVs less existing use value £5,000,000 per hectare £2,429,150 per acre lncl premium to landowner £2,720,000 per hectare

Density - units/ha ->	100 uph	150 uph	200 uph	250 uph	300 uph	350 uph	450 uph	625 uph			Value ranges	
Build costs ->	£1554 per sqm									Current	Inflated	Inflated
Sales value									Sales value		(10% real growth)	(25% real growth)
per sq m									per sq m			
£3,444	- 5,174,166	- 4,413,801	- 13,578,875	- 22,878,236	- 34,040,029	- 50,601,493	- 77,069,706	- 115,506,321	£3,444	A		
£4,198	- 2,557,231	- 518,174	- 8,311,731	- 16,309,151	- 26,157,127	- 41,465,713	- 65,511,790	- 99,492,293	£4,198			
£4,951	144,940	3,479,893	- 3,018,965	- 9,592,171	- 18,103,055	- 32,131,556	- 53,753,098	- 83,200,079	£4,951			A
£5,705	2,912,482	7,588,710	2,336,518	- 2,844,659	- 9,916,860	- 22,599,022	- 41,793,629	- 66,629,679	£5,705			
£6,458	5,507,966	11,446,237	7,392,093	3,486,402	- 2,220,375	- 13,482,153	- 30,235,714	- 50,615,651	£6,458			1 1
£7,212	8,187,989	15,429,410	12,542,026	9,937,926	5,558,905	- 4,340,344	- 18,485,151	- 34,323,436	£7,212			
£7,965	10,952,551	19,532,290	17,815,942	16,494,087	13,446,082	4,893,306	- 6,704,840	- 17,903,577	£7,965			
£8,719	13,548,036	23,370,591	22,793,620	22,719,777	20,938,473	13,652,520	4,536,113	- 2,354,710	£8,719			
£9,472	16,143,520	27,208,893	27,771,297	28,895,701	28,416,172	22,359,171	15,689,571	12,989,455	£9,472			
£10,226	18,739,005	31,047,193	32,748,974	35,071,625	35,867,477	31,021,194	26,779,809	28,227,552	£10,226			
£10,979	21,503,567	35,135,533	37,975,836	41,569,404	43,600,440	40,038,825	38,163,057	43,910,712	£10,979			
£11,733	24,099,051	38,973,833	42,923,069	47,712,564	51,011,549	48,619,116	49,132,552	58,947,635	£11,733			
£12,486	26,694,536	42,812,135	47,870,302	53,845,404	58,422,659	57,199,407	60,074,371	73,941,850	£12,486			
£13,240	29,290,020	46,650,436	52,817,534	59,978,245	65,804,635	65,779,698	70,941,256	88,904,901	£13,240			V

Density - units/ha ->	100 uph	150 uph	200 uph	250 uph	300 uph	350 uph	450 uph	625 uph				
											Value ranges	
Build costs ->	£1554 per sqm	£1554 per sqm	£2087 per sqm	£2227 per sqm	£2584 per sqm	£28/1 per sqm	£3261 per sqm	£3409 per sqm		Current	Inflated	Inflated
Sales value									Sales value		(10% real growth)	(25% real growth)
£per sq m									£per sq m			
£3,444	- 2,774,166	- 2,013,801	- 11,178,875	- 20,478,236	- 31,640,029	- 48,201,493	- 74,669,706	- 113,106,321	£3,444			
£4,198	- 157,231	1,881,826	- 5,911,731	- 13,909,151	- 23,757,127	- 39,065,713	- 63,111,790	- 97,092,293	£4,198	_	I 🔺	
£4,951	2,544,940	5,879,893	- 618,965	- 7,192,171	- 15,703,055	- 29,731,556	- 51,353,098	- 80,800,079	£4,951			A
£5,705	5,312,482	9,988,710	4,736,518	- 444,659	- 7,516,860	- 20,199,022	- 39,393,629	- 64,229,679	£5,705			
£6,458	7,907,966	13,846,237	9,792,093	5,886,402	179,625	- 11,082,153	- 27,835,714	- 48,215,651	£6,458			1 1
£7,212	10,587,989	17,829,410	14,942,026	12,337,926	7,958,905	- 1,940,344	- 16,085,151	- 31,923,436	£7,212			
£7,965	13,352,551	21,932,290	20,215,942	18,894,087	15,846,082	7,293,306	- 4,304,840	- 15,503,577	£7,965			
£8,719	15,948,036	25,770,591	25,193,620	25,119,777	23,338,473	16,052,520	6,936,113	45,290	£8,719			
£9,472	18,543,520	29,608,893	30,171,297	31,295,701	30,816,172	24,759,171	18,089,571	15,389,455	£9,472			
£10,226	21,139,005	33,447,193	35,148,974	37,471,625	38,267,477	33,421,194	29,179,809	30,627,552	£10,226	V		
£10,979	23,903,567	37,535,533	40,375,836	43,969,404	46,000,440	42,438,825	40,563,057	46,310,712	£10,979		V	
£11,733	26,499,051	41,373,833	45,323,069	50,112,564	53,411,549	51,019,116	51,532,552	61,347,635	£11,733			
£12,486	29,094,536	45,212,135	50,270,302	56,245,404	60,822,659	59,599,407	62,474,371	76,341,850	£12,486			
£13,240	31,690,020	49,050,436	55,217,534	62,378,245	68,204,635	68,179,698	73,341,256	91,304,901	£13,240			V

ODEL	•								
Density -									Ì
units/ha ->	100 uph	150 uph	200 uph	250 uph	300 uph	350 uph	450 uph	625 uph	
Build costs ->	£1554 per sqm	£1554 per sqm	£2087 per sqm	£2227 per sqm	£2584 per sqm	£2871 per sqm	£3261 per sqm	£3409 per sqm	
Sales value									Sales value
psm									psm
£3,444	2,025,834	2,786,199	- 6,378,875	- 15,678,236	- 26,840,029	- 43,401,493	- 69,869,706	- 108,306,321	£3,444
£4,198	4,642,769	6,681,826	- 1,111,731	- 9,109,151	- 18,957,127	- 34,265,713	- 58,311,790	- 92,292,293	£4,198
£4,951	7,344,940	10,679,893	4,181,035	- 2,392,171	- 10,903,055	- 24,931,556	- 46,553,098	- 76,000,079	£4,951
£5,705	10,112,482	14,788,710	9,536,518	4,355,341	- 2,716,860	- 15,399,022	- 34,593,629	- 59,429,679	£5,705
£6,458	12,707,966	18,646,237	14,592,093	10,686,402	4,979,625	- 6,282,153	- 23,035,714	- 43,415,651	£6,458
£7,212	15,387,989	22,629,410	19,742,026	17,137,926	12,758,905	2,859,656	- 11,285,151	- 27,123,436	£7,212
£7,965	18,152,551	26,732,290	25,015,942	23,694,087	20,646,082	12,093,306	495,160	- 10,703,577	£7,965
£8,719	20,748,036	30,570,591	29,993,620	29,919,777	28,138,473	20,852,520	11,736,113	4,845,290	£8,719
£9,472	23,343,520	34,408,893	34,971,297	36,095,701	35,616,172	29,559,171	22,889,571	20,189,455	£9,472
£10,226	25,939,005	38,247,193	39,948,974	42,271,625	43,067,477	38,221,194	33,979,809	35,427,552	£10,226
£10,979	28,703,567	42,335,533	45,175,836	48,769,404	50,800,440	47,238,825	45,363,057	51,110,712	£10,979
£11,733	31,299,051	46,173,833	50,123,069	54,912,564	58,211,549	55,819,116	56,332,552	66,147,635	£11,733
£12,486	33,894,536	50,012,135	55,070,302	61,045,404	65,622,659	64,399,407	67,274,371	81,141,850	£12,486
£13,240	36,490,020	53,850,436	60,017,534	67,178,245	73,004,635	72,979,698	78,141,256	96,104,901	£13,240

Aff Hsg	25%
% SR	50%
% SO	50%
S106 (private)	£1,500 per unit
S106 (affordable)	£1,500 per unit
CSH (% uplift on Private	0%
CSH (% uplift on AH)	0%
Grant	Yes
Developer's profi	20%

RLVs less existing use value	£15,620,000 per hectare	Office
	£6,323,887 per acre	

Density - units/ha ->	100 uph	150 uph	200 uph	250 uph	300 uph	350 uph	450 uph	625 uph			Value ranges	
Build costs->	£1554 per sqm									Current	Inflated	Inflated
Sales value									Sales value		(10% real growth)	(25% real growth)
£per sq m									£per sq m			
£3,444	8	8	8	8	8	8	8	8	£3,444	A		
£4,198	8	8	8	8	8	8	8	8	£4,198		A	
£4,951	8	8	8	8	8	8	8	8	£4,951			
£5,705	8	8	8	8	8	8	8	8	£5,705			
£6,458	8	8	8	8	8	8	8	8	£6,458			T
£7,212	8	(0)	0	8	8	8	8	8	£7,212			
£7,965	8	8	0	8	0	8	8	8	£7,965			
£8,719	9	8	(9)	8	0	0	8	8	£8,719			
£9,472	0	0	0	<u> </u>	0	0	<u> </u>	9	£9,472			
£10,226	<u> </u>	3	©	<u> </u>	(9)	(3)	3	(3)	£10,226	V		
£10,979	8	9	9	9	9	9	3	9	£10,979		V	
£11,733	<u> </u>	<u>(0)</u>	<u>©</u>	<u>(9)</u>	0	9	0	9	£11,733			-
£12,486	(9)	8	<u>©</u>	<u>(8)</u>	9	8	8	(3)	£12,486			
£13,240	8	8	8	8	8	0	8	8	£13,240			V

RLVs less existing use value	£11,620,000 per hectare	Industrial/Storage/Distribution
	£4,704,453 per acre	

Density -												
units/ha ->	100 uph	150 uph	200 uph	250 uph	300 uph	350 uph	450 uph	625 uph			Value ranges	
Build costs ->	£1554 per sqm	£1554 per sqm	£2087 per sqm	£2227 per sqm	£2584 per sqm	£2871 per sqm	£3261 per sqm	£3409 per sqm		Current	Inflated	Inflated
Sales value									Sales value		(10% real growth)	(25% real growth
per sq m									per sq m	_		
£3,444	8	8	8	8	8	8	8	⊗	£3,444	A		
£4,198	8	8	8	8	8	8	8	8	£4,198		A	
£4,951	8	8	8	8	8	8	8	8	£4,951			A
£5,705	8	(8)	8	8	8	8	8	8	£5,705			
£6,458	8	(8)	(3)	8	8	8	8	8	£6,458			T
£7,212	0	(8)	(3)	0	8	8	8	⊗	£7,212			
£7,965	0	0	(3)	0	0	8	8	⊗	£7,965			
£8,719	0	0	0	0	0	0	8	⊗	£8,719			
£9,472	8	8	8	3	©	©	8	8	£9,472			
£10,226	8	8	8	8	8	8	8	8	£10,226	V		
£10,979	<u>©</u>	8	©	(3)	<u>©</u>	(5)	<u> </u>	©	£10,979		▼	
£11,733	(9)	9	0	0	9	9	8	<u>©</u>	£11,733			
£12,486	(9)	9	<u>©</u>	8	<u>©</u>	8	8	©	£12,486			
£13,240	8	8	8	8	8	8	8	8	£13,240			V

RLVs less existing use value	£6,000,000 per hectare £2,429,150 per acre	Car Parking sites etc
	. , .,	

Density - units/ha ->	100 uph	150 uph	200 uph	250 uph	300 uph	350 uph	450 uph	625 uph			Value ranges	
Build costs ->						£2871 per sqm				Current	Inflated	Inflated
Sales value £per sq m									Sales value £per sq m		(10% real growth)	(25% real growth)
£3,444	8	8	8	8	8	8	8	8	£3,444	A		
£4,198	8	8	8	8	8	8	8	⊗	£4,198		A	
£4,951	8	(3)	8	8	8	8	8	⊗	£4,951			A
£5,705	8	8	8	8	8	8	8	®	£5,705			
£6,458	8	<u> </u>	8	8	8	8	8	8	£6,458			1
£7,212	8	<u> </u>	8	<u> </u>	(3)	8	8	8	£7,212			
£7,965	8	<u>(3)</u>	(6)	<u> </u>	(3)	(9)	8	8	£7,965			
£8,719	8	(9)	(8)	(9)	(3)	(9)	(8)	8	£8,719			
£9,472	8	(9)	(8)	(4)	(9)	(9)	(8)	8	£9,472			
£10,226	8	8	8	<u> </u>	©	(3)	8	0	£10,226	V		
£10,979	8	<u>(8)</u>	8	<u> </u>	<u>(8)</u>	<u> </u>	8	8	£10,979		V	
£11,733	8	<u>(3)</u>	8	8	<u>©</u>	8	8	8	£11,733		,	
£12,486	8	<u>(3)</u>	8	8	<u>(8)</u>	8	8	8	£12,486			
£13,240	(8)	<u> </u>	9	9	0	8	(3)	9	£13,240			V

RLVs less existing use value	£4,000,000 per hectare	Community sites/backlands
	£1,619,433 per acre	

Density - units/ha ->	100 uph	150 uph	200 uph	250 uph	300 uph	350 uph	450 uph	625 uph			Value ranges	
Build costs ->		£1554 per sqm								Current	Inflated	Inflated
Sales value									Sales value		(10% real growth)	(25% real growth)
per sq m									per sq m			
£3,444	8	8	8	8	8	8	8	8	£3,444	A		
£4,198	8	8	8	8	8	8	8	8	£4,198		A	
£4,951	(5)	(3)	8	8	8	8	8	8	£4,951			
£5,705	<u>©</u>	<u>©</u>	<u>©</u>	8	8	8	8	8	£5,705			
£6,458	8	0	8	0	0	8	8	8	£6,458			T
£7,212	8	0	8	0	0	8	8	8	£7,212			
£7,965	8	8	8	0	0	0	8	8	£7,965			
£8,719	8	8	(3)	©	©	8	(2)	©	£8,719			
£9,472	8	8	(3)	9	0	8	③	0	£9,472			
£10,226	8	©	8	9	8	8	(3)	©	£10,226	V		
£10,979	(5)	(3)	8	8	(2)	(3)	<u>©</u>	(3)	£10,979		▼	
£11,733	(8)	8	<u> </u>	9	9	0	0	9	£11,733			
£12,486	©	8	(3)	8	(9)	8	3	(3)	£12,486			
£13,240	8	8	(2)	8	(9)	8		(3)	£13,240			V

	ting use value			£15.620.000			Office		
rivate floor area	5,119	7,678	10,238	12,797	15,356	17,916	23,035	31,993	
£13,240	33,533,976	49,485,113	54,447,916	60,288,124	64,730,718	63,377,767	66,044,048	79,515,619	£13,24
£12,486	31,128,395	45,927,648	49,862,655	54,604,003	57,861,855	55,425,268	55,904,047	65,618,480	£12,48i
£11,733	28,722,813	42,370,182	45,277,395	48,919,882	50,992,991	47,472,768	45,737,152	51,694,889	£11,73
£10,979	26,317,231	38,812,716	40,683,318	43,196,004	44,124,128	39,475,962	35,562,042	37,647,266	£10,979
£10,226	23,754,943	35,023,508	35,829,414	37,173,647	36,936,882	31,099,054	24,926,126	23,070,323	£10,22
£9,472	21,349,362	31,466,042	31,215,937	31,449,594	30,006,299	23,056,217	14,623,477	8,851,216	£9,47
£8,719	18,943,780	27,908,577	26,602,460	25,700,692	23,075,718	14,937,886	4,216,277	- 5,507,313	£8,719
£7,965	16,538,199	24,351,112	21,977,016	19,925,208	16,087,029	6,777,829	- 6,295,759	- 20,052,622	£7,96
£7,212	13,975,910	20,543,075	17,082,671	13,829,459	8,770,850	- 1,816,303	- 17,300,051	- 35,410,621	£7,21
£6,458	11,491,976	16,851,338	12,306,000	7,839,127	1,522,393	- 10,383,386	- 28,198,399	- 50,510,789	£6,451
£5,705	9,086,394	13,276,053	7,605,616	1,941,198	- 5,663,508	- 18,850,732	- 38,910,660	- 65,353,124	£5,70
£4,951	6,517,338	9,467,864	2,623,747	- 4,351,127	- 13,286,939	- 27,685,802	- 49,995,095	- 80,711,122	£4,95
£4,198	4,012,876	5,755,876	- 2,299,973	- 10,598,222	- 20,751,722	- 36,337,009	- 60,893,442	- 95,811,290	£4,19
£3,444	1,587,414	2,145,280	- 7,199,927	- 16,686,668	- 28,057,858	- 44,804,355	- 71,605,703	- 110,653,625	£3,44
er sm									per sm
Sales value									Sales value
Build costs ->	£1554 per sam	£1554 per sqm	£2087 per sam	£2227 per sam	£2584 per sam	£2871 per sam	£3261 per sam	£3409 per sam	i
	100 000	100 0011		200 47					i
inits/ha ->	100 uph	150 uph	200 uph	250 uph	300 uph	350 uph	450 uph	625 uph	
IODEL ensity -	9								1

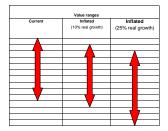
Aff Hsg	33%
% SR	60%
% SO	40%
S106 (private)	£1,500 per unit
S106 (affordable)	£1,500 per unit
CSH (uplift p.u. on PD)	Level 4
CSH (p.u. uplift on AH)	Level 4
Grant	No
Developer's profit	17%
CIL (per sqm)*	£250

RLVs less existing use value £15,820,000 per hectare Office £6,323,887 per acre Incl premium to landowner £18,744,000 per hectare

Density -	l		l			l		l		1				
units/ha ->	100 uph	150 uph	200 uph	250 uph	300 uph	350 uph	450 uph	625 uph			Value ra	nges		
Build costs ->	£1554 per sqm	£1554 per sqm	£2087 per sqm	£2227 per sqm	£2584 per sqm	£2871 per sqm	£3261 per sqm	£3409 per sqm		Current	Infla	ed	Infla	ted
Sales value									Sales value		(10% real	growth)	(25% rea	growth)
per sq m									per sq m					
£3,444	- 17,156,586	- 16,598,720	- 25,943,927	- 35,430,668	- 46,801,858	- 63,548,355	- 90,349,703	- 129,397,625	£3,444					
£4,198	- 14,731,124	- 12,988,124	- 21,043,973	- 29,342,222	- 39,495,722	- 55,081,009	- 79,637,442	- 114,555,290	£4,198					
£4,951	- 12,226,662	- 9,276,136	- 16,120,253	- 23,095,127	- 32,030,939	- 46,429,802	- 68,739,095	- 99,455,122	£4,951				/	
£5,705	- 9,657,606	- 5,467,947	- 11,138,384	- 16,802,802	- 24,407,508	- 37,594,732	- 57,654,660	- 84,097,124	£5,705				/	
£6,458	- 7,252,024	- 1,892,662	- 6,438,000	- 10,904,873	- 17,221,607	- 29,127,386	- 46,942,399	- 69,254,789	£6,458				4	_
£7,212	- 4,768,090	1,799,075	- 1,661,329	- 4,914,541	- 9,973,150	- 20,560,303	- 36,044,051	- 54,154,621	£7,212					
£7,965	- 2,205,801	5,607,112	3,233,016	1,181,208	- 2,656,971	- 11,966,171	- 25,039,759	- 38,796,622	£7,965					
£8,719	199,780	9,164,577	7,858,460	6,956,692	4,331,718	- 3,806,114	- 14,527,723	- 24,251,313	£8,719					
£9,472	2,605,362	12,722,042	12,471,937	12,705,594	11,262,299	4,312,217	- 4,120,523	- 9,892,784	£9,472					
£10,226	5,010,943	16,279,508	17,085,414	18,429,647	18,192,882	12,355,054	6,182,126	4,326,323	£10,226	V		7		
£10,979	7,573,231	20,068,716	21,939,318	24,452,004	25,380,128	20,731,962	16,818,042	18,903,266	£10,979		,			
£11,733	9,978,813	23,626,182	26,533,395	30,175,882	32,248,991	28,728,768	26,993,152	32,950,889	£11,733				-	5
£12,486	12,384,395	27,183,648	31,118,655	35,860,003	39,117,855	36,681,268	37,160,047	46,874,480	£12,486					7
£13.240	14,789,976	30.741.113	35.703.916	41.544.124	45.986.718	44.633.767	47.300.048	60.771.619	£13,240				1	

RLVs less existing use value £11,620,000 per hectare £4,704,453 per acre lncl premium to landowner £1,944,000 per hectare

Density -										1
units/ha ->		100 uph	150 uph	200 uph	250 uph	300 uph	350 uph	450 uph	625 uph	
Build costs	->	£1554 per sqm	£1554 per sqm	£2087 per sqm	£2227 per sqm	£2584 per sqm	£2871 per sqm	£3261 per sqm	£3409 per sqm	
Sales value			•	•	•		•			Sales value
per sq m										per sq m
£3,444		- 12,356,586	- 11,798,720	- 21,143,927	- 30,630,668	- 42,001,858	- 58,748,355	- 85,549,703	- 124,597,625	£3,444
£4,198		- 9,931,124	- 8,188,124	- 16,243,973	- 24,542,222	- 34,695,722	- 50,281,009	- 74,837,442	- 109,755,290	£4,198
£4,951		- 7,426,662	- 4,476,136	- 11,320,253	- 18,295,127	- 27,230,939	- 41,629,802	- 63,939,095	- 94,655,122	£4,951
£5,705		- 4,857,606	- 667,947	- 6,338,384	- 12,002,802	- 19,607,508	- 32,794,732	- 52,854,660	- 79,297,124	£5,705
£6,458		- 2,452,024	2,907,338	- 1,638,000	- 6,104,873	- 12,421,607	- 24,327,386	- 42,142,399	- 64,454,789	£6,458
£7,212		31,910	6,599,075	3,138,671	- 114,541	- 5,173,150	- 15,760,303	- 31,244,051	- 49,354,621	£7,212
£7,965		2,594,199	10,407,112	8,033,016	5,981,208	2,143,029	- 7,166,171	- 20,239,759	- 33,996,622	£7,965
£8,719		4,999,780	13,964,577	12,658,460	11,756,692	9,131,718	993,886	- 9,727,723	- 19,451,313	£8,719
£9,472		7,405,362	17,522,042	17,271,937	17,505,594	16,062,299	9,112,217	679,477	- 5,092,784	£9,472
£10,226		9,810,943	21,079,508	21,885,414	23,229,647	22,992,882	17,155,054	10,982,126	9,126,323	£10,226
£10,979		12,373,231	24,868,716	26,739,318	29,252,004	30,180,128	25,531,962	21,618,042	23,703,266	£10,979
£11,733		14,778,813	28,426,182	31,333,395	34,975,882	37,048,991	33,528,768	31,793,152	37,750,889	£11,733
£12,486		17,184,395	31,983,648	35,918,655	40,660,003	43,917,855	41,481,268	41,960,047	51,674,480	£12,486
£12 240		10 590 076	25 5/1 112	40 502 016	46 244 124	50 796 719	40 422 767	52 100 049	65 571 610	£12 240



RLVs less existing use value £5,000,000 per hectare £2,429,150 per acre lncl premium to landowner £2,720,000 per hectare

Density - units/ha ->	400	150 uph	000	250 uph	000	050	450	005				
	100 uph		200 uph		300 uph	350 uph	450 uph	625 uph	1		Value ranges	
Build costs ->	£1554 per sqm	£1554 per sqm	£2087 per sqm	£2227 per sqm	£2584 per sqm	£2871 per sqm	£3261 per sqm	£3409 per sqm		Current	Inflated	Inflated
Sales value									Sales value		(10% real growth)	(25% real growth)
per sq m									per sq m			
£3,444	- 5,612,586	- 5,054,720	- 14,399,927	- 23,886,668	- 35,257,858	- 52,004,355	- 78,805,703	- 117,853,625	£3,444	A		
£4,198	- 3,187,124	- 1,444,124	- 9,499,973	- 17,798,222	- 27,951,722	- 43,537,009	- 68,093,442	- 103,011,290	£4,198		A	
£4,951	- 682,662	2,267,864	- 4,576,253	- 11,551,127	- 20,486,939	- 34,885,802	- 57,195,095	- 87,911,122	£4,951			
£5,705	1,886,394	6,076,053	405,616	- 5,258,802	- 12,863,508	- 26,050,732	- 46,110,660	- 72,553,124	£5,705			
£6,458	4,291,976	9,651,338	5,106,000	639,127	- 5,677,607	- 17,583,386	- 35,398,399	- 57,710,789	£6,458			4
£7,212	6,775,910	13,343,075	9,882,671	6,629,459	1,570,850	- 9,016,303	- 24,500,051	- 42,610,621	£7,212			
£7,965	9,338,199	17,151,112	14,777,016	12,725,208	8,887,029	- 422,171	- 13,495,759	- 27,252,622	£7,965			
£8,719	11,743,780	20,708,577	19,402,460	18,500,692	15,875,718	7,737,886	- 2,983,723	- 12,707,313	£8,719			
£9,472	14,149,362	24,266,042	24,015,937	24,249,594	22,806,299	15,856,217	7,423,477	1,651,216	£9,472			
£10,226	16,554,943	27,823,508	28,629,414	29,973,647	29,736,882	23,899,054	17,726,126	15,870,323	£10,226	V		
£10,979	19,117,231	31,612,716	33,483,318	35,996,004	36,924,128	32,275,962	28,362,042	30,447,266	£10,979		V	
£11,733	21,522,813	35,170,182	38,077,395	41,719,882	43,792,991	40,272,768	38,537,152	44,494,889	£11,733			
£12,486	23,928,395	38,727,648	42,662,655	47,404,003	50,661,855	48,225,268	48,704,047	58,418,480	£12,486			
£13,240	26,333,976	42,285,113	47,247,916	53,088,124	57,530,718	56,177,767	58,844,048	72,315,619	£13,240			1

Density - units/ha ->	100 uph	150 uph	200 uph	250 uph	300 uph	350 uph	450 uph	625 uph				
											Value ranges	
Build costs ->	£1554 per sqm	£1554 per sqm	£2087 per sqm	£2227 per sqm	£2584 per sqm	£28/1 per sqm	£3261 per sqm	£3409 per sqm	J	Current	Inflated	Inflated
Sales value									Sales value		(10% real growth)	(25% real growth)
£per sq m									£per sq m			
£3,444	- 3,212,586	- 2,654,720	- 11,999,927	- 21,486,668	- 32,857,858	- 49,604,355	- 76,405,703	- 115,453,625	£3,444			
£4,198	- 787,124	955,876	- 7,099,973	- 15,398,222	- 25,551,722	- 41,137,009	- 65,693,442	- 100,611,290	£4,198			
£4,951	1,717,338	4,667,864	- 2,176,253	- 9,151,127	- 18,086,939	- 32,485,802	- 54,795,095	- 85,511,122	£4,951			A
£5,705	4,286,394	8,476,053	2,805,616	- 2,858,802	- 10,463,508	- 23,650,732	- 43,710,660	- 70,153,124	£5,705			
£6,458	6,691,976	12,051,338	7,506,000	3,039,127	- 3,277,607	- 15,183,386	- 32,998,399	- 55,310,789	£6,458			1
£7,212	9,175,910	15,743,075	12,282,671	9,029,459	3,970,850	- 6,616,303	- 22,100,051	- 40,210,621	£7,212			
£7,965	11,738,199	19,551,112	17,177,016	15,125,208	11,287,029	1,977,829	- 11,095,759	- 24,852,622	£7,965			
£8,719	14,143,780	23,108,577	21,802,460	20,900,692	18,275,718	10,137,886	- 583,723	- 10,307,313	£8,719			
£9,472	16,549,362	26,666,042	26,415,937	26,649,594	25,206,299	18,256,217	9,823,477	4,051,216	£9,472			
£10,226	18,954,943	30,223,508	31,029,414	32,373,647	32,136,882	26,299,054	20,126,126	18,270,323	£10,226	▼		
£10,979	21,517,231	34,012,716	35,883,318	38,396,004	39,324,128	34,675,962	30,762,042	32,847,266	£10,979			
£11,733	23,922,813	37,570,182	40,477,395	44,119,882	46,192,991	42,672,768	40,937,152	46,894,889	£11,733			
£12,486	26,328,395	41,127,648	45,062,655	49,804,003	53,061,855	50,625,268	51,104,047	60,818,480	£12,486			
£13,240	28,733,976	44,685,113	49,647,916	55,488,124	59,930,718	58,577,767	61,244,048	74,715,619	£13,240			V

Density -									1
units/ha ->	100 uph	150 uph	200 uph	250 uph	300 uph	350 uph	450 uph	625 uph	
Build costs ->	£1554 per sqm	£1554 per sqm	£2087 per sqm	£2227 per sqm	£2584 per sqm	£2871 per sqm	£3261 per sqm	£3409 per sqm	
Sales value									Sales value
psm									psm
£3,444	1,587,414	2,145,280	- 7,199,927	- 16,686,668	- 28,057,858	- 44,804,355	- 71,605,703	- 110,653,625	£3,444
£4,198	4,012,876	5,755,876	- 2,299,973	- 10,598,222	- 20,751,722	- 36,337,009	- 60,893,442	- 95,811,290	£4,198
£4,951	6,517,338	9,467,864	2,623,747	- 4,351,127	- 13,286,939	- 27,685,802	- 49,995,095	- 80,711,122	£4,951
£5,705	9,086,394	13,276,053	7,605,616	1,941,198	- 5,663,508	- 18,850,732	- 38,910,660	- 65,353,124	£5,705
£6,458	11,491,976	16,851,338	12,306,000	7,839,127	1,522,393	- 10,383,386	- 28,198,399	- 50,510,789	£6,458
£7,212	13,975,910	20,543,075	17,082,671	13,829,459	8,770,850	- 1,816,303	- 17,300,051	- 35,410,621	£7,212
£7,965	16,538,199	24,351,112	21,977,016	19,925,208	16,087,029	6,777,829	- 6,295,759	- 20,052,622	£7,965
£8,719	18,943,780	27,908,577	26,602,460	25,700,692	23,075,718	14,937,886	4,216,277	- 5,507,313	£8,719
£9,472	21,349,362	31,466,042	31,215,937	31,449,594	30,006,299	23,056,217	14,623,477	8,851,216	£9,472
£10,226	23,754,943	35,023,508	35,829,414	37,173,647	36,936,882	31,099,054	24,926,126	23,070,323	£10,226
£10,979	26,317,231	38,812,716	40,683,318	43,196,004	44,124,128	39,475,962	35,562,042	37,647,266	£10,979
£11,733	28,722,813	42,370,182	45,277,395	48,919,882	50,992,991	47,472,768	45,737,152	51,694,889	£11,733
£12,486	31,128,395	45,927,648	49,862,655	54,604,003	57,861,855	55,425,268	55,904,047	65,618,480	£12,486
£13,240	33,533,976	49,485,113	54,447,916	60,288,124	64,730,718	63,377,767	66,044,048	79,515,619	£13,240

Aff Hsg	33%
% SR	60%
% SO	40%
S106 (private)	£1,500 per unit
S106 (affordable)	£1,500 per unit
CSH (% uplift on Private	0%
CSH (% uplift on AH)	0%
Grant	No
Developer's profi	17%

RLVs less existing use value	£15,620,000 per hectare	Office
	£6,323,887 per acre	

Density - units/ha ->	100 uph	150 uph	200 uph	250 uph	300 uph	350 uph	450 uph	625 uph			Value ranges	
Build costs->	£1554 per sqm	£1554 per sqm		£2227 per sqm	£2584 per sqm	£2871 per sqm	£3261 per sqm	£3409 per sqm		Current	Inflated	Inflated
Sales value	,								Sales value		(10% real growth)	(25% real growth)
£per sq m									£per sq m			
£3,444	8	8	8	8	8	8	8	8	£3,444	A		
£4,198	8	8	8	8	8	8	8	8	£4,198		A	
£4,951	8	8	8	8	8	8	8	8	£4,951			
£5,705	8	8	8	8	8	8	8	8	£5,705			
£6,458	8	8	8	8	8	8	8	8	£6,458			
£7,212	8	8	8	8	8	8	8	8	£7,212			
£7,965	8	8	0	8	8	8	8	8	£7,965			
£8,719	9	8	(9)	8	0	8	8	8	£8,719			
£9,472	0	0	0	<u> </u>	0	0	8	8	£9,472			
£10,226	(5)	<u> </u>	8	<u> </u>	(3)	8	3	0	£10,226	V		
£10,979	8	9	9	9	9	9	3	9	£10,979		V	
£11,733	<u> </u>	<u>(0)</u>	<u>©</u>	<u>(9)</u>	0	9	0	9	£11,733			
£12,486	(9)	8	<u>©</u>	<u>(8)</u>	9	8	8	(3)	£12,486			
£13,240	8	8	8	8	8	0	8	8	£13,240			

RLVs less existing use value	£11,620,000 per hectare	Industrial/Storage/Distribution
	£4,704,453 per acre	

Density -									i e			
units/ha ->	100 uph	150 uph	200 uph	250 uph	300 uph	350 uph	450 uph	625 uph			Value ranges	
Build costs ->	£1554 per sqm	£1554 per sqm	£2087 per sqm	£2227 per sqm	£2584 per sqm	£2871 per sqm	£3261 per sqm	£3409 per sqm		Current	Inflated	Inflated
Sales value									Sales value		(10% real growth)	(25% real growth
per sq m									per sq m			
£3,444	8	8	8	8	8	8	8	8	£3,444			
£4,198	8	8	8	8	8	8	8	8	£4,198		A	
£4,951	8	8	8	8	8	8	8	8	£4,951			A
£5,705	8	8	8	8	8	8	8	8	£5,705			🔼
£6,458	8	0	8	8	8	8	8	8	£6,458			
£7,212	©	0	0	8	8	8	8	8	£7,212			
£7,965	©	0	0	0	0	8	8	8	£7,965			
£8,719	©	0	0	0	0	0	8	8	£8,719			
£9,472	©	0	0	9	0	0	8	8	£9,472			
£10,226	(3)	0	0	9	0	0	8	0	£10,226	V		
£10,979	0	0	0	(9)	0	0	(9)	<u>©</u>	£10,979		V	
£11,733	(3)	(0)	0	8	0	0	(6)	(9)	£11,733			-
£12,486	©	0	0	0	0	0	(8)	8	£12,486			
£13.240	(9)	(3)	(3)	(3)	(3)	(3)	(8)	(8)	£13.240			V

RLVs less existing use value	£6,000,000 per hectare £2,429,150 per acre	Car Parking sites etc

Density -												
units/ha ->	100 uph	150 uph	200 uph	250 uph	300 uph	350 uph	450 uph	625 uph			Value ranges	
Build costs ->	£1554 per sqm	£1554 per sqm	£2087 per sqm	£2227 per sqm	£2584 per sqm	£28/1 per sqm	£3261 per sqm	£3409 per sqm		Current	Inflated	Inflated
Sales value									Sales value		(10% real growth)	(25% real growth)
£per sq m									£per sq m			
£3,444	8	8	8	8	8	8	8	8	£3,444	<u> </u>		
£4,198	8	8	8	8	8	8	8	8	£4,198		A	
£4,951	8	0	8	8	8	8	8	⊗	£4,951			A
£5,705	8	©	0	8	8	8	8	8	£5,705			
£6,458	8	C	0	9	8	8	8	8	£6,458			1
£7,212	8	8	©	9	©	8	8	8	£7,212			
£7,965	8	8	©	<u> </u>	©	8	8	8	£7,965			
£8,719	8	8	<u> </u>	8	©	8	8	8	£8,719			
£9,472	8	8	(5)	8	(3)	8	<u>©</u>	8	£9,472			
£10,226	8	8	8	8	(8)	8	8	8	£10,226			
£10,979	8	8	©	<u> </u>	8	8	8	<u>©</u>	£10,979		V	
£11,733	8	8	©	<u> </u>	8	©	8	<u>©</u>	£11,733			
£12,486	8	8	<u>©</u>	©	8	8	8	8	£12,486			
£13,240	8	8	©	3	<u> </u>	©	8	8	£13,240			V

RLVs less existing use value	£4,000,000 per hectare	Community sites/backlands
	£1,619,433 per acre	

Density - units/ha ->	100 uph	150 uph	200 uph	250 uph	300 uph	350 uph	450 uph	625 uph			Value ranges	
Build costs ->						£2871 per sqm				Current	Inflated	Inflated
Sales value									Sales value		(10% real growth)	(25% real growth)
per sq m									per sq m			
£3,444	8	8	8	8	8	8	8	8	£3,444			
£4,198	8	©	8	8	8	8	8	8	£4,198		A	
£4,951	(3)	(3)	8	8	8	8	8	8	£4,951			A
£5,705	<u>©</u>	8	(3)	8	8	8	8	8	£5,705			
£6,458	<u>©</u>	8	(3)	9	8	8	8	8	£6,458			1
£7,212	<u> </u>	<u>©</u>	<u>©</u>	(3)	<u> </u>	8	8	8	£7,212			
£7,965	8	8	8	8	0	0	8	8	£7,965			
£8,719	8	8	8	8	0	0	8	8	£8,719			
£9,472	(3)	<u>©</u>	9	8	<u> </u>	(3)	<u>©</u>	©	£9,472			
£10,226	©	8	0	8	0	0	(3)	0	£10,226	V		
£10,979	(8	9		0	0	(3)	(£10,979		V	
£11,733	<u>©</u>	8	9	<u> </u>	0	0	0	8	£11,733			-
£12,486	0	8	0	0	0	9	9	<u>©</u>	£12,486			
£13,240	(0	0		0	0	(8)	0	£13,240			V

MODEL 10	0								
Density -									1
ınits/ha ->	100 uph	150 uph	200 uph	250 uph	300 uph	350 uph	450 uph	625 uph	
Build costs ->	£1554 per sqm	£1554 per sqm	£2087 per sqm	£2227 per sqm	£2584 per sqm	£2871 per sqm	£3261 per sqm	£3409 per sqm	il .
Sales value									Sales value
oer sm									per sm
£3,444	1,805,843	2,474,512		- 16,038,681	- 27,246,856	- 43,823,062	- 70,283,797	- 108,756,948	
£4,198	4,231,305	6,085,108	- 1,799,187	- 9,950,235	- 19,940,721	- 35,355,716	- 59,571,536	- 93,914,614	£4,198
£4,951	6,735,768	9,792,261	3,117,373	- 3,703,724	- 12,475,937	- 26,704,508	- 48,673,187	- 78,814,446	£4,951
£5,705	9,301,780	13,600,451	8,092,073	2,571,108	- 4,855,663	- 17,869,438	- 37,588,752	- 63,456,447	£5,705
£6,458	11,707,362	17,175,736	12,788,821	8,459,983	2,310,770	- 9,402,093	- 26,876,491	- 48,614,112	£6,458
£7,212	14,191,297	20,867,472	17,561,951	14,450,316	9,553,977	- 848,550	- 15,978,144	- 33,513,945	£7,212
£7,965	16,753,585	24,671,401	22,456,297	20,537,001	16,864,077	7,732,028	- 4,991,905	- 18,158,536	£7,965
£8,719	19,159,167	28,228,867	27,074,555	26,312,485	23,841,422	15,878,513	5,502,057	- 3,661,219	£8,719
£9,472	21,564,748	31,786,332	31,688,032	32,052,314	30,772,003	23,996,844	15,909,257	10,671,975	£9,472
£10,226	23,970,330	35,343,798	36,301,509	37,776,367	37,702,584	32,026,095	26,193,813	24,891,083	£10,226
£10,979	26,532,618	39,133,006	41,155,414	43,798,723	44,878,474	40,403,004	36,819,830	39,442,665	£10,979
£11,733	28,938,199	42,690,472	45,742,297	49,513,517	51,747,337	48,386,209	46,986,724	53,490,287	£11,733
£12,486	31,343,781	46,247,937	50,327,557	55,197,638	58,616,201	56,338,708	57,153,619	67,388,488	£12,486
£13,240	33,749,363	49,805,402	54,912,817	60,881,760	65,485,064	64,291,207	67,275,486	81,285,627	£13,240
Private floor area	5.119	7.678	10.238	12.797	15.356	17.916	23.035	31,993	

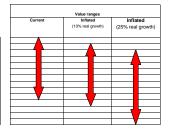
Aff Hsg	33%
% SR	50%
% SO	50%
S106 (private)	£1,500 per unit
S106 (affordable)	£1,500 per unit
CSH (uplift p.u. on PD)	Level 4
CSH (p.u. uplift on AH)	Level 4
Grant	No
Developer's profit	17%
CIL (per sqm)*	£250

Density -															
units/ha ->	100 uph	150 uph	200 uph	250 uph	300 uph	350 uph	450 uph	625 uph				Value r	anges		
Build costs ->	£1554 per sqm	£1554 per sqm	£2087 per sqm	£2227 per sqm	£2584 per sqm	£2871 per sqm	£3261 per sqm	£3409 per sqm	i	Curren	nt	Infla	rted	Infla	ated
Sales value									Sales value			(10% rea	growth)	(25% rea	al growth)
per sq m									per sq m						
£3,444	- 16,938,157	- 16,269,488	- 25,435,989	- 34,782,681	- 45,990,856	- 62,567,062	- 89,027,797	- 127,500,948	£3,444	A					
£4,198	- 14,512,695	- 12,658,892	- 20,543,187	- 28,694,235	- 38,684,721	- 54,099,716	- 78,315,536	- 112,658,614	£4,198		\	l .	<u> </u>		
£4,951	- 12,008,232	- 8,951,739	- 15,626,627	- 22,447,724	- 31,219,937	- 45,448,508	- 67,417,187	- 97,558,446	£4,951			1			\
£5,705	- 9,442,220	- 5,143,549	- 10,651,927	- 16,172,892	- 23,599,663	- 36,613,438	- 56,332,752	- 82,200,447	£5,705						1
£6,458	- 7,036,638	- 1,568,264	- 5,955,179	- 10,284,017	- 16,433,230	- 28,146,093	- 45,620,491	- 67,358,112	£6,458					4	_
£7,212	- 4,552,703	2,123,472	- 1,182,049	- 4,293,684	- 9,190,023	- 19,592,550	- 34,722,144	- 52,257,945	£7,212						
£7,965	- 1,990,415	5,927,401	3,712,297	1,793,001	- 1,879,923	- 11,011,972	- 23,735,905	- 36,902,536	£7,965						
£8,719	415,167	9,484,867	8,330,555	7,568,485	5,097,422	- 2,865,487	- 13,241,943	- 22,405,219	£8,719						
£9,472	2,820,748	13,042,332	12,944,032	13,308,314	12,028,003	5,252,844	- 2,834,743		£9,472	1	/				
£10,226	5,226,330	16,599,798	17,557,509	19,032,367	18,958,584	13,282,095	7,449,813	6,147,083	£10,226			1			
£10,979	7,788,618	20,389,006	22,411,414	25,054,723	26,134,474	21,659,004	18,075,830	20,698,665	£10,979				▼		
£11,733	10,194,199	23,946,472	26,998,297	30,769,517	33,003,337	29,642,209	28,242,724	34,746,287	£11,733						b
£12,486	12,599,781	27,503,937	31,583,557	36,453,638	39,872,201	37,594,708	38,409,619	48,644,488	£12,486						
£13,240	15,005,363	31,061,402	36,168,817	42,137,760	46,741,064	45,547,207	48,531,486	62,541,627	£13,240	1		1		1	7 —

RLVs less existing use value

E11,620,000 per hectare
E4,704,435 per acre
Incl premium to landowner
E1,944,000 per hectare
E3,944,000 per hectare

Density -									
units/ha ->	100 uph	150 uph	200 uph	250 uph	300 uph	350 uph	450 uph	625 uph	
Build costs ->	£1554 per sqm	£1554 per sqm	£2087 per sqm	£2227 per sqm	£2584 per sqm	£2871 per sqm	£3261 per sqm	£3409 per sqm	
Sales value	•	•	•	•	•	•	•	•	Sales value
per sq m									per sq m
£3,444	- 12,138,157	- 11,469,488	- 20,635,989	- 29,982,681	- 41,190,856	- 57,767,062	- 84,227,797	- 122,700,948	£3,444
£4,198	- 9,712,695	- 7,858,892	- 15,743,187	- 23,894,235	- 33,884,721	- 49,299,716	- 73,515,536	- 107,858,614	£4,198
£4,951	- 7,208,232	- 4,151,739	- 10,826,627	- 17,647,724	- 26,419,937	- 40,648,508	- 62,617,187	- 92,758,446	£4,951
£5,705	- 4,642,220	- 343,549	- 5,851,927	- 11,372,892	- 18,799,663	- 31,813,438	- 51,532,752	- 77,400,447	£5,705
£6,458	- 2,236,638	3,231,736	- 1,155,179	- 5,484,017	- 11,633,230	- 23,346,093	- 40,820,491	- 62,558,112	£6,458
£7,212	247,297	6,923,472	3,617,951	506,316	- 4,390,023	- 14,792,550	- 29,922,144	- 47,457,945	£7,212
£7,965	2,809,585	10,727,401	8,512,297	6,593,001	2,920,077	- 6,211,972	- 18,935,905	- 32,102,536	£7,965
£8,719	5,215,167	14,284,867	13,130,555	12,368,485	9,897,422	1,934,513	- 8,441,943	- 17,605,219	£8,719
£9,472	7,620,748	17,842,332	17,744,032	18,108,314	16,828,003	10,052,844	1,965,257	- 3,272,025	£9,472
£10,226	10,026,330	21,399,798	22,357,509	23,832,367	23,758,584	18,082,095	12,249,813	10,947,083	£10,226
£10,979	12,588,618	25,189,006	27,211,414	29,854,723	30,934,474	26,459,004	22,875,830	25,498,665	£10,979
£11,733	14,994,199	28,746,472	31,798,297	35,569,517	37,803,337	34,442,209	33,042,724	39,546,287	£11,733
£12,486	17,399,781	32,303,937	36,383,557	41,253,638	44,672,201	42,394,708	43,209,619	53,444,488	£12,486
£13,240	19,805,363	35,861,402	40,968,817	46,937,760	51,541,064	50,347,207	53,331,486	67,341,627	£13,240



RLVs less existing use value 25,000,000 per hectare 22,429,150 per acre 1ccl premium to landowner 27,200,000 per hectare 22,429,150 per acre

Density - units/ha ->	100 uph	150 uph	200 uph	250 uph	300 uph	350 uph	450 uph	625 uph			Value ranges	
Build costs ->	£1554 per sqm									Current	Inflated	Inflated
Sales value									Sales value		(10% real growth)	(25% real growth)
per sq m									per sq m			
£3,444	- 5,394,157	4,725,488	- 13,891,989	- 23,238,681	- 34,446,856	- 51,023,062	- 77,483,797	- 115,956,948	£3,444	A		
£4,198	- 2,968,695	1,114,892	- 8,999,187	- 17,150,235	- 27,140,721	- 42,555,716	- 66,771,536	- 101,114,614	£4,198			
£4,951	- 464,232	2,592,261	- 4,082,627	- 10,903,724	- 19,675,937	- 33,904,508	- 55,873,187	- 86,014,446	£4,951			A
£5,705	2,101,780	6,400,451	892,073	- 4,628,892	- 12,055,663	- 25,069,438	- 44,788,752	- 70,656,447	£5,705			
£6,458	4,507,362	9,975,736	5,588,821	1,259,983	- 4,889,230	- 16,602,093	- 34,076,491	- 55,814,112	£6,458			1 1
£7,212	6,991,297	13,667,472	10,361,951	7,250,316	2,353,977	- 8,048,550	- 23,178,144	- 40,713,945	£7,212			
£7,965	9,553,585	17,471,401	15,256,297	13,337,001	9,664,077	532,028	- 12,191,905	- 25,358,536	£7,965			
£8,719	11,959,167	21,028,867	19,874,555	19,112,485	16,641,422	8,678,513	- 1,697,943	- 10,861,219	£8,719			
£9,472	14,364,748	24,586,332	24,488,032	24,852,314	23,572,003	16,796,844	8,709,257	3,471,975	£9,472			
£10,226	16,770,330	28,143,798	29,101,509	30,576,367	30,502,584	24,826,095	18,993,813	17,691,083	£10,226			
£10,979	19,332,618	31,933,006	33,955,414	36,598,723	37,678,474	33,203,004	29,619,830	32,242,665	£10,979		V	
£11,733	21,738,199	35,490,472	38,542,297	42,313,517	44,547,337	41,186,209	39,786,724	46,290,287	£11,733			
£12,486	24,143,781	39,047,937	43,127,557	47,997,638	51,416,201	49,138,708	49,953,619	60,188,488	£12,486			
£13,240	26,549,363	42,605,402	47,712,817	53,681,760	58,285,064	57,091,207	60,075,486	74,085,627	£13,240			

Density - units/ha ->	100 umb	150 uph	200 uph	250 uph	300 uph	350 uph	450 uph	625 uph				
	100 uph								4		Value ranges	
Build costs ->	£1554 per sqm	£1554 per sqm	£2087 per sqm	£2227 per sqm	£2584 per sqm	£28/1 per sqm	£3261 per sqm	£3409 per sqm		Current	Inflated	Inflated
Sales value									Sales value		(10% real growth)	(25% real growth)
£per sq m									£per sq m			
£3,444	- 2,994,157	- 2,325,488	- 11,491,989	- 20,838,681	- 32,046,856	- 48,623,062	- 75,083,797	- 113,556,948	£3,444	A		
£4,198	- 568,695	1,285,108	- 6,599,187	- 14,750,235	- 24,740,721	- 40,155,716	- 64,371,536	- 98,714,614	£4,198			
£4,951	1,935,768	4,992,261	- 1,682,627	- 8,503,724	- 17,275,937	- 31,504,508	- 53,473,187	- 83,614,446	£4,951			A
£5,705	4,501,780	8,800,451	3,292,073	- 2,228,892	- 9,655,663	- 22,669,438	- 42,388,752	- 68,256,447	£5,705			
£6,458	6,907,362	12,375,736	7,988,821	3,659,983	- 2,489,230	- 14,202,093	- 31,676,491	- 53,414,112	£6,458			4
£7,212	9,391,297	16,067,472	12,761,951	9,650,316	4,753,977	- 5,648,550	- 20,778,144	- 38,313,945	£7,212			
£7,965	11,953,585	19,871,401	17,656,297	15,737,001	12,064,077	2,932,028	- 9,791,905	- 22,958,536	£7,965			
£8,719	14,359,167	23,428,867	22,274,555	21,512,485	19,041,422	11,078,513	702,057	- 8,461,219	£8,719			
£9,472	16,764,748	26,986,332	26,888,032	27,252,314	25,972,003	19,196,844	11,109,257	5,871,975	£9,472			
£10,226	19,170,330	30,543,798	31,501,509	32,976,367	32,902,584	27,226,095	21,393,813	20,091,083	£10,226	_		
£10,979	21,732,618	34,333,006	36,355,414	38,998,723	40,078,474	35,603,004	32,019,830	34,642,665	£10,979		V	
£11,733	24,138,199	37,890,472	40,942,297	44,713,517	46,947,337	43,586,209	42,186,724	48,690,287	£11,733			
£12,486	26,543,781	41,447,937	45,527,557	50,397,638	53,816,201	51,538,708	52,353,619	62,588,488	£12,486			
£13,240	28,949,363	45,005,402	50,112,817	56,081,760	60,685,064	59,491,207	62,475,486	76,485,627	£13,240			V

Density -									1
units/ha ->	100 uph	150 uph	200 uph	250 uph	300 uph	350 uph	450 uph	625 uph	
Build costs ->	£1554 per sqm	£1554 per sqm	£2087 per sqm	£2227 per sqm	£2584 per sqm	£2871 per sqm	£3261 per sqm	£3409 per sqm	
Sales value									Sales value
psm									psm
£3,444	1,805,843	2,474,512		- 16,038,681	- 27,246,856	- 43,823,062	- 70,283,797	- 108,756,948	£3,444
£4,198	4,231,305	6,085,108	- 1,799,187	- 9,950,235	- 19,940,721	- 35,355,716	- 59,571,536	- 93,914,614	£4,198
£4,951	6,735,768	9,792,261	3,117,373	- 3,703,724	- 12,475,937	- 26,704,508	- 48,673,187	- 78,814,446	£4,951
£5,705	9,301,780		8,092,073	2,571,108	- 4,855,663	- 17,869,438	- 37,588,752	- 63,456,447	£5,705
£6,458	11,707,362	17,175,736	12,788,821	8,459,983	2,310,770	- 9,402,093	- 26,876,491	- 48,614,112	£6,458
£7,212	14,191,297	20,867,472	17,561,951	14,450,316		- 848,550	- 15,978,144	- 33,513,945	£7,212
£7,965	16,753,585	24,671,401	22,456,297	20,537,001	16,864,077	7,732,028	- 4,991,905	- 18,158,536	£7,965
£8,719	19,159,167	28,228,867	27,074,555	26,312,485	23,841,422	15,878,513	5,502,057	- 3,661,219	£8,719
£9,472	21,564,748	31,786,332	31,688,032	32,052,314	30,772,003	23,996,844	15,909,257	10,671,975	£9,472
£10,226	23,970,330	35,343,798	36,301,509	37,776,367	37,702,584	32,026,095	26,193,813	24,891,083	£10,226
£10,979	26,532,618	39,133,006	41,155,414	43,798,723	44,878,474	40,403,004	36,819,830	39,442,665	£10,979
£11,733	28,938,199	42,690,472	45,742,297	49,513,517	51,747,337	48,386,209	46,986,724	53,490,287	£11,733
£12,486	31,343,781	46,247,937	50,327,557	55,197,638		56,338,708	57,153,619	67,388,488	£12,486
£13.240	33,749,363	49.805.402	54.912.817	60.881.760	65.485.064	64.291.207	67.275.486	81.285.627	£13.240

Aff Hsg	33%
% SR	50%
% SO	50%
S106 (private)	£1,500 per uni
S106 (affordable)	£1,500 per uni
CSH (% uplift on Private	0%
CSH (% uplift on AH)	0%
Grant	No
Developer's profi	17%

RLVs less existing use value	£15,620,000 per hectare

Density - units/ha ->	100 uph	150 uph	200 uph	250 uph	300 uph	350 uph	450 uph	625 uph			Value ranges	
Build costs->	£1554 per sqm	£1554 per sqm	£2087 per sqm	£2227 per sqm	£2584 per sqm	£2871 per sqm		£3409 per sqm		Current	Inflated	Inflated
Sales value									Sales value		(10% real growth)	(25% real growth)
£per sq m									£per sq m			
£3,444	8	8	8	8	8	8	8	8	£3,444	A		
£4,198	8	8	8	8	8	8	8	8	£4,198		A	
£4,951	8	8	8	8	8	8	8	8	£4,951			
£5,705	8	8	8	8	8	8	8	8	£5,705			
£6,458	8	8	8	8	8	8	8	8	£6,458			1
£7,212	8	<u>©</u>	8	8	8	8	8	8	£7,212			
£7,965	8	8	0	8	8	8	8	8	£7,965			
£8,719	(2)	8	8	8	8	8	8	8	£8,719			
£9,472	8	0	9	<u> </u>	0	0	8	8	£9,472			
£10,226	(9)	0	0	<u> </u>	0	9	8	(9)	£10,226	V		
£10,979	(4)	0	0	<u>()</u>	©	9	(3)	9	£10,979		V	
£11,733	(9)	<u>(0)</u>	0	<u>(9)</u>	0	9	0	9	£11,733			-
£12,486	③	8	<u>©</u>	<u>(8)</u>	(2)	<u>©</u>	(2)	(3)	£12,486			
£13,240	<u> </u>	0	0	0	0	0	9	0	£13,240			V

Office

RLVs less existing use value	£11,620,000 per hectare	Industrial/Storage/Distribution
	£4,704,453 per acre	

Density -											Value ranges		
units/ha ->	100 uph	150 uph	200 uph	250 uph	300 uph	350 uph	450 uph	625 uph					
Build costs ->	£1554 per sqm	£1554 per sqm	£2087 per sqm	£2227 per sqm	£2584 per sqm	£28/1 per sqm	£3261 per sqm	£3409 per sqm	J	Current Inflated		Inflated	
Sales value									Sales value		(10% real growth)	(25% real growth)	
per sq m									per sq m				
							•			4			
£3,444	8	8	8	8	8	8	8	8	£3,444				
£4,198	8	8	8	8	8	8	8	8	£4,198		<u> </u>		
£4,951	8	8	8	8	8	8	8	8	£4,951			A	
£5,705	8	8	8	8	8	8	8	8	£5,705				
£6,458	8	<u>©</u>	8	8	8	8	8	8	£6,458			T T	
£7,212	<u>©</u>	©	<u>©</u>	<u>©</u>	8	8	8	8	£7,212				
£7,965	(9)	8	8	0	0	8	8	8	£7,965				
£8,719	(5)	8	8	8	©	©	8	8	£8,719				
£9,472	<u> </u>	©	<u>©</u>	(3)	(3)	<u> </u>	(2)	8	£9,472				
£10,226	<u> </u>	©	<u>©</u>	(3)	(3)	(3)	(3)	©	£10,226	l V			
£10,979	(9)	8	9	0	0	0	9	(£10,979		V		
£11,733	(9)	8	9	0	9	0	9	<u> </u>	£11,733				
£12,486	8	8	9	0	0	<u> </u>	0	<u>©</u>	£12,486				
£13.240	(8)	(3)	(8)	(3)	(8)	(3)	(8)	(8)	£13 240			l V	

RLVs less existing use value	£6,000,000 per hectare	Car Parking sites etc
	£2,429,150 per acre	

Density - units/ha ->	100 uph	150 uph	200 uph	250 uph	300 uph	350 uph	450 uph	625 uph			Value ranges	
Build costs ->	£1554 per sqm	£1554 per sqm	£2087 per sqm	£2227 per sqm	£2584 per sqm	£2871 per sqm	£3261 per sqm	£3409 per sqm		Current	Inflated	Inflated
Sales value									Sales value		(10% real growth)	(25% real growth
Eper sq m	•								£per sq m			
£3,444	8	8	8	8	8	8	8	8	£3,444			
£4,198	8	8	8	8	8	8	8	8	£4,198			
£4,951	8	8	8	8	8	8	8	8	£4,951			A
£5,705	8	8	8	8	8	8	8	8	£5,705			
£6,458	8	8	8	8	8	8	8	8	£6,458			
£7,212	8	8	8	8	©	8	8	8	£7,212			
£7,965	8	8	8	8	©	8	8	8	£7,965			
£8,719	©	0	©	0	0	<u>©</u>	8	8	£8,719			
£9,472	©	©	9	C	0	<u>©</u>	0	<u>©</u>	£9,472			
£10,226	©	8	©	8	8	<u>©</u>	(2)	<u>©</u>	£10,226			
£10,979	(9)	0	<u> </u>	0	0	0	(2)	<u> </u>	£10,979		V	
£11,733	(9)	©	9	0	0	0	(3)	9	£11,733			1
£12,486	©	0	0	0	0	8	8	0	£12,486			
£13,240	(8)	8	(8)	(6)	(5)	(6)	<u> </u>	6	£13.240			V

RLVs less existing use value	£4,000,000 per hectare	Community sites/backlands
	£1,619,433 per acre	

Density - units/ha ->	100 uph	150 uph	200 uph	250 uph	300 uph	350 uph	450 uph	625 uph			Value ranges		
Build costs ->						£2871 per sqm				Current Inflated		Inflated	
Sales value									Sales value		(10% real growth)	(25% real growth)	
per sq m									per sq m				
£3,444	8	8	<u>®</u>	8	8	8	8	8	£3,444	A			
£4,198	8	8	8	8	8	8	8	8	£4,198				
£4,951	(3)	(3)	8	8	8	8	8	8	£4,951			A	
£5,705	<u>©</u>	8	<u> </u>	8	8	8	8	8	£5,705				
£6,458	(0	G	(3)	8	8	8	8	£6,458			1	
£7,212	<u>(0)</u>	0	G	<u>()</u>	0	8	8	8	£7,212				
£7,965	8	8	<u>G</u>	8	0	0	8	8	£7,965				
£8,719	8	8	<u>()</u>	8	0	0	8	8	£8,719				
£9,472	8	8	0	8	0	0	(3)	0	£9,472				
£10,226	©	8	0	8	0	0	(3)	0	£10,226	V			
£10,979	(8	0		0	0	(3)	(£10,979		V		
£11,733	<u>©</u>	8	9	<u> </u>	0	0	0	8	£11,733				
£12,486	<u>©</u>	8	<u> </u>	9	8	8	3	<u>©</u>	£12,486			V	
£13,240	(0	<u>G</u>		0	0	(8)	8	£13,240	-		V	

MODEL 11									
Density -									l
units/ha ->	100 uph	150 uph	200 uph	250 uph	300 uph	350 uph	450 uph	625 uph	
Build costs ->	£1554 per sqm	£1554 per sqm	£2087 per sqm	£2227 per sqm	£2584 per sqm	£2871 per sqm	£3261 per sqm	£3409 per sqm	
Sales value									Sales value
per sm									per sm
									•
£3,444	1,168,238	1,521,386	- 8,041,215	- 17,731,615	- 29,307,208	- 46,252,036	- 73,430,442	- 113,180,660	£3,444
£4,198	3,506,033	5,001,480	- 3,317,390	- 11,863,233	- 22,265,150	- 38,090,738	- 63,105,371	- 98,874,796	£4,198
£4,951	5,919,973	8,587,309	1,458,227	- 5,841,938	- 15,070,178	- 29,752,225	- 52,600,940	- 84,320,417	£4,951
£5,705	8,401,255	12,257,852	6,275,475	268,560	- 7,722,293	- 21,236,495	- 41,917,147	- 69,517,527	£5,705
£6,458	10,719,887	15,703,910	10,805,966	5,966,880	- 747,172	- 13,075,198	- 31,592,076	- 55,211,662	£6,458
£7,212	13,114,042	19,262,210	15,425,451	11,749,967	6,253,064	- 4,775,746	- 21,087,645	- 40,657,283	£7,212
£7,965	15,583,717	22,932,754	20,142,892	17,648,256	13,336,218	3,549,826	- 10,421,223	- 25,854,393	£7,965
£8,719	17,902,350	26,368,503	24,616,631	23,214,988	20,088,840	11,457,057	- 250,826	- 11,661,929	£8,719
£9,472	20,220,982	29,797,385	29,063,356	28,778,992	26,783,831	19,281,955	9,801,840	2,228,391	£9,472
£10,226	22,539,616	33,226,267	33,510,082	34,296,151	33,463,909	27,076,253	19,792,116	15,969,370	£10,226
£10,979	25,009,291	36,878,517	38,188,543	40,100,834	40,422,861	35,150,381	30,043,602	30,106,124	£10,979
£11,733	27,327,924	40,307,399	42,632,068	45,617,993	47,043,452	42,888,456	39,911,015	43,646,001	£11,733
£12,486	29,646,556	43,736,282	47,051,595	51,119,414	53,664,043	50,565,418	49,710,432	57,153,116	£12,486
£13,240	31,965,189	47,165,164	51,471,123	56,598,085	60,284,634	58,230,478	59,509,849	70,547,948	£13,240
Private floor area	5,119	7,678	10,238	12,797	15,356	17,916	23,035	31,993	
RLVs less existi	ng use value			£15,620,000	per hectare		Office		

Aff Hsg	33%
% SR	60%
% SO	40%
S106 (private)	£1,500 per unit
S106 (affordable)	£1,500 per unit
CSH (uplift p.u. on PD)	Level 4
CSH (p.u. uplift on AH)	Level 4
Grant	No
Developer's profit	20%
CIL (per sqm)*	£250

£6,323,887 per acre
Incl premium to landowner £18,744,000 per hectare

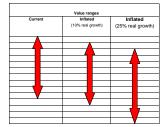
Density -		1						l	l	1				
units/ha ->	100 uph	150 uph	200 uph	250 uph	300 uph	350 uph	450 uph	625 uph			Value ra	anges		
Build costs ->	£1554 per sqm	£1554 per sqm	£2087 per sqm	£2227 per sqm	£2584 per sqm	£2871 per sqm	£3261 per sqm	£3409 per sqm		Current	Infla	ted	Infla	ated
Sales value									Sales value		(10% real	growth)	(25% rea	al growth)
per sq m									per sq m					
£3,444	- 17,575,762	- 17,222,614	- 26,785,215	- 36,475,615	- 48,051,208	- 64,996,036	- 92,174,442	- 131,924,660	£3,444					
£4,198	- 15,237,967	- 13,742,520	- 22,061,390	- 30,607,233	- 41,009,150	- 56,834,738	- 81,849,371	- 117,618,796	£4,198			<u> </u>		
£4,951	- 12,824,027	- 10,156,691	- 17,285,773	- 24,585,938	- 33,814,178	- 48,496,225	- 71,344,940	- 103,064,417	£4,951					_
£5,705	- 10,342,745	- 6,486,148	- 12,468,525	- 18,475,440	- 26,466,293	- 39,980,495	- 60,661,147	- 88,261,527	£5,705				/	
£6,458	- 8,024,113	- 3,040,090	- 7,938,034	- 12,777,120	- 19,491,172	- 31,819,198	- 50,336,076	- 73,955,662	£6,458				4	_
£7,212	- 5,629,958	518,210	- 3,318,549	- 6,994,033	- 12,490,936	- 23,519,746	- 39,831,645	- 59,401,283	£7,212					
£7,965	- 3,160,283	4,188,754	1,398,892	- 1,095,744	- 5,407,782	- 15,194,174	- 29,165,223	- 44,598,393	£7,965					
£8,719	- 841,650	7,624,503	5,872,631	4,470,988	1,344,840	- 7,286,943	- 18,994,826	- 30,405,929	£8,719					
£9,472	1,476,982	11,053,385	10,319,356	10,034,992	8,039,831	537,955	- 8,942,160	- 16,515,609	£9,472	_				
£10,226	3,795,616	14,482,267	14,766,082	15,552,151	14,719,909	8,332,253	1,048,116	- 2,774,630	£10,226					
£10,979	6,265,291	18,134,517	19,444,543	21,356,834	21,678,861	16,406,381	11,299,602	11,362,124	£10,979		,	V		
£11,733	8,583,924	21,563,399	23,888,068	26,873,993	28,299,452	24,144,456	21,167,015	24,902,001	£11,733					<u> </u>
£12,486	10,902,556	24,992,282	28,307,595	32,375,414	34,920,043	31,821,418	30,966,432	38,409,116	£12,486				1	7 —
£13,240	13,221,189	28,421,164	32,727,123	37,854,085	41,540,634	39,486,478	40,765,849	51,803,948	£13,240				1	

RLVs less existing use value

£11,620,000 per hectare £4,704,453 per acre
Incl premium to landowner £13,944,000 per hectare

Industrial/Storage/Distribution

Density -	Γ									
units/ha ->		100 uph	150 uph	200 uph	250 uph	300 uph	350 uph	450 uph	625 uph	
Build costs -:	> 1	£1554 per sqm	£1554 per sqm	£2087 per sqm	£2227 per sqm	£2584 per sqm	£2871 per sqm	£3261 per sqm	£3409 per sqm	
Sales value										Sales value
per sq m										per sq m
£3,444	-	12,775,762	- 12,422,614	- 21,985,215	- 31,675,615	- 43,251,208	- 60,196,036	- 87,374,442	- 127,124,660	£3,444
£4,198	-	10,437,967	- 8,942,520	- 17,261,390	- 25,807,233	- 36,209,150	- 52,034,738	- 77,049,371	- 112,818,796	£4,198
£4,951	-	8,024,027	- 5,356,691	- 12,485,773	- 19,785,938	- 29,014,178	- 43,696,225	- 66,544,940	- 98,264,417	£4,951
£5,705	-	5,542,745	- 1,686,148	- 7,668,525	- 13,675,440	- 21,666,293	- 35,180,495	- 55,861,147	- 83,461,527	£5,705
£6,458	-	3,224,113	1,759,910	- 3,138,034	- 7,977,120	- 14,691,172	- 27,019,198	- 45,536,076	- 69,155,662	£6,458
£7,212	-	829,958	5,318,210	1,481,451	- 2,194,033	- 7,690,936	- 18,719,746	- 35,031,645	- 54,601,283	£7,212
£7,965		1,639,717	8,988,754	6,198,892	3,704,256	- 607,782	- 10,394,174	- 24,365,223	- 39,798,393	£7,965
£8,719		3,958,350	12,424,503	10,672,631	9,270,988	6,144,840	- 2,486,943	- 14,194,826	- 25,605,929	£8,719
£9,472		6,276,982	15,853,385	15,119,356	14,834,992	12,839,831	5,337,955	- 4,142,160	- 11,715,609	£9,472
£10,226		8,595,616	19,282,267	19,566,082	20,352,151	19,519,909	13,132,253	5,848,116	2,025,370	£10,226
£10,979	T	11,065,291	22,934,517	24,244,543	26,156,834	26,478,861	21,206,381	16,099,602	16,162,124	£10,979
£11,733		13,383,924	26,363,399	28,688,068	31,673,993	33,099,452	28,944,456	25,967,015	29,702,001	£11,733
£12,486	T	15,702,556	29,792,282	33,107,595	37,175,414	39,720,043	36,621,418	35,766,432	43,209,116	£12,486
£13,240		18,021,189	33,221,164	37,527,123	42,654,085	46,340,634	44,286,478	45,565,849	56,603,948	£13,240



RLVs less existing use value

£6,000,000 per hectare £2,429,150 per acre
Incl premium to landowner £7,200,000 per hectare

Car Parking sites etc

Density -											Value ranges	
units/ha ->	100 uph	150 uph	200 uph	250 uph	300 uph	350 uph	450 uph	625 uph			Inflated	
Build costs ->	£1554 per sqm	£1554 per sqm	£2087 per sqm	£2227 per sqm	£2584 per sqm	£2871 per sqm	£3261 per sqm	£3409 per sqm		Current	Current Inflated	
Sales value									Sales value		(10% real growth)	(25% real growth)
per sq m									per sq m			
£3,444	- 6,031,762	- 5,678,614	- 15,241,215	- 24,931,615	- 36,507,208	- 53,452,036	- 80,630,442	- 120,380,660	£3,444			
£4,198	- 3,693,967	- 2,198,520	- 10,517,390	- 19,063,233	- 29,465,150	- 45,290,738	- 70,305,371	- 106,074,796	£4,198			
£4,951	- 1,280,027	1,387,309	- 5,741,773	- 13,041,938	- 22,270,178	- 36,952,225	- 59,800,940	- 91,520,417	£4,951			A
£5,705	1,201,255	5,057,852	- 924,525	- 6,931,440	- 14,922,293	- 28,436,495	- 49,117,147	- 76,717,527	£5,705			
£6,458	3,519,887	8,503,910	3,605,966	- 1,233,120	- 7,947,172	- 20,275,198	- 38,792,076	- 62,411,662	£6,458			
£7,212	5,914,042	12,062,210	8,225,451	4,549,967	- 946,936	- 11,975,746	- 28,287,645	- 47,857,283	£7,212			
£7,965	8,383,717	15,732,754	12,942,892	10,448,256	6,136,218	- 3,650,174	- 17,621,223	- 33,054,393	£7,965			
£8,719	10,702,350	19,168,503	17,416,631	16,014,988	12,888,840	4,257,057	- 7,450,826	- 18,861,929	£8,719			
£9,472	13,020,982	22,597,385	21,863,356	21,578,992	19,583,831	12,081,955	2,601,840	- 4,971,609	£9,472			
£10,226	15,339,616	26,026,267	26,310,082	27,096,151	26,263,909	19,876,253	12,592,116	8,769,370	£10,226	V		
£10,979	17,809,291	29,678,517	30,988,543	32,900,834	33,222,861	27,950,381	22,843,602	22,906,124	£10,979			
£11,733	20,127,924	33,107,399	35,432,068	38,417,993	39,843,452	35,688,456	32,711,015	36,446,001	£11,733			
£12,486	22,446,556	36,536,282	39,851,595	43,919,414	46,464,043	43,365,418	42,510,432	49,953,116	£12,486			
£13,240	24,765,189	39,965,164	44,271,123	49,398,085	53,084,634	51,030,478	52,309,849	63,347,948	£13,240			V

RLVs less existing use value

£4,000,000 per hectare £1,619,433 per acre lncl premium to landowner £4,800,000 per hectare

Density - units/ha ->	100 uph	150 uph	200 uph	250 uph	300 uph	350 uph	450 uph	625 uph]		Value ranges	
Build costs ->	£1554 per sqm	£1554 per sqm	£2087 per sqm	£2227 per sqm	£2584 per sqm	£2871 per sqm	£3261 per sqm	£3409 per sqm		Current	Inflated	Inflated
Sales value									Sales value		(10% real growth)	(25% real growth
£per sq m									£per sq m			
£3,444	- 3,631,762	- 3,278,614	- 12,841,215	- 22,531,615	- 34,107,208	- 51,052,036	- 78,230,442	- 117,980,660	£3,444			
£4,198	- 1,293,967	201,480	- 8,117,390	- 16,663,233	- 27,065,150	- 42,890,738	- 67,905,371	- 103,674,796	£4,198			
£4,951	1,119,973	3,787,309	- 3,341,773	- 10,641,938	- 19,870,178	- 34,552,225	- 57,400,940	- 89,120,417	£4,951			_ A
£5,705	3,601,255	7,457,852	1,475,475	- 4,531,440	- 12,522,293	- 26,036,495	- 46,717,147	- 74,317,527	£5,705			
£6,458	5,919,887	10,903,910	6,005,966	1,166,880	- 5,547,172	- 17,875,198	- 36,392,076	- 60,011,662	£6,458			1 1
£7,212	8,314,042	14,462,210	10,625,451	6,949,967	1,453,064	- 9,575,746	- 25,887,645	- 45,457,283	£7,212			
£7,965	10,783,717	18,132,754	15,342,892	12,848,256	8,536,218	- 1,250,174	- 15,221,223	- 30,654,393	£7,965			
£8,719	13,102,350	21,568,503	19,816,631	18,414,988	15,288,840	6,657,057	- 5,050,826	- 16,461,929	£8,719			
£9,472	15,420,982	24,997,385	24,263,356	23,978,992	21,983,831	14,481,955	5,001,840	- 2,571,609	£9,472			
£10,226	17,739,616	28,426,267	28,710,082	29,496,151	28,663,909	22,276,253	14,992,116	11,169,370	£10,226	V		
£10,979	20,209,291	32,078,517	33,388,543	35,300,834	35,622,861	30,350,381	25,243,602	25,306,124	£10,979		V	
£11,733	22,527,924	35,507,399	37,832,068	40,817,993	42,243,452	38,088,456	35,111,015	38,846,001	£11,733			
£12,486	24,846,556	38,936,282	42,251,595	46,319,414	48,864,043	45,765,418	44,910,432	52,353,116	£12,486			
£13.240	27 165 189	42 365 164	46 671 123	51 708 085	55 484 634	53 430 478	54 700 840	65 747 948	£13 240			

Density -									1
units/ha ->	100 uph	150 uph	200 uph	250 uph	300 uph	350 uph	450 uph	625 uph	
Build costs ->	£1554 per sqm	£1554 per sqm	£2087 per sqm	£2227 per sqm	£2584 per sqm	£2871 per sqm	£3261 per sqm	£3409 per sqm	
Sales value									Sales value
psm									psm
£3,444	1,168,238	1,521,386	- 8,041,215	- 17,731,615	- 29,307,208	- 46,252,036	- 73,430,442	- 113,180,660	£3,444
£4,198	3,506,033	5,001,480	- 3,317,390	- 11,863,233	- 22,265,150	- 38,090,738	- 63,105,371	- 98,874,796	£4,198
£4,951	5,919,973	8,587,309	1,458,227	- 5,841,938	- 15,070,178	- 29,752,225	- 52,600,940	- 84,320,417	£4,951
£5,705	8,401,255	12,257,852	6,275,475	268,560		- 21,236,495	- 41,917,147	- 69,517,527	£5,705
£6,458	10,719,887	15,703,910	10,805,966	5,966,880	- 747,172	- 13,075,198	- 31,592,076	- 55,211,662	£6,458
£7,212	13,114,042	19,262,210	15,425,451	11,749,967	6,253,064	- 4,775,746	- 21,087,645	- 40,657,283	£7,212
£7,965	15,583,717	22,932,754	20,142,892	17,648,256	13,336,218	3,549,826	- 10,421,223	- 25,854,393	£7,965
£8,719	17,902,350	26,368,503	24,616,631	23,214,988	20,088,840	11,457,057	- 250,826	- 11,661,929	£8,719
£9,472	20,220,982	29,797,385	29,063,356	28,778,992	26,783,831	19,281,955	9,801,840	2,228,391	£9,472
£10,226	22,539,616	33,226,267	33,510,082	34,296,151	33,463,909	27,076,253	19,792,116	15,969,370	£10,226
£10,979	25,009,291	36,878,517	38,188,543	40,100,834	40,422,861	35,150,381	30,043,602	30,106,124	£10,979
£11,733	27,327,924	40,307,399	42,632,068	45,617,993		42,888,456	39,911,015	43,646,001	£11,733
£12,486	29,646,556	43,736,282	47,051,595	51,119,414	53,664,043	50,565,418	49,710,432	57,153,116	£12,486
£13,240	31.965.189	47.165.164	51.471.123	56.598.085	60.284.634	58,230,478	59.509.849	70.547.948	£13.240

Aff Hsg	33%
% SR	60%
% SO	40%
S106 (private)	£1,500 per unit
S106 (affordable)	£1,500 per unit
CSH (% uplift on Private	0%
CSH (% uplift on AH)	0%
Grant	No
Developer's profi	20%

RLVs less existing use value	£15,620,000 per hectare	Office
	£6,323,887 per acre	

Density - units/ha ->	100 uph	150 uph	200 uph	250 uph	300 uph	350 uph	450 uph	625 uph			Value ranges	
Build costs->	£1554 per sqm	£1554 per sqm	£2087 per sqm	£2227 per sqm	£2584 per sqm	£2871 per sqm	£3261 per sqm	£3409 per sqm		Current	Inflated	Inflated
Sales value £per sq m									Sales value £per sq m		(10% real growth)	(25% real growth)
£3,444	8	8	8	8	8	8	8	8	£3,444	A		
£4,198	8	8	8	8	8	8	8	8	£4,198		A	
£4,951	8	8	8	8	8	8	8	8	£4,951			
£5,705	8	8	8	8	8	8	8	8	£5,705			
£6,458	8	8	8	8	8	8	8	8	£6,458			7
£7,212	8	0	8	8	8	8	8	8	£7,212			
£7,965	8	8	8	8	8	8	8	8	£7,965			
£8,719	8	8	8	8	8	8	8	8	£8,719			
£9,472	8	8	0	8	(3)	3	8	8	£9,472			
£10,226	8	©	8	8	3	9	8	8	£10,226	V		
£10,979	(2)	8	9	9	©	9	(3)	9	£10,979		V	
£11,733	(8)	8	9	9	0	0	0	9	£11,733			
£12,486	©	8	(9	8	8	3	(3)	£12,486			
£13,240	8	8	8	8		8	8	8	£13,240			▼

RLVs less existing use value	£11,620,000 per hectare	Industrial/Storage/Distribution
	£4,704,453 per acre	

Density -												
units/ha ->	100 uph	150 uph	200 uph	250 uph	300 uph	350 uph	450 uph	625 uph			Value ranges	
Build costs ->	£1554 per sqm	£1554 per sqm	£2087 per sqm	£2227 per sqm	£2584 per sqm	£2871 per sqm	£3261 per sqm	£3409 per sqm		Current	Inflated	Inflated
Sales value									Sales value		(10% real growth)	(25% real growth)
per sq m									per sq m			
£3,444	8	8	8	8	8	8	8	8	£3,444	A		
£4,198	8	8	8	8	8	8	8	8	£4,198		A	
£4,951	8	8	8	8	8	8	8	8	£4,951			A
£5,705	8	8	8	8	8	8	8	8	£5,705			
£6,458	8	<u>©</u>	8	8	8	8	8	8	£6,458			T T
£7,212	8	9	8	8	8	8	8	8	£7,212			
£7,965	8	8	8	8	8	8	8	8	£7,965			
£8,719	8	8	8	8	©	8	8	8	£8,719			
£9,472	8	8	8	3	0	8	8	8	£9,472			
£10,226	8	8	8	8	0	8	8	8	£10,226	V		
£10,979	(5)	8	(9)	(3)	(3)	8	<u> </u>	(3)	£10,979		▼	
£11,733	8	9	0	0	9	0	0	8	£11,733			
£12,486	8	9	(9)	8	(9)	©	8	8	£12,486			
£13,240	(5)	8	8	8	8	8	8	<u> </u>	£13,240			l V

RLVs less existing use value	£6,000,000 per hectare	Car Parking sites etc
	£2,429,150 per acre	

RLVs less exist	ting use value			£6,000,000 £2,429,150	per hectare per acre		Car Parking si	ies etc				
Density - units/ha ->	100 uph	150 uph	200 uph	250 uph	300 uph	350 uph	450 uph	625 uph			Value ranges	
Build costs ->	£1554 per sqm	£1554 per sqm	£2087 per sqm	£2227 per sqm		£2871 per sqm	£3261 per sqm	£3409 per sqm		Current	Inflated	Inflated
Sales value £per sq m									Sales value £per sq m		(10% real growth)	(25% real growth)
£3,444	8	8	8	8	8	8	8	8	£3,444	<u> </u>		
£4,198	8	8	8	8	8	8	8	8	£4,198		A	
£4,951	8	8	8	8	8	8	8	8	£4,951			A
£5,705	8	8	8	8	8	8	8	8	£5,705			
£6,458	©	8	(9)	8	8	8	8	8	£6,458			1
£7,212	©	8	(9)	<u> </u>	8	8	8	8	£7,212			
£7,965	©	(3)	(9)	<u> </u>	0	8	8	8	£7,965			
£8,719	©	(6)	(9)	(9)	0	8	8	8	£8,719			
£9,472	©	(0)	(9)	(9)	0	8	(0)	8	£9,472			
£10,226	©	0	(0)	(3)	0	0	0	8	£10,226	V		
£10,979	©	0	(0)	(3)	0	0	0	8	£10,979		V	
£11,733	©	0	8	8	0	0	0	0	£11,733			
£12,486	<u>©</u>	9	0	3	0	0	0	0	£12,486			
£13,240	9	0	0	8	0	0	0	0	£13,240			V

RLVs less existing use value	£4,000,000 per hectare	Community sites/backlands
	£1,619,433 per acre	

units/ha ->	400	450	000 1	050	000	350 uph	450	625 uph				
units/na -> Build costs ->	100 uph	150 uph	200 uph £2087 per sqm	250 uph	300 uph		450 uph			Current	Value ranges Inflated	Inflated
Sales value	£1304 per squi	Z 1354 per sqrii	22007 per sqrii	zzzzr pei aqiii	22304 per sqrii	ZZO7 i pei sqiii	23201 per sqrii		Sales value	Current	(10% real growth)	(25% real growth
er sq m									per sq m			(== /= /= = ==
				•						-		
£3,444	8	8	8	8	8	8	8	8	£3,444			
£4,198	8	(3)	8	8	8	8	8	8	£4,198		A	
£4,951	(8)	0	8	8	8	8	8	8	£4,951			
£5,705	<u>©</u>	<u>©</u>	<u> </u>	8	8	8	8	8	£5,705			_
£6,458	8	(0)	0	0	8	8	8	8	£6,458			1
£7,212	8	(0)	0	0	0	8	8	8	£7,212			
£7,965	8	8	0	0	8	8	8	8	£7,965			
£8,719	8	8	0	8	8	0	8	8	£8,719			
£9,472	0	8	0	8	0	0	8	8	£9,472			
£10,226	0	0	0	8	0	0	8	0	£10,226	V		
£10,979	(3)	0	0	8	©	0	(3)	(£10,979		V	
£11,733	(8)	0	0	0	0	0	0	8	£11,733			4
£12,486	8	0	<u> </u>	0	0	9	0	<u>©</u>	£12,486			
£13,240	©	8	8	8		8		8	£13,240			V

MODEL	12								
Density -									1
units/ha ->	100 uph	150 uph	200 uph	250 uph	300 uph	350 uph	450 uph	625 uph	
									1
Build costs ->	£1554 per sqm	£1554 per sqm	£2087 per sqm	£2227 per sqm	£2584 per sqm	£2871 per sqm	£3261 per sqm	£3409 per sqm	1
Sales value									Sales value
per sm									per sm
£3,444	1,386,667	1,850,617	- 7,533,277	- 17,083,630	- 28,496,206	- 45,270,742	- 72,108,534	- 111,283,984	£3,444
£4,198	3,724,463	5,330,712	- 2,809,451	- 11,215,248	- 21,454,148	- 37,109,445	- 61,783,464	- 96,978,119	£4,198
£4,951	6,138,402	8,911,706	1,951,853	- 5,193,952	- 14,259,176	- 28,770,931	- 51,279,032	- 82,423,741	£4,951
£5,705	8,616,641	12,582,250	6,761,932	898,470	- 6,911,292	- 20,255,201	- 40,595,239	- 67,620,850	£5,705
£6,458	10,935,274	16,028,307	11,292,423	6,596,789	52,524	- 12,093,904	- 30,270,169	- 53,314,984	£6,458
£7,212	13,329,428	19,586,608	15,904,730	12,370,824	7,041,442	- 3,807,992	- 19,765,737	- 38,760,607	£7,212
£7,965	15,799,102	23,257,152	20,622,172	18,260,049	14,113,264	4,504,024	- 9,117,368	- 23,957,716	£7,965
£8,719	18,117,736	26,688,792	25,088,727	23,826,781	20,865,887	12,397,686	1,053,028	- 9,815,835	£8,719
£9,472	20,436,369	30,117,675	29,535,451	29,381,712	27,549,534	20,222,583	11,087,621	4,074,486	£9,472
£10,226	22,755,002	33,546,557	33,982,176	34,898,871	34,229,612	28,003,295	21,059,803	17,790,131	£10,226
£10,979	25,224,677	37,198,806	38,660,639	40,703,552	41,177,207	36,077,422	31,311,288	31,901,522	£10,979
£11,733	27,543,309	40,627,689	43,096,970	46,220,712	47,797,799	43,813,799	41,160,587	45,441,399	£11,733
£12,486	29,861,943	44,056,571	47,516,498	51,713,049	54,418,390	51,478,859	50,960,004	58,923,123	£12,486
£13,240	32,180,576	47,485,453	51,936,025	57,191,720	61,038,981	59,143,918	60,759,421	72,317,955	£13,240
Private floor area	5,119	7,678	10,238	12,797	15,356	17,916	23,035	31,993	
							Office		
RLVs less exis	ting use value			£15,620,000					
				£6,323,887					
		Incl premium t	o landowner	£18,744,000	per hectare				
D									-


Aff Hsg	33%
% SR	50%
% SO	50%
S106 (private)	£1,500 per unit
S106 (affordable)	£1,500 per unit
CSH (uplift p.u. on PD)	Level 4
CSH (p.u. uplift on AH)	Level 4
Grant	No
Developer's profit	20%
CIL (per sqm)*	£250

Density -			l							1					
units/ha ->	100 uph	150 uph	200 uph	250 uph	300 uph	350 uph	450 uph	625 uph				Value ra	nges		
Build costs ->	£1554 per sqm	£1554 per sqm	£2087 per sqm	£2227 per sqm	£2584 per sqm	£2871 per sqm	£3261 per sqm	£3409 per sqm		Curren	nt	Inflat	ed	Infla	ated
Sales value									Sales value			(10% real	growth)	(25% rea	l growth
per sq m									per sq m						
£3,444	- 17,357,333	- 16,893,383	- 26,277,277	- 35,827,630	- 47,240,206	- 64,014,742	- 90,852,534	- 130,027,984	£3,444						
£4,198	- 15,019,537	- 13,413,288	- 21,553,451	- 29,959,248	- 40,198,148	- 55,853,445	- 80,527,464	- 115,722,119	£4,198		_	1			
£4,951	- 12,605,598	- 9,832,294	- 16,792,147	- 23,937,952	- 33,003,176	- 47,514,931	- 70,023,032	- 101,167,741	£4,951					/	
£5,705	- 10,127,359	- 6,161,750	- 11,982,068	- 17,845,530	- 25,655,292	- 38,999,201	- 59,339,239	- 86,364,850	£5,705					/	
£6,458	- 7,808,726	- 2,715,693	- 7,451,577	- 12,147,211	- 18,691,476	- 30,837,904	- 49,014,169	- 72,058,984	£6,458					1 1	7
£7,212	- 5,414,572	842,608	- 2,839,270	- 6,373,176	- 11,702,558	- 22,551,992	- 38,509,737	- 57,504,607	£7,212						
£7,965	- 2,944,898	4,513,152	1,878,172	- 483,951	- 4,630,736	- 14,239,976	- 27,861,368	- 42,701,716	£7,965						
£8,719	- 626,264	7,944,792	6,344,727	5,082,781	2,121,887	- 6,346,314	- 17,690,972	- 28,559,835	£8,719						
£9,472	1,692,369	11,373,675	10,791,451	10,637,712	8,805,534	1,478,583	- 7,656,379	- 14,669,514	£9,472		/				
£10,226	4,011,002	14,802,557	15,238,176	16,154,871	15,485,612	9,259,295	2,315,803	- 953,869	£10,226	V		1	7		
£10,979	6,480,677	18,454,806	19,916,639	21,959,552	22,433,207	17,333,422	12,567,288	13,157,522	£10,979			1			
£11,733	8,799,309	21,883,689	24,352,970	27,476,712	29,053,799	25,069,799	22,416,587	26,697,399	£11,733					7	5
£12,486	11,117,943	25,312,571	28,772,498	32,969,049	35,674,390	32,734,859	32,216,004	40,179,123	£12,486					1	
£13.240	13.436.576	28.741.453	33.192.025	38.447.720	42.294.981	40.399.918	42.015.421	53.573.955	£13,240						

RLVs less existing use value

E11,620,000 per hectare
E4,704,435 per acre
Incl premium to landowner
E1,944,000 per hectare
E3,944,000 per hectare

Density -									
units/ha ->	100 uph	150 uph	200 uph	250 uph	300 uph	350 uph	450 uph	625 uph	
Build costs ->	£1554 per sqm	£1554 per sqm	£2087 per sqm	£2227 per sqm	£2584 per sqm	£2871 per sqm	£3261 per sqm	£3409 per sqm	
Sales value									Sales value
per sq m									per sq m
£3,444	- 12,557,333	- 12,093,383	- 21,477,277	- 31,027,630	- 42,440,206	- 59,214,742	- 86,052,534	- 125,227,984	£3,444
£4,198	- 10,219,537	- 8,613,288	- 16,753,451	- 25,159,248		- 51,053,445	- 75,727,464	- 110,922,119	£4,198
£4,951	- 7,805,598	- 5,032,294	- 11,992,147	- 19,137,952	- 28,203,176	- 42,714,931	- 65,223,032	- 96,367,741	£4,951
£5,705	- 5,327,359	- 1,361,750	- 7,182,068			- 34,199,201	- 54,539,239	- 81,564,850	£5,705
£6,458	- 3,008,726	2,084,307	- 2,651,577	- 7,347,211	- 13,891,476	- 26,037,904	- 44,214,169	- 67,258,984	£6,458
£7,212	- 614,572	5,642,608	1,960,730	- 1,573,176	- 6,902,558	- 17,751,992	- 33,709,737	- 52,704,607	£7,212
£7,965	1,855,102	9,313,152	6,678,172	4,316,049	169,264	- 9,439,976	- 23,061,368	- 37,901,716	£7,965
£8,719	4,173,736	12,744,792	11,144,727	9,882,781	6,921,887	- 1,546,314	- 12,890,972	- 23,759,835	£8,719
£9,472	6,492,369	16,173,675	15,591,451	15,437,712	13,605,534	6,278,583	- 2,856,379	- 9,869,514	£9,472
£10,226	8,811,002	19,602,557	20,038,176	20,954,871	20,285,612	14,059,295	7,115,803	3,846,131	£10,226
£10,979	11,280,677	23,254,806	24,716,639	26,759,552	27,233,207	22,133,422	17,367,288	17,957,522	£10,979
£11,733	13,599,309	26,683,689	29,152,970	32,276,712	33,853,799	29,869,799	27,216,587	31,497,399	£11,733
£12,486	15,917,943	30,112,571	33,572,498	37,769,049		37,534,859	37,016,004	44,979,123	£12,486
£13,240	18,236,576	33,541,453	37,992,025	43,247,720	47,094,981	45,199,918	46,815,421	58,373,955	£13,240



RLVs less existing use value £5,000,000 per hectare £2,429,150 per acre lncl premium to landowner £2,720,000 per hectare

Density - units/ha ->	100 uph	150 uph	200 uph	250 uph	300 uph	350 uph	450 uph	625 uph			Value ranges	
Build costs ->	£1554 per sqm									Current	Inflated	Inflated
Sales value	,						•		Sales value		(10% real growth)	(25% real growth)
per sq m									per sq m			
£3,444	- 5,813,333	5,349,383	- 14,733,277	- 24,283,630	- 35,696,206	- 52,470,742	- 79,308,534	- 118,483,984	£3,444	A		
£4,198	- 3,475,537	1,869,288	- 10,009,451	- 18,415,248	- 28,654,148	- 44,309,445	- 68,983,464	- 104,178,119	£4,198			
£4,951	- 1,061,598	1,711,706	- 5,248,147	- 12,393,952	- 21,459,176	- 35,970,931	- 58,479,032	- 89,623,741	£4,951			A
£5,705	1,416,641	5,382,250	- 438,068	- 6,301,530	- 14,111,292	- 27,455,201	- 47,795,239	- 74,820,850	£5,705			
£6,458	3,735,274	8,828,307	4,092,423	- 603,211	- 7,147,476	- 19,293,904	- 37,470,169	- 60,514,984	£6,458			
£7,212	6,129,428	12,386,608	8,704,730	5,170,824	- 158,558	- 11,007,992	- 26,965,737	- 45,960,607	£7,212			
£7,965	8,599,102	16,057,152	13,422,172	11,060,049	6,913,264	- 2,695,976	- 16,317,368	- 31,157,716	£7,965			
£8,719	10,917,736	19,488,792	17,888,727	16,626,781	13,665,887	5,197,686	- 6,146,972	- 17,015,835	£8,719			
£9,472	13,236,369	22,917,675	22,335,451	22,181,712	20,349,534	13,022,583	3,887,621	- 3,125,514	£9,472	l V		
£10,226	15,555,002	26,346,557	26,782,176	27,698,871	27,029,612	20,803,295	13,859,803	10,590,131	£10,226			
£10,979	18,024,677	29,998,806	31,460,639	33,503,552	33,977,207	28,877,422	24,111,288	24,701,522	£10,979			
£11,733	20,343,309	33,427,689	35,896,970	39,020,712	40,597,799	36,613,799	33,960,587	38,241,399	£11,733			4
£12,486	22,661,943	36,856,571	40,316,498	44,513,049	47,218,390	44,278,859	43,760,004	51,723,123	£12,486			
£13,240	24,980,576	40,285,453	44,736,025	49,991,720	53,838,981	51,943,918	53,559,421	65,117,955	£13,240	1		· •

Density - units/ha ->	100 uph	150 uph	200 uph	250 uph	300 uph	350 uph	450 uph	625 uph				
											Value ranges	
Build costs ->	£1554 per sqm	£1554 per sqm	£2087 per sqm	£2227 per sqm	£2584 per sqm	£2871 per sqm	£3261 per sqm	£3409 per sqm		Current	Inflated	Inflated
Sales value									Sales value		(10% real growth)	(25% real growth)
£per sq m									£per sq m			
£3,444	- 3,413,333	- 2,949,383	- 12,333,277	- 21,883,630	- 33,296,206	- 50,070,742	- 76,908,534	- 116,083,984	£3,444			
£4,198	- 1,075,537	530,712	- 7,609,451	- 16,015,248	- 26,254,148	- 41,909,445	- 66,583,464	- 101,778,119	£4,198		I 🔺	
£4,951	1,338,402	4,111,706	- 2,848,147	- 9,993,952	- 19,059,176	- 33,570,931	- 56,079,032	- 87,223,741	£4,951			A
£5,705	3,816,641	7,782,250	1,961,932	- 3,901,530	- 11,711,292	- 25,055,201	- 45,395,239	- 72,420,850	£5,705			I 📥
£6,458	6,135,274	11,228,307	6,492,423	1,796,789	- 4,747,476	- 16,893,904	- 35,070,169	- 58,114,984	£6,458			1 1
£7,212	8,529,428	14,786,608	11,104,730	7,570,824	2,241,442	- 8,607,992	- 24,565,737	- 43,560,607	£7,212			
£7,965	10,999,102	18,457,152	15,822,172	13,460,049	9,313,264	- 295,976	- 13,917,368	- 28,757,716	£7,965			
£8,719	13,317,736	21,888,792	20,288,727	19,026,781	16,065,887	7,597,686	- 3,746,972	- 14,615,835	£8,719			
£9,472	15,636,369	25,317,675	24,735,451	24,581,712	22,749,534	15,422,583	6,287,621	- 725,514	£9,472			
£10,226	17,955,002	28,746,557	29,182,176	30,098,871	29,429,612	23,203,295	16,259,803	12,990,131	£10,226	V		
£10,979	20,424,677	32,398,806	33,860,639	35,903,552	36,377,207	31,277,422	26,511,288	27,101,522	£10,979		V	
£11,733	22,743,309	35,827,689	38,296,970	41,420,712	42,997,799	39,013,799	36,360,587	40,641,399	£11,733			
£12,486	25,061,943	39,256,571	42,716,498	46,913,049	49,618,390	46,678,859	46,160,004	54,123,123	£12,486			
£13,240	27,380,576	42,685,453	47,136,025	52,391,720	56,238,981	54,343,918	55,959,421	67,517,955	£13,240			V

Density -									1
units/ha ->	100 uph	150 uph	200 uph	250 uph	300 uph	350 uph	450 uph	625 uph	
Build costs ->	£1554 per sqm	£1554 per sqm	£2087 per sqm	£2227 per sqm	£2584 per sqm	£2871 per sqm	£3261 per sqm	£3409 per sqm	
Sales value									Sales value
psm									psm
£3,444	1,386,667	1,850,617	- 7,533,277	- 17,083,630	- 28,496,206	- 45,270,742	- 72,108,534	- 111,283,984	£3,444
£4,198	3,724,463	5,330,712		- 11,215,248	- 21,454,148	- 37,109,445	- 61,783,464	- 96,978,119	£4,198
£4,951	6,138,402	8,911,706	1,951,853	- 5,193,952	- 14,259,176	- 28,770,931	- 51,279,032	- 82,423,741	£4,951
£5,705	8,616,641	12,582,250	6,761,932	898,470	- 6,911,292	- 20,255,201	- 40,595,239	- 67,620,850	£5,705
£6,458	10,935,274	16,028,307	11,292,423	6,596,789	52,524	- 12,093,904	- 30,270,169	- 53,314,984	£6,458
£7,212	13,329,428	19,586,608	15,904,730	12,370,824	7,041,442	- 3,807,992	- 19,765,737	- 38,760,607	£7,212
£7,965	15,799,102	23,257,152	20,622,172	18,260,049	14,113,264	4,504,024	- 9,117,368	- 23,957,716	£7,965
£8,719	18,117,736	26,688,792	25,088,727	23,826,781	20,865,887	12,397,686	1,053,028	- 9,815,835	£8,719
£9,472	20,436,369	30,117,675	29,535,451	29,381,712	27,549,534	20,222,583	11,087,621	4,074,486	£9,472
£10,226	22,755,002	33,546,557	33,982,176	34,898,871	34,229,612	28,003,295	21,059,803	17,790,131	£10,226
£10,979	25,224,677	37,198,806	38,660,639	40,703,552	41,177,207	36,077,422	31,311,288	31,901,522	£10,979
£11,733	27,543,309	40,627,689	43,096,970	46,220,712	47,797,799	43,813,799	41,160,587	45,441,399	£11,733
£12,486	29,861,943	44,056,571	47,516,498	51,713,049	54,418,390	51,478,859	50,960,004	58,923,123	£12,486
£13,240	32,180,576	47,485,453	51,936,025	57,191,720	61,038,981	59,143,918	60,759,421	72,317,955	£13,240

Aff Hsg	33%
% SR	50%
% SO	50%
S106 (private)	£1,500 per unit
S106 (affordable)	£1,500 per unit
CSH (% uplift on Private	
CSH (% uplift on AH)	0%
Grant	No
Developer's profi	20%

RLVs less existing use value	£15,620,000 per hectare	Office
	£6,323,887 per acre	

Density - units/ha ->	100 uph	150 uph	200 uph	250 uph	300 uph	350 uph	450 uph	625 uph			Value ranges	
Build costs->	£1554 per sqm	£1554 per sqm	£2087 per sqm	£2227 per sqm	£2584 per sqm	£2871 per sqm	£3261 per sqm	£3409 per sqm		Current		
Sales value £per sq m									Sales value £per sq m		(10% real growth)	(25% real growth)
£3,444	8	8	8	8	8	8	8	8	£3,444	A		
£4,198	8	8	<u>®</u>	8	8	8	8	8	£4,198		A	
£4,951	8	8	<u>®</u>	8	8	8	8	8	£4,951			
£5,705	8	8	<u>®</u>	8	8	8	8	8	£5,705			
£6,458	8	8	®	8	8	8	8	8	£6,458			_
£7,212	8	8	®	8	8	8	8	8	£7,212			
£7,965	8	8	<u>©</u>	8	8	8	8	8	£7,965			
£8,719	8	8	0	8	8	8	8	8	£8,719			
£9,472	©	(3)	0	8	8	8	8	8	£9,472			
£10,226	(3)	(3)	0	9	0	0	(3)	8	£10,226	V		
£10,979	<u>©</u>	<u>©</u>	0	8	8	<u>©</u>	<u>©</u>	8	£10,979		V	
£11,733	(2)	(3)	0	(8)	(3)	(9)	(8)	(8)	£11,733			_
£12,486	(2)	(8)	0	8	0	0	(8)	0	£12,486			
£13,240	0	9	0	(8)		<u>U</u>	9	0	£13,240			V

RLVs less existing use value	£11,620,000 per hectare	Industrial/Storage/Distribution
	£4,704,453 per acre	

Density -												
units/ha ->	100 uph	150 uph	200 uph	250 uph	300 uph	350 uph	450 uph	625 uph		Value ranges		
Build costs ->	£1554 per sqm	£1554 per sqm	£2087 per sqm	£2227 per sqm	£2584 per sqm	£2871 per sqm	£3261 per sqm	£3409 per sqm		Current	Inflated	Inflated
Sales value									Sales value		(10% real growth)	(25% real growth)
per sq m									per sq m			
£3,444	8	8	8	8	8	8	8	8	£3,444	A		
£4,198	8	8	8	8	8	8	8	<u>®</u>	£4,198		A	
£4,951	8	8	8	8	8	8	8	8	£4,951			
£5,705	8	8	8	8	8	8	8	8	£5,705			
£6,458	8	<u>@</u>	8	8	8	8	8	8	£6,458			T T
£7,212	8	0	(0)	8	8	8	8	⊗	£7,212			
£7,965	©	0	0	0	0	8	8	⊗	£7,965			
£8,719	©	0	8	0	0	8	8	⊗	£8,719			
£9,472	©	0	0	9	0	0	8	⊗	£9,472			
£10,226	©	0	0	9	0	9	(0	£10,226	V		
£10,979	©	0	0	9	0	9	(0	£10,979		V	
£11,733	©	(9)	0	9	8	9	0	8	£11,733			
£12,486	9	0	0	0	0	9	0	(8)	£12,486			
C42 240	<u> </u>	(3)	(3)	<u>@</u>	<u> </u>	<u>(A)</u>	(2)	3	C42 240			I

RLVs less existing use value	£6,000,000 per hectare £2,429,150 per acre	Car Parking sites etc

Density -												
units/ha ->	100 uph	150 uph	200 uph	250 uph	300 uph	350 uph	450 uph	625 uph			Value ranges	
Build costs ->	£1554 per sqm	£1554 per sqm	£2087 per sqm	£2227 per sqm	£2584 per sqm	£2871 per sqm	£3261 per sqm	£3409 per sqm		Current	Inflated	Inflated
Sales value									Sales value		(10% real growth)	(25% real growth)
£per sq m									£per sq m			
£3,444	8	8	8	8	8	8	8	8	£3,444	<u> </u>		
£4,198	8	8	8	8	8	8	8	8	£4,198		A	
£4,951	8	0	8	8	8	8	8	⊗	£4,951			A
£5,705	8	0	8	8	8	8	8	⊗	£5,705			
£6,458	8	C	0	8	8	8	8	8	£6,458			1
£7,212	8	8	(3)	9	8	8	8	8	£7,212			
£7,965	8	8	8	<u> </u>	©	8	8	8	£7,965			
£8,719	8	8	(3)	8	©	8	8	8	£8,719			
£9,472	8	8	8	8	(3)	8	<u>©</u>	8	£9,472			
£10,226	8	8	8	8	(8)	8	<u>©</u>	8	£10,226			
£10,979	8	8	③	8	8	8	3	©	£10,979		V	
£11,733	<u> </u>	8	8	8	8	8	8	8	£11,733			
£12,486	3	8	8	8	(3)	8	8	8	£12,486			
£13,240	3	8	8	8	©	8	<u> </u>	8	£13,240			▼

RLVs less existing use value	£4,000,000 per hectare	Community sites/backlands
	£1,619,433 per acre	

Density - units/ha ->	100 uph	150 uph	200 uph	250 uph	300 uph	350 uph	450 uph	625 uph			Value ranges	
Build costs ->		£1554 per sqm								Current	Inflated	Inflated
Sales value									Sales value		(10% real growth)	(25% real growth)
per sq m									per sq m			
£3,444	8	8	8	8	8	8	8	8	£3,444	A		
£4,198	8	8	8	8	8	8	8	8	£4,198		A	
£4,951	9	8	8	8	8	8	8	8	£4,951			
£5,705	<u> </u>	8	<u>©</u>	8	8	8	8	8	£5,705			
£6,458	8	0	8	(3)	8	8	8	8	£6,458			_
£7,212	8	0	8	<u>()</u>	0	8	8	8	£7,212			
£7,965	8	8	8	8	0	8	8	8	£7,965			
£8,719	8	8	0	8	0	0	8	8	£8,719			
£9,472	9	0	9	9	0	0	©	8	£9,472			
£10,226	0	8	9	8	0	0	(3)	(9)	£10,226	V		
£10,979	9	8	9	<u>(9)</u>	0	0	(3)	9	£10,979		V	
£11,733	9	8	9	<u> </u>	0	0	0	9	£11,733			_
£12,486	(9)	8	<u>©</u>	0	0	0	9	0	£12,486			
£13,240	(9)	8	<u>©</u>	0	0	0	9	0	£13,240			V

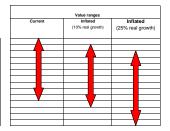
MODEL 1	2								
Density -	`		ı		ı	ı			1
ınits/ha ->	100 uph	150 uph	200 uph	250 uph	300 uph	350 uph	450 uph	625 uph	
ilitaria >	100 upii	100 0011	200 upii	200 april	ooo apii	000 upii	400 apri	OLO Upii	1
uild costs ->	£1554 per sqm	£1554 per sqm	£2087 per sqm	£2227 per sqm	£2584 per sqm	£2871 per sqm	£3261 per sqm	£3409 per sqm	f
ales value									Sales val
er sm									per sm
£3,444	2,225,071	3,106,401	- 5,813,956	- 14,948,223	- 25,971,725	- 42,361,231	- 68,451,727	- 106,199,041	£3
£4,198	4,650,533	6,716,999	- 933,518	- 8,859,777	- 18,665,589	- 33,893,886	- 57,739,466	- 91,356,705	£4
£4,951	7,152,880	10,414,874	3,970,663	- 2,628,466	- 11,200,806	- 25,242,678	- 46,841,119	- 76,256,538	£4
£5,705	9,715,167	14,223,063	8,932,971	3,631,147	- 3,598,306	- 16,407,608	- 35,756,684	- 60,898,538	£5
£6,458	12,120,749	17,798,348	13,617,314	9,504,788	3,550,331	- 7,940,262	- 25,044,423	- 46,056,204	£6
£7,212	14,604,684	21,490,084	18,390,444	15,490,082	10,775,723	573,931	- 14,146,075	- 30,956,037	£7
£7,965	17,166,972	25,286,128	23,277,151	21,566,552	18,085,823	9,153,494	- 3,184,857	- 15,634,716	£7
£8,719	19,572,554	28,843,593	27,890,628	27,342,037	25,045,332	17,279,763	7,284,057	- 1,171,527	£8
£9,472	21,978,135	32,401,058	32,504,105	33,066,596	31,975,913	25,378,853	17,671,935	13,127,502	£9
£10,226	24,383,717	35,958,524	37,117,582	38,790,648	38,897,361	33,407,106	27,950,736	27,328,310	£10
£10,979	26,946,005	39,747,732	41,960,676	44,813,006	46,064,528	41,784,014	38,551,647	41,863,986	£10
£11,733	29,351,587	43,305,198	46,545,935	50,512,512	52,933,392	49,746,957	48,718,543	55,878,427	£11
£12,486	31,757,168	46,862,664	51,131,196	56,196,633	59,802,255	57,699,457	58,885,437	69,775,566	£12
£13,240	34,162,750	50,420,129	55,716,456	61,880,754	66,659,464	65,651,956	68,982,170	83,672,704	£13
ivate floor area	5,119	7,678	10,238	12,797	15,356	17,916	23,035	31,993	
RLVs less exist	ting use value			£15 £20 000	per hectare		Office		
LVS 1035 CAISE	ing use value			£6,323,887			Office		
		Incl premium t	o landowner		per acre per hectare				
		mor premium t	o idildomilei	210,144,000	per neotare				
Density -									1
nits/ha ->	100 uph	150 uph	200 uph	250 uph	300 uph	350 uph	450 uph	625 uph	
uild costs ->		£1554 per sqm					£3261 per sqm		1
ales value									Sales val
er sq m									per sq m
£3.444	- 16.518.929	- 15,637,599	- 24.557.956	- 33.692.223	- 44,715,725	- 61.105.231	- 87.195.727	- 124.943.041	£3
£4.198	- 14.093.467	- 12.027.001	- 19.677.518	- 27.603.777	- 37,409,589	- 52.637.886	- 76.483.466	- 110.100.705	£4
C4.0E4	14,000,407	0.220,426	14,772,227		20.044.006	42,000,000		05 000 530	

Aff Hsg	33%
% SR	60%
% SO	40%
S106 (private)	£1,500 per unit
S106 (affordable)	£1,500 per unit
CSH (uplift p.u. on PD)	Level 4
CSH (p.u. uplift on AH)	Level 4
Grant	Yes
Developer's profit	17%
CIL (per sqm)*	£250

Density -		1	l							1					
units/ha ->	100 uph	150 uph	200 uph	250 uph	300 uph	350 uph	450 uph	625 uph				Value r	anges		
Build costs ->	£1554 per sqm	£1554 per sqm	£2087 per sqm	£2227 per sqm	£2584 per sqm	£2871 per sqm	£3261 per sqm	£3409 per sqm		Current	t	Infla	ted	Infla	
Sales value									Sales value			(10% rea	growth)	(25% rea	I growth)
per sq m									per sq m						
£3,444	- 16,518,929	- 15,637,599	- 24,557,956	- 33,692,223	- 44,715,725	- 61,105,231	- 87,195,727	- 124,943,041	£3,444						
£4,198	- 14,093,467	- 12,027,001	- 19,677,518	- 27,603,777	- 37,409,589	- 52,637,886	- 76,483,466	- 110,100,705	£4,198				<u> </u>		
£4,951	- 11,591,120	- 8,329,126	- 14,773,337	- 21,372,466	- 29,944,806	- 43,986,678	- 65,585,119	- 95,000,538	£4,951						<u> </u>
£5,705	- 9,028,833	- 4,520,937	- 9,811,029	- 15,112,853	- 22,342,306	- 35,151,608	- 54,500,684	- 79,642,538	£5,705						\
£6,458	- 6,623,251	- 945,652	- 5,126,686	- 9,239,212	- 15,193,669	- 26,684,262	- 43,788,423	- 64,800,204	£6,458					4	7
£7,212	- 4,139,316	2,746,084	- 353,556	- 3,253,918	- 7,968,277	- 18,170,069	- 32,890,075	- 49,700,037	£7,212						
£7,965	- 1,577,028	6,542,128	4,533,151	2,822,552	- 658,177	- 9,590,506	- 21,928,857	- 34,378,716	£7,965						
£8,719	828,554	10,099,593	9,146,628	8,598,037	6,301,332	- 1,464,237	- 11,459,943	- 19,915,527	£8,719						
£9,472	3,234,135	13,657,058	13,760,105	14,322,596	13,231,913	6,634,853	- 1,072,065	- 5,616,498	£9,472						
£10,226	5,639,717	17,214,524	18,373,582	20,046,648	20,153,361	14,663,106	9,206,736	8,584,310	£10,226	V					
£10,979	8,202,005	21,003,732	23,216,676	26,069,006	27,320,528	23,040,014	19,807,647	23,119,986	£10,979				▼		
£11,733	10,607,587	24,561,198	27,801,935	31,768,512	34,189,392	31,002,957	29,974,543	37,134,427	£11,733						5
£12,486	13,013,168	28,118,664	32,387,196	37,452,633	41,058,255	38,955,457	40,141,437	51,031,566	£12,486	1					7 —
£13,240	15,418,750	31,676,129	36,972,456	43,136,754	47,915,464	46,907,956	50,238,170	64,928,704	£13,240					1	

RLVs less existing use value £11,620,000 per hectare Industrial/Storage/Distribution 64,704,453 per acre Incl premium to landowner 11,944,000 per hectare

Density -									
units/ha ->	100 uph	150 uph	200 uph	250 uph	300 uph	350 uph	450 uph	625 uph	
Build costs ->	£1554 per sqm	£1554 per sqm	£2087 per sqm	£2227 per sqm	£2584 per sqm	£2871 per sqm	£3261 per sqm	£3409 per sqm	
Sales value	•	•	•	•	•	•	•	•	Sales value
per sq m									per sq m
£3,444	- 11,718,929	- 10,837,599	- 19,757,956	- 28,892,223	- 39,915,725	- 56,305,231	- 82,395,727	- 120,143,041	£3,444
£4,198	- 9,293,467	- 7,227,001	- 14,877,518	- 22,803,777	- 32,609,589	- 47,837,886	- 71,683,466	- 105,300,705	£4,198
£4,951	- 6,791,120	- 3,529,126	- 9,973,337	- 16,572,466	- 25,144,806	- 39,186,678	- 60,785,119	- 90,200,538	£4,951
£5,705	- 4,228,833	279,063	- 5,011,029	- 10,312,853	- 17,542,306	- 30,351,608	- 49,700,684	- 74,842,538	£5,705
£6,458	- 1,823,251	3,854,348	- 326,686	- 4,439,212	- 10,393,669	- 21,884,262	- 38,988,423	- 60,000,204	£6,458
£7,212	660,684	7,546,084	4,446,444	1,546,082	- 3,168,277	- 13,370,069	- 28,090,075	- 44,900,037	£7,212
£7,965	3,222,972	11,342,128	9,333,151	7,622,552	4,141,823	- 4,790,506	- 17,128,857	- 29,578,716	£7,965
£8,719	5,628,554	14,899,593	13,946,628	13,398,037	11,101,332	3,335,763	- 6,659,943	- 15,115,527	£8,719
£9,472	8,034,135	18,457,058	18,560,105	19,122,596	18,031,913	11,434,853	3,727,935	- 816,498	£9,472
£10,226	10,439,717	22,014,524	23,173,582	24,846,648	24,953,361	19,463,106	14,006,736	13,384,310	£10,226
£10,979	13,002,005	25,803,732	28,016,676	30,869,006	32,120,528	27,840,014	24,607,647	27,919,986	£10,979
£11,733	15,407,587	29,361,198	32,601,935	36,568,512	38,989,392	35,802,957	34,774,543	41,934,427	£11,733
£12,486	17,813,168	32,918,664	37,187,196	42,252,633	45,858,255	43,755,457	44,941,437	55,831,566	£12,486
£13,240	20,218,750	36,476,129	41,772,456	47,936,754	52,715,464	51,707,956	55,038,170	69,728,704	£13,240



RLVs less existing use value

| Example | Exam

Density - units/ha ->	400	450	000	250 uph	300 uph	350 uph	450 uph	625 uph				
	100 uph	150 uph	200 uph								Value ranges	
Build costs ->	£1554 per sqm	£1554 per sqm	£2087 per sqm	£2227 per sqm	£2584 per sqm	£2871 per sqm	£3261 per sqm	£3409 per sqm		Current	Inflated	Inflated
Sales value									Sales value		(10% real growth)	(25% real growth)
per sq m									per sq m			
£3,444	- 4,974,929	- 4,093,599	- 13,013,956	- 22,148,223	- 33,171,725	- 49,561,231	- 75,651,727	- 113,399,041	£3,444			
£4,198	- 2,549,467	- 483,001	- 8,133,518	- 16,059,777	- 25,865,589	- 41,093,886	- 64,939,466	- 98,556,705	£4,198			
£4,951	- 47,120	3,214,874	- 3,229,337	- 9,828,466	- 18,400,806	- 32,442,678	- 54,041,119	- 83,456,538	£4,951			A
£5,705	2,515,167	7,023,063	1,732,971	- 3,568,853	- 10,798,306	- 23,607,608	- 42,956,684	- 68,098,538	£5,705			
£6,458	4,920,749	10,598,348	6,417,314	2,304,788	- 3,649,669	- 15,140,262	- 32,244,423	- 53,256,204	£6,458			1
£7,212	7,404,684	14,290,084	11,190,444	8,290,082	3,575,723	- 6,626,069	- 21,346,075	- 38,156,037	£7,212			
£7,965	9,966,972	18,086,128	16,077,151	14,366,552	10,885,823	1,953,494	- 10,384,857	- 22,834,716	£7,965			
£8,719	12,372,554	21,643,593	20,690,628	20,142,037	17,845,332	10,079,763	84,057	- 8,371,527	£8,719			
£9,472	14,778,135	25,201,058	25,304,105	25,866,596	24,775,913	18,178,853	10,471,935	5,927,502	£9,472			
£10,226	17,183,717	28,758,524	29,917,582	31,590,648	31,697,361	26,207,106	20,750,736	20,128,310	£10,226	V		
£10,979	19,746,005	32,547,732	34,760,676	37,613,006	38,864,528	34,584,014	31,351,647	34,663,986	£10,979		V	
£11,733	22,151,587	36,105,198	39,345,935	43,312,512	45,733,392	42,546,957	41,518,543	48,678,427	£11,733		-	
£12,486	24,557,168	39,662,664	43,931,196	48,996,633	52,602,255	50,499,457	51,685,437	62,575,566	£12,486			
£13,240	26,962,750	43,220,129	48,516,456	54,680,754	59,459,464	58,451,956	61,782,170	76,472,704	£13,240			■ ▼

Density - units/ha ->	100 uph	150 uph	200 uph	250 uph	300 uph	350 uph	450 uph	625 uph			Value ranges	
	£1554 per sqm									Current	Inflated	Inflated
	£1354 per sqiii	£1334 per sqiii	22007 per sqrii	ZZZZ7 pei aqiii	ZZJO4 per sqiii	2207 i per sqiii	23201 per sqiii			Current	(10% real growth)	(25% real growth)
Sales value									Sales value			(20% roar grown)
£per sq m									£per sq m			
£3,444	- 2,574,929	- 1,693,599	- 10,613,956	- 19,748,223	- 30,771,725	- 47,161,231	- 73,251,727	- 110,999,041	£3,444			
£4,198	- 149,467	1,916,999	- 5,733,518	- 13,659,777	- 23,465,589	- 38,693,886	- 62,539,466	- 96,156,705	£4,198			
£4,951	2,352,880	5,614,874	- 829,337	- 7,428,466	- 16,000,806	- 30,042,678	- 51,641,119	- 81,056,538	£4,951			
£5,705	4,915,167	9,423,063	4,132,971	- 1,168,853	- 8,398,306	- 21,207,608	- 40,556,684	- 65,698,538	£5,705			
£6,458	7,320,749	12,998,348	8,817,314	4,704,788	- 1,249,669	- 12,740,262	- 29,844,423	- 50,856,204	£6,458			7
£7,212	9,804,684	16,690,084	13,590,444	10,690,082	5,975,723	- 4,226,069	- 18,946,075	- 35,756,037	£7,212			
£7,965	12,366,972	20,486,128	18,477,151	16,766,552	13,285,823	4,353,494	- 7,984,857	- 20,434,716	£7,965			
£8,719	14,772,554	24,043,593	23,090,628	22,542,037	20,245,332	12,479,763	2,484,057	- 5,971,527	£8,719			
£9,472	17,178,135	27,601,058	27,704,105	28,266,596	27,175,913	20,578,853	12,871,935	8,327,502	£9,472			
£10,226	19,583,717	31,158,524	32,317,582	33,990,648	34,097,361	28,607,106	23,150,736	22,528,310	£10,226	V		
£10,979	22,146,005	34,947,732	37,160,676	40,013,006	41,264,528	36,984,014	33,751,647	37,063,986	£10,979		V	
£11,733	24,551,587	38,505,198	41,745,935	45,712,512	48,133,392	44,946,957	43,918,543	51,078,427	£11,733			
£12,486	26,957,168	42,062,664	46,331,196	51,396,633	55,002,255	52,899,457	54,085,437	64,975,566	£12,486			
£13,240	29,362,750	45,620,129	50,916,456	57,080,754	61,859,464	60,851,956	64,182,170	78,872,704	£13,240			V

Density -									1
units/ha ->	100 uph	150 uph	200 uph	250 uph	300 uph	350 uph	450 uph	625 uph	
Build costs ->	£1554 per sqm	£1554 per sqm	£2087 per sqm	£2227 per sqm	£2584 per sqm	£2871 per sqm	£3261 per sqm	£3409 per sqm	
Sales value									Sales value
psm									psm
£3,444	2,225,071	3,106,401	- 5,813,956	- 14,948,223	- 25,971,725	- 42,361,231	- 68,451,727	- 106,199,041	£3,444
£4,198	4,650,533	6,716,999	- 933,518	- 8,859,777	- 18,665,589	- 33,893,886	- 57,739,466	- 91,356,705	£4,198
£4,951	7,152,880	10,414,874	3,970,663	- 2,628,466	- 11,200,806	- 25,242,678	- 46,841,119	- 76,256,538	£4,951
£5,705	9,715,167	14,223,063	8,932,971	3,631,147	- 3,598,306	- 16,407,608	- 35,756,684	- 60,898,538	£5,705
£6,458	12,120,749	17,798,348	13,617,314	9,504,788	3,550,331	- 7,940,262	- 25,044,423	- 46,056,204	£6,458
£7,212	14,604,684	21,490,084	18,390,444	15,490,082	10,775,723	573,931	- 14,146,075	- 30,956,037	£7,212
£7,965	17,166,972	25,286,128	23,277,151	21,566,552	18,085,823	9,153,494	- 3,184,857	- 15,634,716	£7,965
£8,719	19,572,554	28,843,593	27,890,628	27,342,037	25,045,332	17,279,763	7,284,057	- 1,171,527	£8,719
£9,472	21,978,135	32,401,058	32,504,105	33,066,596	31,975,913	25,378,853	17,671,935	13,127,502	£9,472
£10,226	24,383,717	35,958,524	37,117,582	38,790,648	38,897,361	33,407,106	27,950,736	27,328,310	£10,226
£10,979	26,946,005	39,747,732	41,960,676	44,813,006	46,064,528	41,784,014	38,551,647	41,863,986	£10,979
£11,733	29,351,587	43,305,198	46,545,935	50,512,512	52,933,392	49,746,957	48,718,543	55,878,427	£11,733
£12,486	31,757,168	46,862,664	51,131,196	56,196,633	59,802,255	57,699,457	58,885,437	69,775,566	£12,486
£13.240	34.162.750	50.420.129	55.716.456	61.880.754	66,659,464	65.651.956	68.982.170	83.672.704	£13,240

Aff Hsg	33%
% SR	60%
% SO	40%
S106 (private)	£1,500 per unit
S106 (affordable)	£1,500 per unit
CSH (% uplift on Private	0%
CSH (% uplift on AH)	0%
Grant	Yes
Developer's profi	17%

RLVs less existing use value	£15,620,000 per hectare	Office
	£6,323,887 per acre	

Density - units/ha ->	100 uph	150 uph	200 uph	250 uph	300 uph	350 uph	450 uph	625 uph			Value ranges	
Build costs->	£1554 per sqm	£1554 per sqm		£2227 per sqm	£2584 per sqm	£2871 per sqm	£3261 per sqm	£3409 per sqm		Current	Inflated	Inflated
Sales value	,								Sales value		(10% real growth)	(25% real growth)
£per sq m									£per sq m			
£3,444	8	8	8	8	8	8	8	8	£3,444	A		
£4,198	8	8	8	8	8	8	8	8	£4,198		A	
£4,951	8	8	8	8	8	8	8	8	£4,951			
£5,705	8	8	8	8	8	8	8	8	£5,705			
£6,458	8	8	8	8	8	8	8	8	£6,458			
£7,212	8	8	8	8	8	8	8	8	£7,212			
£7,965	8	8	0	8	8	8	8	8	£7,965			
£8,719	9	8	(9)	8	0	8	8	8	£8,719			
£9,472	0	0	0	<u> </u>	0	0	8	8	£9,472			
£10,226	(5)	<u> </u>	8	<u> </u>	(3)	8	3	0	£10,226	V		
£10,979	8	9	9	9	9	9	3	9	£10,979		V	
£11,733	<u> </u>	<u>(0)</u>	<u>©</u>	<u>(9)</u>	0	9	0	9	£11,733			
£12,486	(9)	8	<u>©</u>	<u>(8)</u>	9	8	8	(3)	£12,486			
£13,240	8	8	8	8	8	0	8	8	£13,240			

RLVs less existing use value	£11,620,000 per hectare	Industrial/Storage/Distribution
	£4,704,453 per acre	

Density -													
units/ha ->	100 uph	150 uph	200 uph	250 uph	300 uph	350 uph	450 uph	625 uph			Value ranges		
Build costs ->	£1554 per sqm	£1554 per sqm	£2087 per sqm	£2227 per sqm	£2584 per sqm	£2871 per sqm	£3261 per sqm	£3409 per sqm		Current	Inflated	Inflated	
Sales value									Sales value		(10% real growth)	(25% real gro	owth)
per sq m									per sq m				
£3,444	8	8	8	8	8	8	8	8	£3,444	A			
£4,198	8	8	8	8	8	8	8	8	£4,198		A		
£4,951	8	8	8	8	8	8	8	8	£4,951				
£5,705	8	8	8	8	8	8	8	8	£5,705				
£6,458	8	8	8	8	8	8	8	8	£6,458				
£7,212	8	8	<u>©</u>	8	8	8	8	8	£7,212				
£7,965	8	8	<u>©</u>	8	<u> </u>	8	8	8	£7,965				
£8,719	8	8	<u>©</u>	8	©	©	8	8	£8,719				
£9,472	8	8	<u> </u>	3	0	©	<u> </u>	8	£9,472				
£10,226	8	8	<u> </u>	8	0	8	<u> </u>	<u> </u>	£10,226	V			
£10,979	8	8	<u> </u>	8	8	8	<u> </u>	<u> </u>	£10,979		V		
£11,733	<u>(8)</u>	8	(9)	9	0	9	(9)	(9)	£11,733				
£12,486	<u>(8)</u>	8	(9)	9	0	9	(3)	(8)	£12,486				
£13,240	(2)	<u>©</u>	(9)	(3)	<u>©</u>	<u> </u>	<u>©</u>	<u> </u>	£13,240			I V	

RLVs less exist	ing use value			£6,000,000 £2,429,150	per hectare per acre		Car Parking sit	es etc
Density -	100 uph	150 uph	200 unh	250 unh	300 uph	350 unh	450 uph	624

RLVs less exist	ting use value			£6,000,000 £2,429,150	per hectare per acre		Car Parking sit	es etc				
Density - units/ha ->	100 uph	150 uph	200 uph	250 uph	300 uph	350 uph	450 uph	625 uph			Value ranges	
Build costs ->		£1554 per sqm								Current	Inflated	Inflated
Sales value £per sq m									Sales value £per sq m		(10% real growth)	(25% real growth)
£3,444	8	8	8	8	8	8	8	8	£3,444	A		
£4,198	8	8	8	8	8	8	8	8	£4,198		A	
£4,951	8	8	8	8	8	8	8	8	£4,951			A
£5,705	8	8	8	8	8	8	8	8	£5,705			
£6,458	0	8	(9)	8	8	8	8	8	£6,458			7
£7,212	(3)	0	(3)	9	0	8	8	8	£7,212			
£7,965	(9)	0	0	9	0	9	8	8	£7,965			
£8,719	(4)	0	<u>©</u>	8	(9	(8	£8,719			
£9,472	(3)	<u>©</u>	(3)	0	9	9	<u> </u>	8	£9,472			
£10,226	③	8	(2)	8	(9)	9	8	<u>©</u>	£10,226	V		
£10,979	8	0	0	8	0	9	0	<u> </u>	£10,979		V	
£11,733	8	0	0	8	0	9	0	0	£11,733			
£12,486	8	0	0	0	0	9	0	0	£12,486			
£13,240	8	8	8	8	69	9	8	<u> </u>	£13,240			V

RLVs less existing use value	£4,000,000 per hectare	Community sites/backlands
	£1,619,433 per acre	

Density - units/ha ->	100 uph	150 uph	200 uph	250 uph	300 uph	350 uph	450 uph	625 uph			Value ranges	
Build costs ->						£2871 per sqm				Current	Inflated	Inflated
Sales value									Sales value		(10% real growth)	(25% real growth)
per sq m									per sq m			
£3,444	8	8	8	8	8	8	8	8	£3,444			
£4,198	8	©	8	8	8	8	8	8	£4,198		A	
£4,951	(3)	(3)	8	8	8	8	8	8	£4,951			A
£5,705	<u>©</u>	8	(3)	8	8	8	8	8	£5,705			
£6,458	<u>©</u>	8	(3)	9	8	8	8	8	£6,458			1
£7,212	<u> </u>	<u>©</u>	<u>©</u>	(3)	<u> </u>	8	8	8	£7,212			
£7,965	8	8	8	8	0	0	8	8	£7,965			
£8,719	8	8	8	8	0	0	8	8	£8,719			
£9,472	(3)	<u>©</u>	9	8	<u> </u>	(3)	<u>©</u>	©	£9,472			
£10,226	©	8	0	8	0	0	(3)	0	£10,226	V		
£10,979	(8	9		0	0	(3)	(£10,979		V	
£11,733	0	<u>©</u>	0)	0	<u>(0)</u>	(9)	9	<u>©</u>	£11,733			1 4
£12,486	0	8	0	0	0	9	9	<u>©</u>	£12,486			
£13,240	(0	0	(3)	0	0	(8)	0	£13,240			V

MODEL	14								
Density -									
units/ha ->	100 uph	150 uph	200 uph	250 uph	300 uph	350 uph	450 uph	625 uph	
Build costs ->	£1554 per sqm	£1554 per sqm	£2087 per sqm	£2227 per sqm	£2584 per sqm	£2871 per sqm	£3261 per sqm	£3409 per sqm	
Sales value									Sales value
per sm									per sm
									•
£3,444	2,403,647	3,375,563	- 5,392,640	- 14,408,889	- 25,291,106	- 41,532,633	- 67,326,943	- 104,580,775	£3,444
£4,198	4,829,109	6,986,160	- 518,136	- 8,320,443	- 17,984,971	- 33,065,287	- 56,614,682	- 89,738,440	£4,198
£4,951	7,328,967	10,680,083	4,380,106	- 2,096,652	- 10,520,187	- 24,414,080	- 45,716,335	- 74,638,274	£4,951
£5,705	9,891,255	14,488,272	9,336,468	4,155,435	- 2,927,176	- 15,579,010	- 34,631,900	- 59,280,274	£5,705
£6,458	12,296,837	18,063,557	14,014,858	10,021,540	4,211,963	- 7,111,664	- 23,919,639	- 44,437,939	£6,458
£7,212	14,780,771	21,755,294	18,787,987	15,999,292	11,427,845	1,379,651	- 13,021,291	- 29,337,772	£7,212
£7,965	17,343,059	25,547,978	23,668,735	22,075,761	18,737,945	9,955,691	- 2,075,434	- 14,038,017	£7,965
£8,719	19,748,641	29,105,444	28,282,212	27,844,199	25,687,934	18,074,023	8,378,102	403,581	£8,719
£9,472	22,154,223	32,662,910	32,895,689	33,568,252	32,618,515	26,161,642	18,750,583	14,680,995	£9,472
£10,226	24,559,804	36,220,375	37,509,166	39,292,305	39,530,432	34,189,895	29,029,385	28,860,163	£10,226
£10,979	27,122,092	40,009,584	42,346,294	45,314,662	46,697,600	42,565,761	39,614,883	43,395,839	£10,979
£11,733	29,527,674	43,567,049	46,931,554	51,006,608	53,566,464	50,518,261	49,781,778	57,388,617	£11,733
£12,486	31,933,256	47,124,515	51,516,814	56,690,729	60,435,327	58,470,760	59,948,673	71,285,756	£12,486
£13,240	34,338,837	50,681,980	56,102,074	62,374,850	67,282,993	66,423,260	70,029,975	85,182,894	£13,240
Private floor area	5,119	7,678	10,238	12,797	15,356	17,916	23,035	31,993	

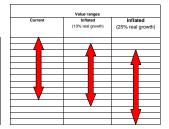
Aff Hsg	33%
% SR	50%
% SO	50%
S106 (private)	£1,500 per unit
S106 (affordable)	£1,500 per unit
CSH (uplift p.u. on PD)	Level 4
CSH (p.u. uplift on AH)	Level 4
Grant	Yes
Developer's profit	17%
CIL (per sqm)*	£250

Density -														
units/ha ->	100 uph	150 uph	200 uph	250 uph	300 uph	350 uph	450 uph	625 uph			Value ra	nges		
Build costs ->	£1554 per sqm	£1554 per sqm	£2087 per sqm	£2227 per sqm	£2584 per sqm	£2871 per sqm	£3261 per sqm	£3409 per sqm		Current	Inflat	ed	Infla	
Sales value									Sales value		(10% real	growth)	(25% rea	growth)
per sq m									per sq m					
£3,444	- 16,340,353	- 15,368,437	- 24,136,640	- 33,152,889	- 44,035,106	- 60,276,633	- 86,070,943	- 123,324,775	£3,444	A				
£4,198	- 13,914,891	- 11,757,840	- 19,262,136	- 27,064,443	- 36,728,971	- 51,809,287	- 75,358,682	- 108,482,440	£4,198		/	\		
£4,951	- 11,415,033	- 8,063,917	- 14,363,894	- 20,840,652	- 29,264,187	- 43,158,080	- 64,460,335	- 93,382,274	£4,951			\	1	
£5,705	- 8,852,745	- 4,255,728	- 9,407,532	- 14,588,565	- 21,671,176	- 34,323,010	- 53,375,900	- 78,024,274	£5,705					
£6,458	- 6,447,163	- 680,443	- 4,729,142	- 8,722,460	- 14,532,037	- 25,855,664	- 42,663,639	- 63,181,939	£6,458				4	r
£7,212	- 3,963,229	3,011,294	43,987	- 2,744,708	- 7,316,155	- 17,364,349	- 31,765,291	- 48,081,772	£7,212					
£7,965	- 1,400,941	6,803,978	4,924,735	3,331,761	- 6,055	- 8,788,309	- 20,819,434	- 32,782,017	£7,965					
£8,719	1,004,641	10,361,444	9,538,212	9,100,199	6,943,934	- 669,977	- 10,365,898	- 18,340,419	£8,719					
£9,472	3,410,223	13,918,910	14,151,689	14,824,252	13,874,515	7,417,642	6,583	- 4,063,005	£9,472			L		
£10,226	5,815,804	17,476,375	18,765,166	20,548,305	20,786,432	15,445,895	10,285,385	10,116,163	£10,226	V				
£10,979	8,378,092	21,265,584	23,602,294	26,570,662	27,953,600	23,821,761	20,870,883	24,651,839	£10,979			7 —		
£11,733	10,783,674	24,823,049	28,187,554	32,262,608	34,822,464	31,774,261	31,037,778	38,644,617	£11,733				7	5
£12,486	13,189,256	28,380,515	32,772,814	37,946,729	41,691,327	39,726,760	41,204,673	52,541,756	£12,486					
£13,240	15,594,837	31,937,980	37,358,074	43,630,850	48,538,993	47,679,260	51,285,975	66,438,894	£13,240				_	

RLVs less existing use value

E11,620,000 per hectare
E4,704,435 per acre
Incl premium to landowner
E1,944,000 per hectare
E3,944,000 per hectare

Density -									1
units/ha ->	100 uph	150 uph	200 uph	250 uph	300 uph	350 uph	450 uph	625 uph	
Build costs ->	£1554 per sqm	£1554 per sqm	£2087 per sqm	£2227 per sqm	£2584 per sqm	£2871 per sqm	£3261 per sqm	£3409 per sqm	
Sales value			•	•	•		•		Sales value
per sq m									per sq m
£3,444	- 11,540,353	- 10,568,437	- 19,336,640	- 28,352,889	- 39,235,106	- 55,476,633	- 81,270,943	- 118,524,775	£3,444
£4,198	- 9,114,891	- 6,957,840	- 14,462,136	- 22,264,443	- 31,928,971	- 47,009,287	- 70,558,682	- 103,682,440	£4,198
£4,951	- 6,615,033	- 3,263,917	- 9,563,894	- 16,040,652	- 24,464,187	- 38,358,080	- 59,660,335	- 88,582,274	£4,951
£5,705	- 4,052,745	544,272	- 4,607,532	- 9,788,565	- 16,871,176	- 29,523,010	- 48,575,900	- 73,224,274	£5,705
£6,458	- 1,647,163	4,119,557	70,858	- 3,922,460	- 9,732,037	- 21,055,664	- 37,863,639	- 58,381,939	£6,458
£7,212	836,771	7,811,294	4,843,987	2,055,292	- 2,516,155	- 12,564,349	- 26,965,291	- 43,281,772	£7,212
£7,965	3,399,059	11,603,978	9,724,735	8,131,761	4,793,945	- 3,988,309	- 16,019,434	- 27,982,017	£7,965
£8,719	5,804,641	15,161,444	14,338,212	13,900,199	11,743,934	4,130,023	- 5,565,898	- 13,540,419	£8,719
£9,472	8,210,223	18,718,910	18,951,689	19,624,252	18,674,515	12,217,642	4,806,583	736,995	£9,472
£10,226	10,615,804	22,276,375	23,565,166	25,348,305		20,245,895	15,085,385	14,916,163	£10,226
£10,979	13,178,092	26,065,584	28,402,294	31,370,662	32,753,600	28,621,761	25,670,883	29,451,839	£10,979
£11,733	15,583,674	29,623,049	32,987,554	37,062,608	39,622,464	36,574,261	35,837,778	43,444,617	£11,733
£12,486	17,989,256	33,180,515	37,572,814	42,746,729	46,491,327	44,526,760	46,004,673	57,341,756	£12,486
£13,240	20,394,837	36,737,980	42,158,074	48,430,850	53,338,993	52,479,260	56,085,975	71,238,894	£13,240



RLVs less existing use value 25,000,000 per hectare 22,429,150 per acre 1ccl premium to landowner 27,200,000 per hectare 22,429,150 per acre

Density -	400	450	000	050	000	050	450	005				
units/ha ->	100 uph	150 uph	200 uph	250 uph	300 uph	350 uph	450 uph	625 uph	1		Value ranges	
Build costs ->	£1554 per sqm	£1554 per sqm	£2087 per sqm	£2227 per sqm	£2584 per sqm	£2871 per sqm	£3261 per sqm	£3409 per sqm		Current	Inflated	Inflated
Sales value									Sales value		(10% real growth)	(25% real growth)
per sq m									per sq m			
£3,444	- 4,796,353	- 3,824,437	- 12,592,640	- 21,608,889	- 32,491,106	- 48,732,633	- 74,526,943	- 111,780,775	£3,444	A		
£4,198	- 2,370,891	- 213,840	- 7,718,136	- 15,520,443	- 25,184,971	- 40,265,287	- 63,814,682	- 96,938,440	£4,198			
£4,951	128,967	3,480,083	- 2,819,894	- 9,296,652	- 17,720,187	- 31,614,080	- 52,916,335	- 81,838,274	£4,951			
£5,705	2,691,255	7,288,272	2,136,468	- 3,044,565	- 10,127,176	- 22,779,010	- 41,831,900	- 66,480,274	£5,705			
£6,458	5,096,837	10,863,557	6,814,858	2,821,540	- 2,988,037	- 14,311,664	- 31,119,639	- 51,637,939	£6,458			4
£7,212	7,580,771	14,555,294	11,587,987	8,799,292	4,227,845	- 5,820,349	- 20,221,291	- 36,537,772	£7,212			
£7,965	10,143,059	18,347,978	16,468,735	14,875,761	11,537,945	2,755,691	- 9,275,434	- 21,238,017	£7,965			
£8,719	12,548,641	21,905,444	21,082,212	20,644,199	18,487,934	10,874,023	1,178,102	- 6,796,419	£8,719			
£9,472	14,954,223	25,462,910	25,695,689	26,368,252	25,418,515	18,961,642	11,550,583	7,480,995	£9,472			
£10,226	17,359,804	29,020,375	30,309,166	32,092,305	32,330,432	26,989,895	21,829,385	21,660,163	£10,226	V		
£10,979	19,922,092	32,809,584	35,146,294	38,114,662	39,497,600	35,365,761	32,414,883	36,195,839	£10,979			
£11,733	22,327,674	36,367,049	39,731,554	43,806,608	46,366,464	43,318,261	42,581,778	50,188,617	£11,733			
£12,486	24,733,256	39,924,515	44,316,814	49,490,729	53,235,327	51,270,760	52,748,673	64,085,756	£12,486			
£13,240	27,138,837	43,481,980	48,902,074	55,174,850	60,082,993	59,223,260	62,829,975	77,982,894	£13,240			V

Density - units/ha ->	100 uph	150 uph	200 uph	250 uph	300 uph	350 uph	450 uph	625 uph				
											Value ranges	
Build costs ->	£1554 per sqm	£1554 per sqm	£2087 per sqm	£2227 per sqm	£2584 per sqm	£2871 per sqm	£3261 per sqm	£3409 per sqm		Current	Inflated	Inflated
Sales value									Sales value		(10% real growth)	(25% real growth)
£per sq m									£per sq m			
£3,444	- 2,396,353	- 1,424,437	- 10,192,640	- 19,208,889	- 30,091,106	- 46,332,633	- 72,126,943	- 109,380,775	£3,444			
£4,198	29,109	2,186,160	- 5,318,136	- 13,120,443	- 22,784,971	- 37,865,287	- 61,414,682	- 94,538,440	£4,198	_	1 A	
£4,951	2,528,967	5,880,083	- 419,894	- 6,896,652	- 15,320,187	- 29,214,080	- 50,516,335	- 79,438,274	£4,951			A
£5,705	5,091,255	9,688,272	4,536,468	- 644,565	- 7,727,176	- 20,379,010	- 39,431,900	- 64,080,274	£5,705			
£6,458	7,496,837	13,263,557	9,214,858	5,221,540	- 588,037	- 11,911,664	- 28,719,639	- 49,237,939	£6,458			
£7,212	9,980,771	16,955,294	13,987,987	11,199,292	6,627,845	- 3,420,349	- 17,821,291	- 34,137,772	£7,212			
£7,965	12,543,059	20,747,978	18,868,735	17,275,761	13,937,945	5,155,691	- 6,875,434	- 18,838,017	£7,965			
£8,719	14,948,641	24,305,444	23,482,212	23,044,199	20,887,934	13,274,023	3,578,102	- 4,396,419	£8,719			
£9,472	17,354,223	27,862,910	28,095,689	28,768,252	27,818,515	21,361,642	13,950,583	9,880,995	£9,472			
£10,226	19,759,804	31,420,375	32,709,166	34,492,305	34,730,432	29,389,895	24,229,385	24,060,163	£10,226	V		
£10,979	22,322,092	35,209,584	37,546,294	40,514,662	41,897,600	37,765,761	34,814,883	38,595,839	£10,979			
£11,733	24,727,674	38,767,049	42,131,554	46,206,608	48,766,464	45,718,261	44,981,778	52,588,617	£11,733			
£12,486	27,133,256	42,324,515	46,716,814	51,890,729	55,635,327	53,670,760	55,148,673	66,485,756	£12,486			
£13,240	29,538,837	45,881,980	51,302,074	57,574,850	62,482,993	61,623,260	65,229,975	80,382,894	£13,240			V

Density -									1
units/ha ->	100 uph	150 uph	200 uph	250 uph	300 uph	350 uph	450 uph	625 uph	
									_
Build costs ->	£1554 per sqm	£1554 per sqm	£2087 per sqm	£2227 per sqm	£2584 per sqm	£2871 per sqm	£3261 per sqm	£3409 per sqm	
Sales value									Sales value
psm									psm
£3,444	2,403,647	3,375,563	- 5,392,640	- 14,408,889		- 41,532,633	- 67,326,943	- 104,580,775	£3,444
£4,198	4,829,109	6,986,160	- 518,136	- 8,320,443		- 33,065,287	- 56,614,682	- 89,738,440	
£4,951	7,328,967	10,680,083	4,380,106	- 2,096,652		- 24,414,080	- 45,716,335	- 74,638,274	£4,951
£5,705	9,891,255		9,336,468	4,155,435			- 34,631,900	- 59,280,274	£5,705
£6,458	12,296,837	18,063,557	14,014,858	10,021,540	4,211,963	- 7,111,664	- 23,919,639	- 44,437,939	
£7,212	14,780,771	21,755,294	18,787,987	15,999,292	11,427,845	1,379,651	- 13,021,291	- 29,337,772	£7,212
£7,965	17,343,059	25,547,978	23,668,735	22,075,761	18,737,945	9,955,691	- 2,075,434	- 14,038,017	£7,965
£8,719	19,748,641	29,105,444	28,282,212	27,844,199	25,687,934	18,074,023	8,378,102	403,581	£8,719
£9,472	22,154,223	32,662,910	32,895,689	33,568,252	32,618,515	26,161,642	18,750,583	14,680,995	£9,472
£10,226	24,559,804	36,220,375	37,509,166	39,292,305	39,530,432	34,189,895	29,029,385	28,860,163	£10,226
£10,979	27,122,092	40,009,584	42,346,294	45,314,662	46,697,600	42,565,761	39,614,883	43,395,839	£10,979
£11,733	29,527,674	43,567,049	46,931,554	51,006,608	53,566,464	50,518,261	49,781,778	57,388,617	£11,733
£12,486	31,933,256	47,124,515	51,516,814	56,690,729	60,435,327	58,470,760	59,948,673	71,285,756	£12,486
£13.240	34.338.837	50.681.980	56.102.074	62.374.850	67.282.993	66.423.260	70.029.975	85.182.894	£13,240

Aff Hsg	33%
% SR	50%
% SO	50%
S106 (private)	£1,500 per unit
S106 (affordable)	£1,500 per unit
CSH (% uplift on Private	0%
CSH (% uplift on AH)	0%
Grant	Yes
Developer's profi	17%

RLVs less existing use value	£15,620,000 per hectare	Office
	£6,323,887 per acre	

Density - units/ha ->	100 uph	150 uph	200 uph	250 uph	300 uph	350 uph	450 uph	625 uph			Value ranges	
Build costs->		£1554 per sqm								Current	Inflated	Inflated
Sales value	E 1004 per aqui	21004 per oqui	EE007 per oqui	EEEE por oqui	EEOO4 per oqui	ELOT I per aqui	LOLO I por oqui		Sales value	Guiteik	(10% real growth)	(25% real growth)
£per sq m									£per sq m			
£3,444	8	8	8	8	8	8	8	8	£3,444	A		
£4,198	8	8	8	8	8	8	8	8	£4,198		A	
£4,951	8	8	8	8	8	8	8	8	£4,951			A
£5,705	8	8	8	8	8	8	8	⊗	£5,705			
£6,458	8	8	8	8	8	8	8	⊗	£6,458			
£7,212	8	(0)	0	8	8	8	8	⊗	£7,212			
£7,965	8	8	0	0	8	8	8	⊗	£7,965			
£8,719	0	8	(9)	8	8	8	8	®	£8,719			
£9,472	0	8	(3)	8	8	8	(3)	<u>®</u>	£9,472			
£10,226	0	0	0		0	9	(3)	0	£10,226	V		
£10,979	9	0	©	8	©	9	(3)	0	£10,979		V	
£11,733	9	0	<u> </u>	0	0	0	0	8	£11,733			
£12,486	9	0	<u>©</u>	0	0	0	9	<u>©</u>	£12,486			
£13,240	8	(3)	8		<u>©</u>	8	<u> </u>	0	£13,240			V

RLVs less existing use value	£11,620,000 per hectare	Industrial/Storage/Distribution
	£4,704,453 per acre	

ensity - nits/ha ->	100 uph	150 uph	200 uph	250 uph	300 uph	350 uph	450 uph	625 uph			Value ranges	
uild costs ->	£1554 per sqm	£1554 per sqm	£2087 per sqm	£2227 per sqm	£2584 per sqm	£2871 per sqm	£3261 per sqm	£3409 per sqm		Current	Inflated	Inflated
ales value									Sales value		(10% real growth)	(25% real growth
er sq m									per sq m			
£3,444	8	8	8	8	8	8	8	8	£3,444	A		
£4,198	8	8	8	8	8	8	8	8	£4,198		A	
£4,951	8	8	8	8	8	8	8	8	£4,951			
£5,705	8	©	8	8	8	8	8	8	£5,705			
£6,458	8	©	8	8	8	8	8	8	£6,458			
£7,212	8	8	89	8	8	8	8	8	£7,212			
£7,965	8	8	89	8	89	8	8	8	£7,965			
£8,719	8	8	8	8	8	8	8	8	£8,719			
£9,472	8	8	8	8	0	8	8	0	£9,472			
£10,226	8	8	0	9	0	0	8	0	£10,226			
£10,979	8	0	(0	0	8	0	8	£10,979		V	
£11,733	0	0	(9)	(6)	(9)	8	8	<u> </u>	£11,733			
£12,486	89	©	8	8	(3)	8	(3)	8	£12,486			
£13,240	<u>(3)</u>		(6)		(3)	(6)	®		£13,240			I V

RLVs less existing use value	£6.000.000 per hectare	Car Parking sites et
NETO 1000 CXIOLING GOC VALGO	£2,429,150 per acre	our running show th
	22,425,100 per dore	

£13,240	8	8	(5)	8	8	<u>©</u>	8	8	£13,240			V
RLVs less exist	ing use value											
Density - units/ha ->	100 uph	150 uph	200 uph	250 uph	300 uph	350 uph	450 uph	625 uph			Value ranges	
Build costs ->	£1554 per sqm	£1554 per sqm	£2087 per sqm	£2227 per sqm	£2584 per sqm	£2871 per sqm	£3261 per sqm	£3409 per sqm		Current	Inflated	Inflated
Sales value £per sq m									Sales value £per sq m		(10% real growth)	(25% real growth)
£3,444	8	8	8	8	8	8	8	8	£3,444	<u> </u>		
£4,198	8	8	8	8	8	8	8	8	£4,198		A	
£4,951	8	<u>(3)</u>	8	8	8	8	8	8	£4,951			A
£5,705	8	<u>(3)</u>	8	8	8	8	8	8	£5,705			
£6,458	8	<u> </u>	(5)	8	8	8	8	8	£6,458			1
£7,212	(9)	<u> </u>	(5)	8	(3)	8	8	8	£7,212			
£7,965	(9)	<u>(3)</u>	(6)	8	(3)	(9)	8	8	£7,965			
£8,719	(9)	(9)	(3)	8	(3)	(9)	0	8	£8,719			
£9,472	(6)	(9)	(9)	(9)	(9)	(9)	0	(9)	£9,472			
£10,226	8	8	8	8	©	<u> </u>	8	0	£10,226			
£10,979	(8)	(8)	(8)	8	(0)	(8)	8	(8)	£10,979		V V	
£11,733	8	<u>(3)</u>	8	8	<u>©</u>	<u> </u>	8	8	£11,733			4
£12,486	(9)	8	(9)	8	(8)	(9)	0	(0)	£12,486			
£13,240	8	<u> </u>	(5)	8	(3)	8	8	(3)	£13,240			V

RLVs less existing use value	£4,000,000 per hectare	Community sites/backlands
	£1,619,433 per acre	

Density - units/ha ->	100 uph	150 uph	200 uph	250 uph	300 uph	350 uph	450 uph	625 uph			Value ranges	
Build costs ->	£1554 per sqm									Current	Inflated	Inflated
Sales value									Sales value		(10% real growth)	(25% real growth)
per sq m									per sq m			
£3,444	8	8	8	8	8	8	8	8	£3,444	A		
£4,198	9	8	8	8	8	8	8	8	£4,198			
£4,951	<u> </u>	(2)	8	8	8	8	8	8	£4,951			
£5,705	<u>@</u>	<u>©</u>	<u>©</u>	8	8	8	8	8	£5,705			
£6,458	<u>@</u>	<u>©</u>	<u>©</u>	0	8	8	8	8	£6,458			T
£7,212	<u> </u>	3	(3)	<u> </u>	©	8	8	8	£7,212			
£7,965	©	(2)	(3)	©	©	8	8	8	£7,965			
£8,719	©	(3)	(3)	©	©	8	②	8	£8,719			
£9,472	(3)	③	(3)	3	0	8	③	0	£9,472			
£10,226	8	③	8	9	0	8	(3)	©	£10,226	V		
£10,979	<u> </u>	©	8	8	(2)	(3)	<u>©</u>	(3)	£10,979		▼	
£11,733	(9)	8	<u> </u>	9	9	0	0	9	£11,733			
£12,486	(9)	3	(3)	8	(9)	8	3	(3)	£12,486			
£13,240	<u> </u>	3	(2)	8	(9)	8		(3)	£13,240			V

MODEL 15	5								
Density -									
units/ha ->	100 uph	150 uph	200 uph	250 uph	300 uph	350 uph	450 uph	625 uph	
Build costs ->	£1554 per sqm	£1554 per sqm	£2087 per sqm	£2227 per sqm	£2584 per sqm	£2871 per sqm	£3261 per sqm	£3409 per sqm	
Sales value									Sales value
per sm									per sm
									•
£3,444	1,805,896	2,482,508	- 6,655,244	- 15,993,170	- 27,221,075	- 43,808,912	- 70,276,466	- 108,726,075	£3,444
£4,198	4,143,690	5,962,602	- 1,936,501	- 10,124,788	- 20,179,016	- 35,647,615	- 59,951,395	- 94,420,210	£4,198
£4,951	6,557,630	9,534,318	2,805,143	- 4,103,493	- 12,984,045	- 27,309,101	- 49,446,964	- 79,865,833	£4,951
£5,705	9,030,028	13,204,862	7,602,830	1,958,510	- 5,636,159	- 18,793,371	- 38,763,171	- 65,062,941	£5,705
£6,458	11,348,661	16,650,919	12,132,616	7,641,815	1,294,538	- 10,632,074	- 28,438,100	- 50,757,077	£6,458
£7,212	13,742,815	20,209,220	16,733,223	13,415,628	8,281,002	- 2,366,332	- 17,933,669	- 36,202,699	£7,212
£7,965	16,212,491	23,874,637	21,450,664	19,289,601	15,335,010	5,925,490	- 7,310,319	- 21,399,808	£7,965
£8,719	18,531,123	27,303,519	25,904,799	24,856,333	22,073,366	13,798,935	2,838,584	- 7,326,143	£8,719
£9,472	20,849,756	30,732,401	30,351,524	30,395,993	28,753,444	21,623,832	12,869,620	6,540,493	£9,472
£10,226	23,168,389	34,161,283	34,798,249	35,913,153	35,433,523	29,384,305	22,816,726	20,245,657	£10,226
£10,979	25,638,065	37,813,533	39,476,711	41,717,834	42,363,261	37,458,433	33,068,211	34,322,844	£10,979
£11,733	27,956,697	41,242,415	43,900,609	47,233,373	48,983,853	45,174,547	42,892,404	47,862,720	£11,733
£12,486	30,275,330	44,671,298	48,320,137	52,712,044	55,604,444	52,839,607	52,691,821	61,310,202	£12,486
£13,240	32,593,963	48,100,180	52,739,665	58,190,715	62,225,036	60,504,667	62,482,194	74,705,034	£13,240
Private floor area	5,119	7,678	10,238	12,797	15,356	17,916	23,035	31,993	
RLVs less exist	ing use value			£15,620,000	per hectare		Office		


Aff Hsg	33%
% SR	60%
% SO	40%
S106 (private)	£1,500 per unit
S106 (affordable)	£1,500 per unit
CSH (uplift p.u. on PD)	Level 4
CSH (p.u. uplift on AH)	Level 4
Grant	Yes
Developer's profit	20%
CIL (per sqm)*	£250

RLVs less existing use value £15,820,000 per hectare Office £6,323,887 per acre Incl premium to landowner £18,744,000 per hectare

Density -														
units/ha ->	100 uph	150 uph	200 uph	250 uph	300 uph	350 uph	450 uph	625 uph			Value ra	nges		
Build costs ->	£1554 per sqm	£1554 per sqm	£2087 per sqm	£2227 per sqm	£2584 per sqm	£2871 per sqm	£3261 per sqm	£3409 per sqm		Current	Inflat	d	Infla	ited
Sales value									Sales value		(10% real	growth)	(25% rea	I growth
per sq m									per sq m					
£3,444	- 16,938,104	- 16,261,492	- 25,399,244	- 34,737,170	- 45,965,075	- 62,552,912	- 89,020,466	- 127,470,075	£3,444					
£4,198	- 14,600,310	- 12,781,398	- 20,680,501	- 28,868,788	- 38,923,016	- 54,391,615	- 78,695,395	- 113,164,210	£4,198					
£4,951	- 12,186,370	- 9,209,682	- 15,938,857	- 22,847,493	- 31,728,045	- 46,053,101	- 68,190,964	- 98,609,833	£4,951				/	_
£5,705	- 9,713,972	- 5,539,138	- 11,141,170	- 16,785,490	- 24,380,159	- 37,537,371	- 57,507,171	- 83,806,941	£5,705				/	
£6,458	- 7,395,339	- 2,093,081	- 6,611,384	- 11,102,185	- 17,449,462	- 29,376,074	- 47,182,100	- 69,501,077	£6,458				4	_
£7,212	- 5,001,185	1,465,220	- 2,010,777	- 5,328,372	- 10,462,998	- 21,110,332	- 36,677,669	- 54,946,699	£7,212					
£7,965	- 2,531,509	5,130,637	2,706,664	545,601	- 3,408,990	- 12,818,510	- 26,054,319	- 40,143,808	£7,965					
£8,719	- 212,877	8,559,519	7,160,799	6,112,333	3,329,366	- 4,945,065	- 15,905,416	- 26,070,143	£8,719					
£9,472	2,105,756	11,988,401	11,607,524	11,651,993	10,009,444	2,879,832	- 5,874,380	- 12,203,507	£9,472					
£10,226	4,424,389	15,417,283	16,054,249	17,169,153	16,689,523	10,640,305	4,072,726	1,501,657	£10,226	V	1	7		
£10,979	6,894,065	19,069,533	20,732,711	22,973,834	23,619,261	18,714,433	14,324,211	15,578,844	£10,979		 			
£11,733	9,212,697	22,498,415	25,156,609	28,489,373	30,239,853	26,430,547	24,148,404	29,118,720	£11,733				-	5
£12,486	11,531,330	25,927,298	29,576,137	33,968,044	36,860,444	34,095,607	33,947,821	42,566,202	£12,486					_
£13.240	13.849.963	29.356.180	33.995.665	39.446.715	43.481.036	41.760.667	43,738,194	55.961.034	£13,240				1	

RLVs less existing use value £11,620,000 per hectare Industrial/Storage/Distribution 64,704,453 per acre Incl premium to landowner 11,944,000 per hectare

Density -										1
units/ha ->		100 uph	150 uph	200 uph	250 uph	300 uph	350 uph	450 uph	625 uph	
Build costs	->	£1554 per sqm	£1554 per sqm	£2087 per sqm	£2227 per sqm	£2584 per sqm	£2871 per sqm	£3261 per sqm	£3409 per sqm	
Sales value										Sales value
per sq m										per sq m
£3,444		- 12,138,104	- 11,461,492	- 20,599,244	- 29,937,170	- 41,165,075	- 57,752,912	- 84,220,466	- 122,670,075	£3,444
£4,198		- 9,800,310	- 7,981,398	- 15,880,501	- 24,068,788	- 34,123,016	- 49,591,615	- 73,895,395	- 108,364,210	£4,198
£4,951		- 7,386,370	- 4,409,682	- 11,138,857	- 18,047,493	- 26,928,045	- 41,253,101	- 63,390,964	- 93,809,833	£4,951
£5,705		- 4,913,972	- 739,138	- 6,341,170	- 11,985,490	- 19,580,159	- 32,737,371	- 52,707,171	- 79,006,941	£5,705
£6,458		- 2,595,339	2,706,919	- 1,811,384	- 6,302,185	- 12,649,462	- 24,576,074	- 42,382,100	- 64,701,077	£6,458
£7,212		- 201,185	6,265,220	2,789,223	- 528,372	- 5,662,998	- 16,310,332	- 31,877,669	- 50,146,699	£7,212
£7,965		2,268,491	9,930,637	7,506,664	5,345,601	1,391,010	- 8,018,510	- 21,254,319	- 35,343,808	£7,965
£8,719		4,587,123	13,359,519	11,960,799	10,912,333	8,129,366	- 145,065	- 11,105,416	- 21,270,143	£8,719
£9,472		6,905,756	16,788,401	16,407,524	16,451,993	14,809,444	7,679,832	- 1,074,380	- 7,403,507	£9,472
£10,226		9,224,389	20,217,283	20,854,249	21,969,153	21,489,523	15,440,305	8,872,726	6,301,657	£10,226
£10,979		11,694,065	23,869,533	25,532,711	27,773,834	28,419,261	23,514,433	19,124,211	20,378,844	£10,979
£11,733		14,012,697	27,298,415	29,956,609	33,289,373	35,039,853	31,230,547	28,948,404	33,918,720	£11,733
£12,486		16,331,330	30,727,298	34,376,137	38,768,044	41,660,444	38,895,607	38,747,821	47,366,202	£12,486
£12 240		19 640 062	24 156 190	29 705 665	44 246 716	49 291 026	46 560 667	49 529 104	60 761 024	£12 240



RLVs less existing use value £5,000,000 per hectare £2,421,50 per arcre lncl premium to landowner £7,200,000 per hectare

Density - units/ha ->	100 uph	150 uph	200 uph	250 uph	300 uph	350 uph	450 uph	625 uph			Value ranges	
Build costs ->	£1554 per sqm								1	Current	Inflated	Inflated
Sales value	E 1004 per oqui	21004 per oqui	LEGOT POT BUTT	LLLL' pui uqiii	ZZOO4 per oqui	ZZO7 i poi oqiii	Lozo i pui oqiii	20100 per oqui	Sales value		(10% real growth)	(25% real growth)
per sq m									per sq m			
£3,444	- 5.394.104	- 4.717.492	- 13.855.244	- 23.193.170	- 34.421.075	- 51.008.912	- 77.476.466	- 115.926.075	£3,444	-		
£4.198	- 3.056.310	- 1.237.398	- 9.136.501	- 17.324.788	- 27.379.016	- 42.847.615	- 67.151.395	- 101.620.210	£4,198			
£4,190 £4,951	- 642.370	2.334.318	- 4.394.857	- 11,303,493	- 20.184.045	- 34.509.101	- 56.646.964	- 87.065.833	£4,196 £4,951			_
£5.705	1.830.028	6.004.862	402.830	- 5.241.490	- 12.836.159	- 25.993.371	- 45.963.171	- 72.262.941	£5.705			
£6,458	4.148.661	9.450.919	4.932.616	441.815	- 5.905.462	- 17.832.074	- 35.638.100	- 57.957.077	£6,458			
£7,212	6,542,815	13,009,220	9,533,223	6,215,628	1,081,002	- 9,566,332	- 25,133,669	- 43,402,699	£7,212			
£7,965	9,012,491	16,674,637	14,250,664	12,089,601	8,135,010	- 1,274,510	- 14,510,319	- 28,599,808	£7,965			
£8,719	11,331,123	20,103,519	18,704,799	17,656,333	14,873,366	6,598,935	- 4,361,416	- 14,526,143	£8,719			
£9,472	13,649,756	23,532,401	23,151,524	23,195,993	21,553,444	14,423,832	5,669,620	- 659,507	£9,472			
£10,226	15,968,389	26,961,283	27,598,249	28,713,153	28,233,523	22,184,305	15,616,726	13,045,657	£10,226			
£10,979	18,438,065	30,613,533	32,276,711	34,517,834	35,163,261	30,258,433	25,868,211	27,122,844	£10,979			
£11,733	20,756,697	34,042,415	36,700,609	40,033,373	41,783,853	37,974,547	35,692,404	40,662,720	£11,733			
£12,486	23,075,330	37,471,298	41,120,137	45,512,044	48,404,444	45,639,607	45,491,821	54,110,202	£12,486			
£13,240	25,393,963	40,900,180	45,539,665	50,990,715	55,025,036	53,304,667	55,282,194	67,505,034	£13,240			

Density -												
units/ha ->	100 uph	150 uph	200 uph	250 uph	300 uph	350 uph	450 uph	625 uph			Value ranges	
Build costs ->	£1554 per sqm	£1554 per sqm	£2087 per sqm	£2227 per sqm	£2584 per sqm	£2871 per sqm	£3261 per sqm	£3409 per sqm		Current	Inflated	Inflated
Sales value									Sales value		(10% real growth)	(25% real growth)
£per sq m									£per sq m			
£3,444	- 2,994,104	- 2,317,492	- 11,455,244	- 20,793,170	- 32,021,075	- 48,608,912	- 75,076,466	- 113,526,075	£3,444	A		
£4,198	- 656,310	1,162,602	- 6,736,501	- 14,924,788	- 24,979,016	- 40,447,615	- 64,751,395	- 99,220,210	£4,198			
£4,951	1,757,630	4,734,318	- 1,994,857	- 8,903,493	- 17,784,045	- 32,109,101	- 54,246,964	- 84,665,833	£4,951			A
£5,705	4,230,028	8,404,862	2,802,830	- 2,841,490	- 10,436,159	- 23,593,371	- 43,563,171	- 69,862,941	£5,705			
£6,458	6,548,661	11,850,919	7,332,616	2,841,815	- 3,505,462	- 15,432,074	- 33,238,100	- 55,557,077	£6,458			
£7,212	8,942,815	15,409,220	11,933,223	8,615,628	3,481,002	- 7,166,332	- 22,733,669	- 41,002,699	£7,212			
£7,965	11,412,491	19,074,637	16,650,664	14,489,601	10,535,010	1,125,490	- 12,110,319	- 26,199,808	£7,965			
£8,719	13,731,123	22,503,519	21,104,799	20,056,333	17,273,366	8,998,935	- 1,961,416	- 12,126,143	£8,719			
£9,472	16,049,756	25,932,401	25,551,524	25,595,993	23,953,444	16,823,832	8,069,620	1,740,493	£9,472			
£10,226	18,368,389	29,361,283	29,998,249	31,113,153	30,633,523	24,584,305	18,016,726	15,445,657	£10,226			
£10,979	20,838,065	33,013,533	34,676,711	36,917,834	37,563,261	32,658,433	28,268,211	29,522,844	£10,979		T	
£11,733	23,156,697	36,442,415	39,100,609	42,433,373	44,183,853	40,374,547	38,092,404	43,062,720	£11,733			
£12,486	25,475,330	39,871,298	43,520,137	47,912,044	50,804,444	48,039,607	47,891,821	56,510,202	£12,486			
£13,240	27,793,963	43,300,180	47,939,665	53,390,715	57,425,036	55,704,667	57,682,194	69,905,034	£13,240			V

Density -									1
units/ha ->	100 uph	150 uph	200 uph	250 uph	300 uph	350 uph	450 uph	625 uph	
Build costs ->	£1554 per sqm	£1554 per sqm	£2087 per sqm	£2227 per sqm	£2584 per sqm	£2871 per sqm	£3261 per sqm	£3409 per sqm	
Sales value									Sales value
psm									psm
£3,444	1,805,896	2,482,508	- 6,655,244	- 15,993,170	- 27,221,075	- 43,808,912	- 70,276,466	- 108,726,075	£3,444
£4,198	4,143,690	5,962,602	- 1,936,501	- 10,124,788	- 20,179,016	- 35,647,615	- 59,951,395	- 94,420,210	£4,198
£4,951	6,557,630	9,534,318	2,805,143	- 4,103,493	- 12,984,045	- 27,309,101	- 49,446,964	- 79,865,833	£4,951
£5,705	9,030,028	13,204,862	7,602,830	1,958,510	- 5,636,159	- 18,793,371	- 38,763,171	- 65,062,941	£5,705
£6,458	11,348,661	16,650,919	12,132,616	7,641,815	1,294,538	- 10,632,074	- 28,438,100	- 50,757,077	£6,458
£7,212	13,742,815	20,209,220	16,733,223	13,415,628	8,281,002	- 2,366,332	- 17,933,669	- 36,202,699	£7,212
£7,965	16,212,491	23,874,637	21,450,664	19,289,601	15,335,010	5,925,490	- 7,310,319	- 21,399,808	£7,965
£8,719	18,531,123	27,303,519	25,904,799	24,856,333	22,073,366	13,798,935	2,838,584	- 7,326,143	£8,719
£9,472	20,849,756	30,732,401	30,351,524	30,395,993	28,753,444	21,623,832	12,869,620	6,540,493	£9,472
£10,226	23,168,389	34,161,283	34,798,249	35,913,153	35,433,523	29,384,305	22,816,726	20,245,657	£10,226
£10,979	25,638,065	37,813,533	39,476,711	41,717,834	42,363,261	37,458,433	33,068,211	34,322,844	£10,979
£11,733	27,956,697	41,242,415	43,900,609	47,233,373	48,983,853	45,174,547	42,892,404	47,862,720	£11,733
£12,486	30,275,330	44,671,298	48,320,137	52,712,044	55,604,444	52,839,607	52,691,821	61,310,202	£12,486
£13,240	32,593,963	48,100,180	52,739,665	58,190,715	62,225,036	60,504,667	62,482,194	74,705,034	£13,240

Aff Hsq	220/
	33%
% SR	60%
% SO	40%
S106 (private)	£1,500 per unit
S106 (affordable)	£1,500 per unit
CSH (% uplift on Private	
CSH (% uplift on AH)	0%
Grant	Yes
Developer's profi	20%

RLVs less existing use value	£15,620,000 per hectare	Office
	£6,323,887 per acre	

Density - units/ha ->	100 uph	150 uph	200 uph	250 uph	300 uph	350 uph	450 uph	625 uph			Value ranges	
Build costs->		£1554 per sqm		£2227 per sqm	£2584 per sqm	£2871 per sqm				Current	Inflated	Inflated
Sales value £per sq m									Sales value £per sq m		(10% real growth)	(25% real growth)
£3,444	8	8	8	8	8	8	8	8	£3,444	A		
£4,198	8	8	8	8	8	8	8	8	£4,198		A	
£4,951	8	8	8	8	8	8	8	8	£4,951			A
£5,705	8	8	8	8	8	8	8	8	£5,705			
£6,458	8	8	8	8	8	8	8	8	£6,458			T
£7,212	8	0	8	8	8	8	8	8	£7,212			
£7,965	8	8	8	8	8	8	8	8	£7,965			
£8,719	8	8	8	8	8	8	8	8	£8,719			
£9,472	8	8	(8)	8	8	8	8	8	£9,472			
£10,226	©	8	9	9	0	9	8	(9)	£10,226	V		
£10,979	(8	9	9		9	(3)	9	£10,979		V	
£11,733	<u>©</u>	8	9	9	0	0	0	9	£11,733			
£12,486	0	8	9	(6)	0	0	0	9	£12,486			
£13,240	0	8	0	(8)		0	9	0	£13,240			V

RLVs less existing use value	£11,620,000 per hectare	Industrial/Storage/Distribution
	£4,704,453 per acre	

Density -												
units/ha ->	100 uph	150 uph	200 uph	250 uph	300 uph	350 uph	450 uph	625 uph			Value ranges	
Build costs ->	£1554 per sqm	£1554 per sqm	£2087 per sqm	£2227 per sqm	£2584 per sqm	£28/1 per sqm	£3261 per sqm	£3409 per sqm		Current	Inflated	Inflated
Sales value									Sales value		(10% real growth)	(25% real growth)
per sq m									per sq m			
£3,444	8	8	8	8	8	8	8	8	£3,444	A		
£4,198	8	8	8	8	8	8	8	8	£4,198			
£4,951	8	8	8	8	8	8	8	8	£4,951			
£5,705	8	8	8	8	8	8	8	8	£5,705			
£6,458	8	3	8	8	8	8	8	8	£6,458			
£7,212	8	3	8	8	8	8	8	8	£7,212			
£7,965	8	(2)	8	8	8	8	8	8	£7,965			
£8,719	8	©	8	8	<u>©</u>	8	8	8	£8,719			
£9,472	8	③	8	8	<u> </u>	3	8	8	£9,472			
£10,226	8	0	8	8	8	8	3	6	£10,226	V		
£10,979	8	(3)	8	8	©	<u> </u>	©	8	£10,979		V	
£11,733	8	<u> </u>	8	<u> </u>	(3)	8	<u>©</u>	8	£11,733			
£12,486	8	(3)	8	<u> </u>	(8)	8	<u>©</u>	8	£12,486			
£13,240	8	8	8		8	8	8	8	£13,240			V

RLVs less existing use value	£6,000,000 per hectare	Car Parking sites etc
	£2,429,150 per acre	

Density - units/ha ->	100 uph	150 uph	200 uph	250 uph	300 uph	350 uph	450 uph	625 uph			Value ranges	
Build costs ->	£1554 per sqm	£1554 per sqm	£2087 per sqm	£2227 per sqm	£2584 per sqm	£2871 per sqm	£3261 per sqm	£3409 per sqm		Current	Inflated	Inflated
0-1									Sales value		(10% real growth)	(25% real growth
Sales value												
£per sq m	_	_	_	_	_	_	_		£per sq m			
£3,444	8	8	8	8	8	8	8	8	£3,444			
£4,198	8	8	8	8	8	8	8	8	£4,198		A	
£4,951	8	8	8	8	8	8	8	8	£4,951			A
£5,705	8	<u> </u>	8	8	8	8	8	8	£5,705			
£6,458	8	<u> </u>	8	8	8	8	8	8	£6,458			
£7,212	6	<u> </u>	8	8	0	8	8	8	£7,212			
£7,965	6	<u> </u>	8	8	8	8	8	8	£7,965			
£8,719	6	(3)	8	8	8	8	8	8	£8,719			
£9,472	8	(3)	8	8	8	8	<u>©</u>	8	£9,472			
£10,226	8	(8)	8	8	8	8	<u>©</u>	8	£10,226			
£10,979	<u>©</u>	8	<u> </u>	8	8	8	8	<u>©</u>	£10,979		V	
£11,733	<u>©</u>	8	9	8	9	8	8	8	£11,733		, in the second	
£12,486	8	<u> </u>	8	8	©	8	(3)	8	£12,486			
£13 240	(3)	<u>@</u>	(3)	(3)	(3)	(5)		©	£13.240			V

RLVs less existing use value	£4,000,000 per hectare	Community sites/backlands
	£1,619,433 per acre	

Density - units/ha ->	100 uph	150 uph	200 uph	250 uph	300 uph	350 uph	450 uph	625 uph			Value ranges	
Build costs ->	£1554 per sqm	£1554 per sqm		£2227 per sqm						Current	Inflated	Inflated
Sales value									Sales value		(10% real growth)	(25% real growth)
per sq m									per sq m			
£3,444	8	8	8	8	8	8	8	8	£3,444	A		
£4,198	8	8	8	8	8	8	8	8	£4,198			
£4,951	(3)	(3)	8	8	8	8	8	8	£4,951			A
£5,705	<u>©</u>	8	<u>©</u>	8	8	8	8	8	£5,705			
£6,458	0	8	0	0	8	8	8	8	£6,458			
£7,212	<u>©</u>	8	<u>©</u>	<u> </u>	<u>©</u>	8	8	8	£7,212			
£7,965	<u>©</u>	8	<u>©</u>	©	<u>©</u>	8	8	8	£7,965			
£8,719	8	8	<u>©</u>	©	<u>©</u>	8	8	8	£8,719			
£9,472	3	8	<u> </u>	3	6	8	③	0	£9,472			
£10,226	<u> </u>	©	<u> </u>	9	8	8	(3)	©	£10,226	V		
£10,979	<u>(3)</u>	3	(9)	8	<u>©</u>	<u> </u>	<u>©</u>	(3)	£10,979		▼	
£11,733	<u>©</u>	8	0	9	0	9	0	9	£11,733			_
£12,486	<u>©</u>	8	<u>©</u>	8	<u>©</u>	(9)	3	(3)	£12,486			
£13,240	(0	0	0	0	0	8	8	£13,240			_

	16								_
Density - units/ha ->	400	450	000	050	000	050	450	005	
units/na ->	100 uph	150 uph	200 uph	250 uph	300 uph	350 uph	450 uph	625 uph	1
Build costs ->	£1554 per sqm	£1554 per sqm	£2087 per sqm	£2227 per sqm	£2584 per sqm	£2871 per sqm	£3261 per sqm	£3409 per sqm	1
Sales value				•				•	Sales value
per sm									per sm
£3,444	1,984,471	2.751.670	- 6.233.929	- 15.453.838	- 26.540.457	- 42.980.313	- 69.151.682	- 107.107.811	£3.444
£4,198	4,322,266	6,231,763	- 1,521,119	- 9,585,456	- 19,498,398	- 34,819,016	- 58,826,611	- 92,801,946	£4,198
£4,951	6,736,206	9,799,527	3,214,586	- 3,564,977	- 12,303,426	- 26,480,503	- 48,322,180	- 78,247,567	£4,951
£5,705	9,206,116	13,470,071	8,006,327	2,482,798	- 4,955,542	- 17,964,773	- 37,638,387	- 63,444,677	£5,705
£6,458	11,524,749	16,916,129	12,530,160	8,158,567	1,956,169	- 9,803,475	- 27,313,316	- 49,138,812	£6,458
£7,212	13,918,903	20,474,429	17,130,766	13,932,381	8,941,253	- 1,549,167	- 16,808,885	- 34,584,434	£7,212
£7,965	16,388,578	24,136,487	21,848,208	19,798,809	15,987,132	6,731,210	- 6,200,897	- 19,781,543	£7,965
£8,719	18,707,211	27,565,369	26,296,384	25,365,541	22,715,968	14,593,195	3,932,629	- 5,751,035	£8,719
£9,472	21,025,844	30,994,252	30,743,109	30,897,650	29,396,046	22,418,093	13,963,664	8,093,985	£9,472
£10,226	23,344,476	34,423,134	35,189,833	36,414,809	36,076,125	30,167,093	23,895,374	21,799,150	£10,226
£10,979	25,814,152	38,075,384	39,866,699	42,219,491	42,996,333	38,241,221	34,146,859	35,854,697	£10,979
£11,733	28,132,785	41,504,266	44,286,227	47,727,469	49,616,924	45,945,851	43,955,640	49,394,574	£11,733
£12,486	30,451,418	44,933,148	48,705,755	53,206,140	56,237,516	53,610,911	53,755,057	62,820,391	£12,486
£13,240	32,770,051	48,362,030	53,125,283	58,684,810	62,858,107	61,275,971	63,529,999	76,215,224	£13,240
Drivete fleer eree	£ 110	7.070	10.228	12 707	15.250	17.016	22.025	21.002	

Aff Hsg	33%
% SR	50%
% SO	50%
S106 (private)	£1,500 per unit
S106 (affordable)	£1,500 per unit
CSH (uplift p.u. on PD)	Level 4
CSH (p.u. uplift on AH)	Level 4
Grant	Yes
Developer's profit	20%
CIL (per sqm)*	£250

RLVs less existing use value

£6,323,887 Incl premium to landowner £18,744,000

Incl premium to landowner

Incl premium to landowner


£15,620,000 per hectare £6,323,887 per acre £18,744,000 per hectare

									i			
Density -												
units/ha ->	100 uph	150 uph	200 uph	250 uph	300 uph	350 uph	450 uph	625 uph			Value ranges	
Build costs ->	£1554 per sqm	£1554 per sqm	£2087 per sqm	£2227 per sqm	£2584 per sqm	£2871 per sqm	£3261 per sqm	£3409 per sqm		Current	Inflated	Inflated
Sales value									Sales value		(10% real growth)	(25% real growth)
per sq m	_								per sq m			
£3,444	- 16,759,529	- 15,992,330	- 24,977,929	- 34,197,838	- 45,284,457	- 61,724,313	- 87,895,682	- 125,851,811	£3,444	I 🔺		
£4,198	- 14,421,734	- 12,512,237	- 20,265,119	- 28,329,456	- 38,242,398	- 53,563,016	- 77,570,611	- 111,545,946	£4,198			
£4,951	- 12,007,794	- 8,944,473	- 15,529,414	- 22,308,977	- 31,047,426	- 45,224,503	- 67,066,180	- 96,991,567	£4,951			A
£5,705	- 9,537,884	- 5,273,929	- 10,737,673	- 16,261,202	- 23,699,542	- 36,708,773	- 56,382,387	- 82,188,677	£5,705			
£6,458	- 7,219,251	- 1,827,871	- 6,213,840	- 10,585,433	- 16,787,831	- 28,547,475	- 46,057,316	- 67,882,812	£6,458			4
£7,212	- 4,825,097	1,730,429	- 1,613,234	- 4,811,619	- 9,802,747	- 20,293,167	- 35,552,885	- 53,328,434	£7,212			
£7,965	- 2,355,422	5,392,487	3,104,208	1,054,809	- 2,756,868	- 12,012,790	- 24,944,897	- 38,525,543	£7,965			
£8,719	- 36,789	8,821,369	7,552,384	6,621,541	3,971,968	- 4,150,805	- 14,811,371	- 24,495,035	£8,719			
£9,472	2,281,844	12,250,252	11,999,109	12,153,650	10,652,046	3,674,093	- 4,780,336	- 10,650,015	£9,472			
£10,226	4,600,476	15,679,134	16,445,833	17,670,809	17,332,125	11,423,093	5,151,374	3,055,150	£10,226	V		
£10,979	7,070,152	19,331,384	21,122,699	23,475,491	24,252,333	19,497,221	15,402,859	17,110,697	£10,979		V	
£11,733	9,388,785	22,760,266	25,542,227	28,983,469	30,872,924	27,201,851	25,211,640	30,650,574	£11,733			
£12,486	11,707,418	26,189,148	29,961,755	34,462,140	37,493,516	34,866,911	35,011,057	44,076,391	£12,486			
£13,240	14,026,051	29,618,030	34,381,283	39,940,810	44,114,107	42,531,971	44,785,999	57,471,224	£13,240			V

RLVs less existing use value

£11,620,000 per hecta £4,704,453 per acre Industrial/Storage/Distribution

Density -										
units/ha ->		100 uph	150 uph	200 uph	250 uph	300 uph	350 uph	450 uph	625 uph	
Build costs -	>	£1554 per sqm	£1554 per sqm	£2087 per sqm	£2227 per sqm	£2584 per sqm	£2871 per sqm	£3261 per sqm	£3409 per sqm	
Sales value										Sales value
per sq m										per sq m
£3,444		- 11,959,529	- 11,192,330	- 20,177,929	- 29,397,838	- 40,484,457	- 56,924,313	- 83,095,682	- 121,051,811	£3,444
£4,198		- 9,621,734	- 7,712,237	- 15,465,119	- 23,529,456	- 33,442,398	- 48,763,016	- 72,770,611	- 106,745,946	£4,198
£4,951		- 7,207,794	- 4,144,473	- 10,729,414	- 17,508,977	- 26,247,426	- 40,424,503	- 62,266,180	- 92,191,567	£4,951
£5,705		- 4,737,884	- 473,929	- 5,937,673	- 11,461,202	- 18,899,542	- 31,908,773	- 51,582,387	- 77,388,677	£5,705
£6,458		- 2,419,251	2,972,129	- 1,413,840	- 5,785,433	- 11,987,831	- 23,747,475	- 41,257,316	- 63,082,812	£6,458
£7,212		- 25,097	6,530,429	3,186,766	- 11,619	- 5,002,747	- 15,493,167	- 30,752,885	- 48,528,434	£7,212
£7,965		2,444,578	10,192,487	7,904,208	5,854,809	2,043,132	- 7,212,790	- 20,144,897	- 33,725,543	£7,965
£8,719		4,763,211	13,621,369	12,352,384	11,421,541	8,771,968	649,195	- 10,011,371	- 19,695,035	£8,719
£9,472		7,081,844	17,050,252	16,799,109	16,953,650	15,452,046	8,474,093	19,664	- 5,850,015	£9,472



RLVs less existing use value

£2,429,150 per acre

Car Parking sites etc

Density - units/ha ->	100 uph	150 uph	200 uph	250 uph	300 uph	350 uph	450 uph	625 uph			Value ranges	
	£1554 per sqm									Current	Inflated	Inflated
Sales value									Sales value		(10% real growth)	(25% real growth)
per sq m									per sq m			
£3,444	- 5,215,529	- 4,448,330	- 13,433,929	- 22,653,838	- 33,740,457	- 50,180,313	- 76,351,682	- 114,307,811	£3,444	A		
£4,198	- 2,877,734	- 968,237	- 8,721,119	- 16,785,456	- 26,698,398	- 42,019,016	- 66,026,611	- 100,001,946	£4,198			
£4,951	- 463,794	2,599,527	- 3,985,414	- 10,764,977	- 19,503,426	- 33,680,503	- 55,522,180	- 85,447,567	£4,951			A
£5,705	2,006,116	6,270,071	806,327	- 4,717,202	- 12,155,542	- 25,164,773	- 44,838,387	- 70,644,677	£5,705			
£6,458	4,324,749	9,716,129	5,330,160	958,567	- 5,243,831	- 17,003,475	- 34,513,316	- 56,338,812	£6,458			1
£7,212	6,718,903	13,274,429	9,930,766	6,732,381	1,741,253	- 8,749,167	- 24,008,885	- 41,784,434	£7,212			
£7,965	9,188,578	16,936,487	14,648,208	12,598,809	8,787,132	- 468,790	- 13,400,897	- 26,981,543	£7,965			
£8,719	11,507,211	20,365,369	19,096,384	18,165,541	15,515,968	7,393,195	- 3,267,371	- 12,951,035	£8,719			
£9,472	13,825,844	23,794,252	23,543,109	23,697,650	22,196,046	15,218,093	6,763,664	893,985	£9,472			
£10,226	16,144,476	27,223,134	27,989,833	29,214,809	28,876,125	22,967,093	16,695,374	14,599,150	£10,226	V		
£10,979	18,614,152	30,875,384	32,666,699	35,019,491	35,796,333	31,041,221	26,946,859	28,654,697	£10,979			
£11,733	20,932,785	34,304,266	37,086,227	40,527,469	42,416,924	38,745,851	36,755,640	42,194,574	£11,733			
£12,486	23,251,418	37,733,148	41,505,755	46,006,140	49,037,516	46,410,911	46,555,057	55,620,391	£12,486			
£13,240	25,570,051	41,162,030	45,925,283	51,484,810	55,658,107	54,075,971	56,329,999	69,015,224	£13,240			

RLVs less existing use value

£4,000,000 per hectare £1,619,433 per acre Incl premium to landowner £4,800,000 per hectare

Density - units/ha -> Build costs ->	100 uph	150 uph	200 uph	250 uph	300 uph	350 uph	450 uph	625 uph		Current	Value ranges	Inflated
	£1554 per sqm	£1554 per sqm	£2087 per sqm	£2227 per sqm	£2584 per sqm	£2871 per sqm	£3261 per sqm	£3409 per sqm	_	Current	(10% real growth)	(25% real growth
Sales value									Sales value		(10% lear growth)	(25% real growth
£per sq m									£per sq m			
£3,444	- 2,815,529	- 2,048,330	- 11,033,929	- 20,253,838	- 31,340,457	- 47,780,313	- 73,951,682	- 111,907,811	£3,444	I 🔺		
£4,198	- 477,734	1,431,763	- 6,321,119	- 14,385,456	- 24,298,398	- 39,619,016	- 63,626,611	- 97,601,946	£4,198			
£4,951	1,936,206	4,999,527	- 1,585,414	- 8,364,977	- 17,103,426	- 31,280,503	- 53,122,180	- 83,047,567	£4,951			
£5,705	4,406,116	8,670,071	3,206,327	- 2,317,202	- 9,755,542	- 22,764,773	- 42,438,387	- 68,244,677	£5,705			
£6,458	6,724,749	12,116,129	7,730,160	3,358,567	- 2,843,831	- 14,603,475	- 32,113,316	- 53,938,812	£6,458			4
£7,212	9,118,903	15,674,429	12,330,766	9,132,381	4,141,253	- 6,349,167	- 21,608,885	- 39,384,434	£7,212			
£7,965	11,588,578	19,336,487	17,048,208	14,998,809	11,187,132	1,931,210	- 11,000,897	- 24,581,543	£7,965			
£8,719	13,907,211	22,765,369	21,496,384	20,565,541	17,915,968	9,793,195	- 867,371	- 10,551,035	£8,719			
£9,472	16,225,844	26,194,252	25,943,109	26,097,650	24,596,046	17,618,093	9,163,664	3,293,985	£9,472			
£10,226	18,544,476	29,623,134	30,389,833	31,614,809	31,276,125	25,367,093	19,095,374	16,999,150	£10,226	V		
£10,979	21,014,152	33,275,384	35,066,699	37,419,491	38,196,333	33,441,221	29,346,859	31,054,697	£10,979		V	
£11,733	23,332,785	36,704,266	39,486,227	42,927,469	44,816,924	41,145,851	39,155,640	44,594,574	£11,733			
£12,486	25,651,418	40,133,148	43,905,755	48,406,140	51,437,516	48,810,911	48,955,057	58,020,391	£12,486			
£13.240	27 970 051	43 562 030	48 325 283	53 884 810	58 058 107	56 475 971	58 720 000	71 415 224	£13.240			

Density -]
units/ha ->	100 uph	150 uph	200 uph	250 uph	300 uph	350 uph	450 uph	625 uph	
Build costs ->	£1554 per sqm	£1554 per sqm	£2087 per sqm	£2227 per sqm	£2584 per sqm	£2871 per sqm	£3261 per sqm	£3409 per sqm]
Sales value									Sales value
psm									psm
£3,444	1,984,471	2,751,670	- 6,233,929	- 15,453,838	- 26,540,457	- 42,980,313	- 69,151,682	- 107,107,811	£3,444
£4,198	4,322,266	6,231,763	- 1,521,119	- 9,585,456	- 19,498,398	- 34,819,016	- 58,826,611	- 92,801,946	£4,198
£4,951	6,736,206	9,799,527	3,214,586	- 3,564,977	- 12,303,426	- 26,480,503	- 48,322,180	- 78,247,567	£4,951
£5,705	9,206,116	13,470,071	8,006,327	2,482,798	- 4,955,542	- 17,964,773	- 37,638,387	- 63,444,677	£5,705
£6,458	11,524,749	16,916,129	12,530,160	8,158,567	1,956,169	- 9,803,475	- 27,313,316	- 49,138,812	£6,458
£7,212	13,918,903	20,474,429	17,130,766	13,932,381	8,941,253	- 1,549,167	- 16,808,885	- 34,584,434	£7,212
£7,965	16,388,578	24,136,487	21,848,208	19,798,809	15,987,132	6,731,210	- 6,200,897	- 19,781,543	£7,965
£8,719	18,707,211	27,565,369	26,296,384	25,365,541	22,715,968	14,593,195	3,932,629	- 5,751,035	£8,719
£9,472	21,025,844	30,994,252	30,743,109	30,897,650	29,396,046	22,418,093	13,963,664	8,093,985	£9,472
£10,226	23,344,476	34,423,134	35,189,833	36,414,809	36,076,125	30,167,093	23,895,374	21,799,150	£10,226
£10,979	25,814,152	38,075,384	39,866,699	42,219,491	42,996,333	38,241,221	34,146,859	35,854,697	£10,979
£11,733	28,132,785	41,504,266	44,286,227	47,727,469	49,616,924	45,945,851	43,955,640	49,394,574	£11,733
£12,486	30,451,418	44,933,148	48,705,755	53,206,140	56,237,516	53,610,911	53,755,057	62,820,391	£12,486
£13,240	32,770,051	48.362.030	53.125.283	58,684,810	62.858.107	61,275,971	63.529.999	76,215,224	£13,240

Aff Hsg	33%
% SR	50%
% SO	50%
S106 (private)	£1,500 per unit
S106 (affordable)	£1,500 per unit
CSH (% uplift on Private	0%
CSH (% uplift on AH)	0%
Grant	Yes
Developer's profi	20%

RLVs less existing use value	£15,620,000 per hectare	Office
	£6,323,887 per acre	

Density - units/ha ->	100 umb	150 umb	200 .mh	250mb	200 - mb	350 uph	450 umb	625 umb				Value			
units/na -> Build costs->	100 uph £1554 per sam	150 uph £1554 per sqm	200 uph	250 uph	300 uph		450 uph	625 uph		Curren		Value r		Infla	tod
Sales value	E 1004 per aqui	21004 per oqui	ELOO7 per oqui	EEEE pur oqui	ELOU- per oqui	ZZOF F POF SQUI	LOLOT PUT SQIII		Sales value	Guiten	•	(10% rea		(25% rea	
£per sq m									£per sq m				,		5 ,
	8	R	B	B	R	R	B	8		A					
£3,444			_		_	•			£3,444	_					
£4,198	8	8	8	8	8	8	8	8	£4,198						
£4,951	8	8	8	8	8	8	8	8	£4,951			l /		1	\
£5,705	8	8	8	8	8	8	8	⊗	£5,705						
£6,458	8	8	8	8	8	8	8	⊗	£6,458					1	7
£7,212	8	(0)	8	8	8	8	8	⊗	£7,212						
£7,965	8	0	0	0	8	8	8	⊗	£7,965						
£8,719	8	<u> </u>	8	(3)	(3)	8	8	8	£8,719						
£9,472	3	<u> </u>	8	(3)	3	3	8	8	£9,472						
£10,226	<u> </u>	<u> </u>	8	8	3	9	8	8	£10,226	V		1			
£10,979	<u> </u>	3	8	8	3	<u> </u>	8	8	£10,979				<u> </u>		
£11,733	8	(9)	(9)	8	(3)	9	8	8	£11,733					7	5
£12,486	8	(9)	8	8	(3)	9	8	8	£12,486						
£13,240	<u> </u>	(9)	(3)		(9)	<u>©</u>	©	<u>©</u>	£13,240					١ ١	1

RLVs less existing use value	£11,620,000 per hectare	Industrial/Storage/Distribution
	£4,704,453 per acre	

Density -													
units/ha ->	100 uph	150 uph	200 uph	250 uph	300 uph	350 uph	450 uph	625 uph			Value ranges		
Build costs ->	£1554 per sqm	£1554 per sqm	£2087 per sqm	£2227 per sqm	£2584 per sqm	£2871 per sqm	£3261 per sqm	£3409 per sqm		Current	Inflated	Inflated	
Sales value									Sales value		(10% real growth)	(25% real gr	:owth)
per sq m									per sq m				
£3,444	8	8	8	8	8	8	8	8	£3,444	A			
£4,198	8	8	8	8	8	8	8	8	£4,198		A		
£4,951	8	8	8	8	8	8	8	8	£4,951				
£5,705	8	8	8	8	8	8	8	8	£5,705				
£6,458	8	8	8	8	8	8	8	8	£6,458				
£7,212	8	8	<u>©</u>	8	8	8	8	8	£7,212				
£7,965	8	8	<u>©</u>	<u> </u>	<u> </u>	8	8	8	£7,965				
£8,719	8	8	<u>©</u>	©	©	©	8	8	£8,719				
£9,472	8	8	<u> </u>	9	0	©	<u> </u>	8	£9,472				
£10,226	8	8	<u> </u>	9	0	8	3	<u> </u>	£10,226	V			
£10,979	8	8	<u> </u>	8	8	8	3	<u> </u>	£10,979		V		
£11,733	<u>(8)</u>	8	(9)	9	0	9	(9)	(9)	£11,733				
£12,486	8	8	<u>©</u>	8	<u> </u>	8	8	<u>©</u>	£12,486				
£13,240	(2)	<u>@</u>	<u>©</u>	(2)	<u>©</u>	<u>@</u>	<u>©</u>	<u>©</u>	£13,240			▼	

RLVs less exis	iting use value			£6,000,000 £2,429,150	per hectare per acre		Car Parking sit	tes etc
Density -	100 uph	150 uph	200 uph	250 unh	300 uph	350 unh	450 uph	625

RLVs less exist	ting use value			£6,000,000 £2,429,150	per hectare per acre		Car Parking sit	es etc				
Density - units/ha ->	100 uph	150 uph	200 uph	250 uph	300 uph	350 uph	450 uph	625 uph			Value ranges	
Build costs ->	£1554 per sqm	£1554 per sqm	£2087 per sqm	£2227 per sqm	£2584 per sqm	£2871 per sqm	£3261 per sqm	£3409 per sqm	-	Current	Inflated (10% real growth)	Inflated (25% real growth)
Sales value £per sq m									Sales value £per sq m		(10% Ical glown)	(25% lear growth)
£3,444	8	8	8	8	8	8	8	8	£3,444			
£4,198	8	8	8	8	8	8	8	8	£4,198		A	
£4,951	8	<u>©</u>	8	8	8	8	8	8	£4,951			A
£5,705	0	0	0	8	8	8	8	8	£5,705			
£6,458	0	0	0	0	8	8	8	8	£6,458			1
£7,212	0	0	0	9	0	8	8	8	£7,212			
£7,965	©	(9)	0	0	0	8	8	8	£7,965			
£8,719	0	(6)	(6)	8	0	8	8	8	£8,719			
£9,472	0	(0)	(8)	(9)	0	8	(0)	(8)	£9,472			
£10,226	0	0	0	0	0	(3)	0	0	£10,226	V		
£10,979	0	0	0	0	0	(3)	0	0	£10,979		V	
£11,733	0	0	0	0	0	(3)	0	0	£11,733			
£12,486	<u> </u>	9	9	0	0	9	9	9	£12,486	•		
£13,240	0	0	0	0	0	8	0	0	£13,240	-		V

RLVs less existing use value	£4,000,000 per hectare	Community sites/backlands
	£1,619,433 per acre	

Density - units/ha ->	100 uph	150 uph	200 uph	250 uph	300 uph	350 uph	450 uph	625 uph			Value ranges	
Build costs ->		£1554 per sqm								Current Inflated		Inflated
Sales value									Sales value		(10% real growth)	(25% real growth)
per sq m									per sq m			
£3,444	8	8	8	8	8	8	8	8	£3,444	A		
£4,198	8	0	8	8	8	8	8	8	£4,198			
£4,951	(3)	(3)	8	8	8	8	8	8	£4,951			A
£5,705	<u>©</u>	8	8	8	8	8	8	8	£5,705			
£6,458	(0	0	0	8	8	8	8	£6,458			
£7,212	<u>(0)</u>	0	0	0	0	8	8	8	£7,212			
£7,965	8	0	0	0	0	0	8	8	£7,965			
£8,719	8	0	0	8	0	0	8	8	£8,719			
£9,472	8	0	0	9	0	0	(3)	0	£9,472			
£10,226	©	0	0	9	0	0	(3)	0	£10,226	V		
£10,979	(0	0	9	0	0	(3)	(£10,979		V	
£11,733	<u>©</u>	<u>©</u>	0	9	0	0	0	8	£11,733			-
£12,486	<u>©</u>	8	<u>©</u>	9	<u>©</u>	8	3	(3)	£12,486			
£13,240	(0	0	0	0	0	(8)	8	£13,240			V

MODEL 1	7								
Density -]
units/ha ->	100 uph	150 uph	200 uph	250 uph	300 uph	350 uph	450 uph	625 uph	
Build costs ->	£1554 per sqm	£1554 per sqm	£2087 per sqm	£2227 per sqm	£2584 per sqm	£2871 per sqm	£3261 per sqm	£3409 per sqm	
Sales value									Sales value
per sm									per sm
£3,444	1,334,286	1,788,915		- 17,082,658		- 45,281,075	- 72,075,693	- 111,157,128	£3,444
£4,198	3,506,343	5,022,285	- 3,155,431	- 11,630,317	- 21,970,339	- 37,698,377	- 62,482,624	- 97,865,484	£4,198
£4,951	5,749,145	8,348,409	1,283,773	- 6,035,906	- 15,285,459	- 29,951,028	- 52,722,909	- 84,342,946	£4,951
£5,705	8,051,014	11,758,727	5,760,579	- 348,693	- 8,458,507	- 22,039,024	- 42,796,549	- 70,589,514	£5,705
£6,458	10,205,266	14,960,475	9,969,878	4,952,617	- 1,960,016	- 14,456,327	- 33,203,480	- 57,297,871	£6,458
£7,212	12,429,685	18,266,509	14,262,943	10,334,172	4,561,829	- 6,713,516	- 23,443,766	- 43,775,333	£7,212
£7,965	14,724,272	21,676,826	18,645,939	15,822,770	11,160,735	1,053,598	- 13,517,406	- 30,021,901	£7,965
£8,719	16,878,524	24,864,224	22,803,593	20,994,847	17,434,626	8,417,006	- 4,031,688	- 16,745,812	£8,719
£9,472	19,032,777	28,050,014	26,935,065	26,166,922	23,672,907	15,702,214	5,360,845	- 3,770,384	£9,472
£10,226	21,187,029	31,235,804	31,066,536	31,298,886	29,879,399	22,972,362	14,680,725	9,076,394	£10,226
£10,979	23,481,615	34,629,126	35,413,317	36,692,043	36,355,428	30,477,498	24,220,170	22,252,322	£10,979
£11,733	25,635,867	37,814,915	39,542,898	41,818,060	42,514,168	37,666,979	33,425,067	34,870,939	£11,733
£12,486	27,790,119	41,000,705	43,649,102	46,937,946	48,665,388	44,831,575	42,545,384	47,450,899	£12,486
£13,240	29,944,371	44,186,495	47,755,305	52,028,204	54,816,610	51,953,215	51,650,066	59,945,812	£13,240
Private floor area	4,584	6,876	9,168	11,460	13,752	16,044	20,628	28,650	

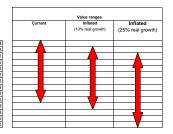
Aff Hsg	40%
% SR	60%
% SO	40%
S106 (private)	£1,500 per unit
S106 (affordable)	£1,500 per unit
CSH (uplift p.u. on PD)	Level 4
CSH (p.u. uplift on AH)	Level 4
Grant	No
Developer's profit	17%
CIL (per sqm)*	£250

Density - units/ha ->	100 uph	150 uph	200 uph	250 uph	300 uph	350 uph	450 uph	625 uph			Value ranges	
Build costs ->					£2584 per sqm					Current	Inflated	Inflated
Sales value					•	•			Sales value		(10% real growth)	(25% real growth)
per sq m									per sq m			
£3,444	- 17,409,714	- 16,955,085	- 26,288,358	- 35,826,658	- 47,257,148	- 64,025,075	- 90,819,693	- 129,901,128	£3,444			
£4,198	- 15,237,657	- 13,721,715	- 21,899,431	- 30,374,317	- 40,714,339	- 56,442,377	- 81,226,624	- 116,609,484	£4,198			
£4,951	- 12,994,855	- 10,395,591	- 17,460,227	- 24,779,906		- 48,695,028	- 71,466,909	- 103,086,946	£4,951			A
£5,705	- 10,692,986	- 6,985,273	- 12,983,421	- 19,092,693	- 27,202,507	- 40,783,024	- 61,540,549	- 89,333,514	£5,705			
£6,458	- 8,538,734	- 3,783,525	- 8,774,122	- 13,791,383	- 20,704,016	- 33,200,327	- 51,947,480	- 76,041,871	£6,458			1 1
£7,212	- 6,314,315	- 477,491	- 4,481,057	- 8,409,828	- 14,182,171	- 25,457,516	- 42,187,766	- 62,519,333	£7,212			
£7,965	- 4,019,728	2,932,826	- 98,061	- 2,921,230	- 7,583,265	- 17,690,402	- 32,261,406	- 48,765,901	£7,965			
£8,719	- 1,865,476	6,120,224	4,059,593	2,250,847	- 1,309,374	- 10,326,994	- 22,775,688	- 35,489,812	£8,719			
£9,472	288,777	9,306,014	8,191,065	7,422,922	4,928,907	- 3,041,786	- 13,383,155	- 22,514,384	£9,472			
£10,226	2,443,029	12,491,804	12,322,536	12,554,886	11,135,399	4,228,362	- 4,063,275	- 9,667,606	£10,226	V		
£10,979	4,737,615	15,885,126	16,669,317	17,948,043	17,611,428	11,733,498	5,476,170	3,508,322	£10,979			
£11,733	6,891,867	19,070,915	20,798,898	23,074,060	23,770,168	18,922,979	14,681,067	16,126,939	£11,733			
£12,486	9,046,119	22,256,705	24,905,102	28,193,946	29,921,388	26,087,575	23,801,384	28,706,899	£12,486			
£13.240	11.200.371	25,442,495	29.011.305	33.284.204	36.072.610	33.209.215	32,906,066	41.201.812	£13.240			_

RLVs less existing use value

E11,620,000 per hectare
E4,704,435 per acre
Incl premium to landowner
E1,944,000 per hectare
E3,944,000 per hectare

Density -									1
units/ha ->	100 uph	150 uph	200 uph	250 uph	300 uph	350 uph	450 uph	625 uph	
Build costs ->	£1554 per sqm	£1554 per sqm	£2087 per sqm	£2227 per sqm	£2584 per sqm	£2871 per sqm	£3261 per sqm	£3409 per sqm	
Sales value									Sales value
per sq m									per sq m
£3,444	- 12,609,714	- 12,155,085	- 21,488,358	- 31,026,658	- 42,457,148	- 59,225,075	- 86,019,693	- 125,101,128	£3,444
£4,198	- 10,437,657	- 8,921,715	- 17,099,431	- 25,574,317	- 35,914,339	- 51,642,377	- 76,426,624	- 111,809,484	£4,198
£4,951	- 8,194,855	- 5,595,591	- 12,660,227	- 19,979,906	- 29,229,459	- 43,895,028	- 66,666,909	- 98,286,946	£4,951
£5,705	- 5,892,986	- 2,185,273	- 8,183,421	- 14,292,693	- 22,402,507	- 35,983,024	- 56,740,549	- 84,533,514	£5,705
£6,458	- 3,738,734	1,016,475	- 3,974,122	- 8,991,383	- 15,904,016	- 28,400,327	- 47,147,480	- 71,241,871	£6,458
£7,212	- 1,514,315	4,322,509	318,943	- 3,609,828	- 9,382,171	- 20,657,516	- 37,387,766	- 57,719,333	£7,212
£7,965	780,272	7,732,826	4,701,939	1,878,770	- 2,783,265	- 12,890,402	- 27,461,406	- 43,965,901	£7,965
£8,719	2,934,524	10,920,224	8,859,593	7,050,847	3,490,626	- 5,526,994	- 17,975,688	- 30,689,812	£8,719
£9,472	5,088,777	14,106,014	12,991,065	12,222,922	9,728,907	1,758,214	- 8,583,155	- 17,714,384	£9,472
£10,226	7,243,029	17,291,804	17,122,536	17,354,886	15,935,399	9,028,362	736,725	- 4,867,606	£10,226
£10,979	9,537,615	20,685,126	21,469,317	22,748,043	22,411,428	16,533,498	10,276,170	8,308,322	£10,979
£11,733	11,691,867	23,870,915	25,598,898	27,874,060	28,570,168	23,722,979	19,481,067	20,926,939	£11,733
£12,486	13,846,119	27,056,705	29,705,102	32,993,946	34,721,388	30,887,575	28,601,384	33,506,899	£12,486
£13,240	16,000,371	30,242,495	33,811,305	38,084,204	40,872,610	38,009,215	37,706,066	46,001,812	£13,240



RLVs less existing use value 25,000,000 per hectare 22,429,150 per acre 1ccl premium to landowner 27,200,000 per hectare 22,429,150 per acre

Density - units/ha ->	100 uph	150 uph	200 uph	250 uph	300 uph	350 uph	450 uph	625 uph			Value ranges	
Build costs ->	£1554 per sqm	£1554 per sqm				£2871 per sqm				Current	Inflated	Inflated
Sales value									Sales value		(10% real growth)	(25% real growth)
per sq m									per sq m			
£3,444	- 5,865,714	5,411,085	- 14,744,358	- 24,282,658	- 35,713,148	- 52,481,075	- 79,275,693	- 118,357,128	£3,444	A		
£4,198	- 3,693,657	2,177,715	- 10,355,431	- 18,830,317	- 29,170,339	- 44,898,377	- 69,682,624	- 105,065,484	£4,198			
£4,951	- 1,450,855	1,148,409	- 5,916,227	- 13,235,906	- 22,485,459	- 37,151,028	- 59,922,909	- 91,542,946	£4,951			A
£5,705	851,014	4,558,727	- 1,439,421	- 7,548,693	- 15,658,507	- 29,239,024	- 49,996,549	- 77,789,514	£5,705			
£6,458	3,005,266	7,760,475	2,769,878	- 2,247,383	- 9,160,016	- 21,656,327	- 40,403,480	- 64,497,871	£6,458			
£7,212	5,229,685	11,066,509	7,062,943	3,134,172	- 2,638,171	- 13,913,516	- 30,643,766	- 50,975,333	£7,212			
£7,965	7,524,272	14,476,826	11,445,939	8,622,770	3,960,735	- 6,146,402	- 20,717,406	- 37,221,901	£7,965			
£8,719	9,678,524	17,664,224	15,603,593	13,794,847	10,234,626	1,217,006	- 11,231,688	- 23,945,812	£8,719			
£9,472	11,832,777	20,850,014	19,735,065	18,966,922	16,472,907	8,502,214	- 1,839,155	- 10,970,384	£9,472	l V		
£10,226	13,987,029	24,035,804	23,866,536	24,098,886	22,679,399	15,772,362	7,480,725	1,876,394	£10,226			
£10,979	16,281,615	27,429,126	28,213,317	29,492,043	29,155,428	23,277,498	17,020,170	15,052,322	£10,979	1	T	
£11,733	18,435,867	30,614,915	32,342,898	34,618,060	35,314,168	30,466,979	26,225,067	27,670,939	£11,733			7 5
£12,486	20,590,119	33,800,705	36,449,102	39,737,946	41,465,388	37,631,575	35,345,384	40,250,899	£12,486	1		
£13,240	22,744,371	36,986,495	40,555,305	44,828,204	47,616,610	44,753,215	44,450,066	52,745,812	£13,240			V

Density -												
units/ha ->	100 uph	150 uph	200 uph	250 uph	300 uph	350 uph	450 uph	625 uph			Value ranges	
Build costs ->	£1554 per sqm	£1554 per sqm	£2087 per sqm	£2227 per sqm	£2584 per sqm	£2871 per sqm	£3261 per sqm	£3409 per sqm		Current	Inflated	Inflated
Sales value									Sales value		(10% real growth)	(25% real growth)
£per sq m									£per sq m			
£3,444	- 3,465,714	- 3,011,085	- 12,344,358	- 21,882,658	- 33,313,148	- 50,081,075	- 76,875,693	- 115,957,128	£3,444	A		
£4,198	- 1,293,657	222,285	- 7,955,431	- 16,430,317	- 26,770,339	- 42,498,377	- 67,282,624	- 102,665,484	£4,198			
£4,951	949,145	3,548,409	- 3,516,227	- 10,835,906	- 20,085,459	- 34,751,028	- 57,522,909	- 89,142,946	£4,951			A
£5,705	3,251,014	6,958,727	960,579	- 5,148,693	- 13,258,507	- 26,839,024	- 47,596,549	- 75,389,514	£5,705			
£6,458	5,405,266	10,160,475	5,169,878	152,617	- 6,760,016	- 19,256,327	- 38,003,480	- 62,097,871	£6,458			
£7,212	7,629,685	13,466,509	9,462,943	5,534,172	- 238,171	- 11,513,516	- 28,243,766	- 48,575,333	£7,212			
£7,965	9,924,272	16,876,826	13,845,939	11,022,770	6,360,735	- 3,746,402	- 18,317,406	- 34,821,901	£7,965			
£8,719	12,078,524	20,064,224	18,003,593	16,194,847	12,634,626	3,617,006	- 8,831,688	- 21,545,812	£8,719			
£9,472	14,232,777	23,250,014	22,135,065	21,366,922	18,872,907	10,902,214	560,845	- 8,570,384	£9,472			
£10,226	16,387,029	26,435,804	26,266,536	26,498,886	25,079,399	18,172,362	9,880,725	4,276,394	£10,226	V		
£10,979	18,681,615	29,829,126	30,613,317	31,892,043	31,555,428	25,677,498	19,420,170	17,452,322	£10,979		V	
£11,733	20,835,867	33,014,915	34,742,898	37,018,060	37,714,168	32,866,979	28,625,067	30,070,939	£11,733			
£12,486	22,990,119	36,200,705	38,849,102	42,137,946	43,865,388	40,031,575	37,745,384	42,650,899	£12,486			
£13,240	25,144,371	39,386,495	42,955,305	47,228,204	50,016,610	47,153,215	46,850,066	55,145,812	£13,240			V

ODEL .									
Density -]
units/ha ->	100 uph	150 uph	200 uph	250 uph	300 uph	350 uph	450 uph	625 uph	
Build costs ->	£1554 per sqm	£1554 per sqm	£2087 per sqm	£2227 per sqm	£2584 per sqm	£2871 per sqm	£3261 per sqm	£3409 per sqm	
Sales value									Sales value
psm									psm
£3,444	1,334,286	1,788,915	- 7,544,358	- 17,082,658	- 28,513,148	- 45,281,075	- 72,075,693	- 111,157,128	£3,444
£4,198	3,506,343	5,022,285	- 3,155,431	- 11,630,317	- 21,970,339	- 37,698,377	- 62,482,624	- 97,865,484	£4,198
£4,951	5,749,145	8,348,409	1,283,773	- 6,035,906	- 15,285,459	- 29,951,028	- 52,722,909	- 84,342,946	£4,951
£5,705	8,051,014	11,758,727	5,760,579	- 348,693	- 8,458,507	- 22,039,024	- 42,796,549	- 70,589,514	£5,705
£6,458	10,205,266	14,960,475	9,969,878	4,952,617	- 1,960,016	- 14,456,327	- 33,203,480	- 57,297,871	£6,458
£7,212	12,429,685	18,266,509	14,262,943	10,334,172	4,561,829	- 6,713,516	- 23,443,766	- 43,775,333	£7,212
£7,965	14,724,272	21,676,826	18,645,939	15,822,770	11,160,735	1,053,598	- 13,517,406	- 30,021,901	£7,965
£8,719	16,878,524	24,864,224	22,803,593	20,994,847	17,434,626	8,417,006	- 4,031,688	- 16,745,812	£8,719
£9,472	19,032,777	28,050,014	26,935,065	26,166,922	23,672,907	15,702,214	5,360,845	- 3,770,384	£9,472
£10,226	21,187,029	31,235,804	31,066,536	31,298,886	29,879,399	22,972,362	14,680,725	9,076,394	£10,226
£10,979	23,481,615	34,629,126	35,413,317	36,692,043	36,355,428	30,477,498	24,220,170	22,252,322	£10,979
£11,733	25,635,867	37,814,915	39,542,898	41,818,060	42,514,168	37,666,979	33,425,067	34,870,939	£11,733
£12,486	27,790,119	41,000,705	43,649,102	46,937,946	48,665,388	44,831,575	42,545,384	47,450,899	£12,486
£13,240	29,944,371	44,186,495	47,755,305	52,028,204	54,816,610	51,953,215	51,650,066	59,945,812	£13,240

Aff Hsg	40%
% SR	60%
% SO	40%
S106 (private)	£1,500 per unit
S106 (affordable)	£1,500 per unit
CSH (% uplift on Private	0%
CSH (% uplift on AH)	0%
Grant	No
Developer's profi	17%

RLVs less existing use value	£15,620,000 per hectare	Office
	£6,323,887 per acre	

Density -	400	450	000	050	0001	050	450	005						
units/ha -> Build costs->	100 uph	150 uph £1554 per sqm	200 uph	250 uph	300 uph	350 uph	450 uph	625 uph		Curren	 Value r		Infla	wood
	Z 1304 per aqrii	£1354 per squi	22007 per sqrii	zzzzi pei sqiii	22304 per sqrii	ZZO7 i pei sqiii	23201 per sqrii		•	Curren	 (10% rea			l growth)
Sales value									Sales value		(1070100	giomaij	(2070100	ii gionui)
£per sq m				_				_	£per sq m					
£3,444	8	8	8	8	8	8	8	8	£3,444					
£4,198	8	8	8	8	8	8	8	8	£4,198			<u> </u>		
£4,951	8	8	8	8	8	8	8	8	£4,951					
£5,705	8	8	8	8	8	8	8	8	£5,705					\
£6,458	8	8	8	8	8	8	8	8	£6,458				1	_
£7,212	8	8	8	8	8	8	8	⊗	£7,212					
£7,965	8	8	8	8	8	8	8	⊗	£7,965					
£8,719	8	8	(9)	8	8	8	8	®	£8,719					
£9,472	©	8	(3)	8	8	8	8	<u>®</u>	£9,472					
£10,226	©	8	0		0	9	8	<u>®</u>	£10,226	V		7		
£10,979	(0)	(9)	(9)	(9)	(6)	(9)	(9)	0	£10,979		1			
£11,733	0	(6)	<u>©</u>	(9)	8	(9)	(6)	0	£11,733					5
£12,486	(4)	(0)	0	(6)	0	(9)	(6)	(3)	£12,486					
£13,240	<u> </u>	(3)	8		<u>©</u>	8	<u>©</u>	0	£13,240					

RLVs less existing use value	£11,620,000 per hectare	Industrial/Storage/Distribution
	£4,704,453 per acre	

Density -													
units/ha ->	100 uph	150 uph	200 uph	250 uph	300 uph	350 uph	450 uph	625 uph			Value ranges		
Build costs ->	£1554 per sqm	£1554 per sqm	£2087 per sqm	£2227 per sqm	£2584 per sqm	£2871 per sqm	£3261 per sqm	£3409 per sqm		Current	Inflated	Inflate	
Sales value									Sales value		(10% real growth)	(25% real g	rowth)
per sq m									per sq m				
£3,444	8	8	8	8	8	8	8	8	£3,444	A			
£4,198	8	8	8	8	8	8	8	8	£4,198		A		
£4,951	8	8	8	8	8	8	8	8	£4,951				
£5,705	8	8	8	8	8	8	8	8	£5,705				
£6,458	8	8	8	8	8	8	8	8	£6,458				•
£7,212	8	8	<u>©</u>	8	8	8	8	8	£7,212				
£7,965	8	8	<u>©</u>	8	8	8	8	8	£7,965				
£8,719	8	8	<u>©</u>	8	©	8	8	8	£8,719				
£9,472	8	8	<u> </u>	3	0	©	8	8	£9,472				
£10,226	8	8	<u> </u>	8	0	8	3	8	£10,226	V			
£10,979	8	8	<u> </u>	8	8	8	<u> </u>	<u> </u>	£10,979		V		
£11,733	<u>(8)</u>	8	(9)	9	0	9	(9)	(9)	£11,733				
£12,486	<u>(8)</u>	8	(9)	9	0	9	(3)	(8)	£12,486				
£13,240	(2)	<u>©</u>	(9)	(3)	<u>©</u>	<u> </u>	<u>©</u>	<u>©</u>	£13,240			▼	

RLVs less existing use value	£6,000,000 per hectare	Car Parking sites etc
	£2,429,150 per acre	

RLVs less exist	ting use value			£6,000,000 £2,429,150	per hectare per acre		Car Parking sit	es etc				
Density - units/ha ->	100 uph	150 uph	200 uph	250 uph	300 uph	350 uph	450 uph	625 uph			Value ranges	
Build costs ->		£1554 per sqm								Current	Inflated	Inflated
Sales value £per sq m									Sales value £per sq m		(10% real growth)	(25% real growth)
£3,444	8	8	8	8	8	8	8	8	£3,444	A		
£4,198	8	8	8	8	8	8	8	8	£4,198		A	
£4,951	8	8	8	8	8	8	8	8	£4,951			A
£5,705	8	8	8	8	8	8	8	8	£5,705			
£6,458	8	8	(5)	8	8	8	8	8	£6,458			1
£7,212	8	8	(5)	8	8	8	8	8	£7,212			
£7,965	8	8	(6)	0	8	8	8	8	£7,965			
£8,719	(3)	(6)	(3)	0	(8)	8	8	8	£8,719			
£9,472	(8)	(0)	(9)	0	(8)	8	8	8	£9,472			
£10,226	<u>(8)</u>	0	0	0	0	8	0	8	£10,226	V		
£10,979	<u>(8)</u>	0	0	0	0	8	0	8	£10,979		V	
£11,733	(2)	0	0	0	0	8	0	0	£11,733			
£12,486	8	0	0	©	9	9	9	0	£12,486			
£13,240	8	8	8	0	3	0	0	8	£13,240			V

RLVs less existing use value	£4,000,000 per hectare	Community sites/backlands
	£1,619,433 per acre	

Density - units/ha ->	100 uph	150 uph	200 uph	250 uph	300 uph	350 uph	450 uph	625 uph			Value ranges		
Build costs ->		£1554 per sqm								Current Inflated		Inflated	
Sales value									Sales value		(10% real growth)	(25% real growth)	
per sq m									per sq m				
£3,444	8	8	8	8	8	8	8	8	£3,444	A			
£4,198	8	8	8	8	8	8	8	8	£4,198				
£4,951	(3)	(3)	8	8	8	8	8	8	£4,951				
£5,705	<u> </u>	<u>©</u>	<u>©</u>	8	8	8	8	8	£5,705			I 🔼	
£6,458	(0	G	(3)	8	8	8	⊗	£6,458			T	
£7,212	<u>(0)</u>	0	G	8	8	8	8	⊗	£7,212				
£7,965	8	8	<u>G</u>	8	0	8	8	®	£7,965				
£8,719	8	8	<u>()</u>	8	0	0	8	®	£8,719				
£9,472	8	8	0	8	0	0	(3)	<u>®</u>	£9,472				
£10,226	©	8	0	8	0	0	(3)	0	£10,226	V			
£10,979	(8	0		0	0	(3)	0	£10,979		V		
£11,733	<u>©</u>	8	9	<u> </u>	0	0	0	9	£11,733				
£12,486	<u>©</u>	8	<u> </u>	9	8	8	3	<u> </u>	£12,486				
£13,240	(0	G		0	0	(8)	G	£13,240			V	

	8								
Density - units/ha ->	100 uph	150 uph	200 uph	250 uph	300 uph	350 uph	450 uph	625 uph	
intorna >	Too upii	100 upii	200 0011	200 0011	000 001	000 upii	400 dpi1	OLO Upii	1
uild costs ->	£1554 per sqm	£1554 per sqm	£2087 per sqm	£2227 per sqm	£2584 per sqm	£2871 per sqm	£3261 per sqm	£3409 per sqm	1
ales value									Sales value
er sm									per sm
£3,444	1,599,050	2.187.982	- 6.928.675	- 16.297.220	- 27.530.117	- 44.091.628	- 70.473.382	- 108.858.126	00.444
£4,198	3,771,105	5.421.353	- 6,928,675	- 10,844,880	- 27,530,117	- 44,091,628 - 36,508,930	- 70,473,382 - 60.880.312	- 108,858,126 - 95,566,482	£3,444
£4,198 £4.951	6.013.907	5,421,353 8.741.618	1.882.107	- 10,844,880 - 5.250.468	- 14.302.427	- 28.761.580		- 95,566,482 - 82,043,944	£4,198 £4,951
							- 51,120,597		
£5,705	8,312,088	12,151,937	6,350,224	421,811	- 7,475,475	- 20,849,577	- 41,194,237	- 68,290,512	£5,705
£6,458	10,466,341	15,353,684	10,559,522	5,716,145	- 990,687	- 13,266,879	- 31,601,168	- 54,998,869	£6,458
£7,212	12,690,760	18,659,717	14,843,888	11,086,726	5,517,438	- 5,540,481	- 21,841,454	- 41,476,332	£7,212
£7,965	14,985,345	22,066,664	19,226,884	16,564,338	12,102,610	2,210,202	- 11,915,094	- 27,722,899	£7,965
£8,719	17,139,598	25,252,454	23,375,829	21,736,414	18,376,501	9,572,221	- 2,451,259	- 14,477,448	£8,719
£9,472	19,293,850	28,438,243	27,507,301	26,903,438	24,601,033	16,842,368	6,919,367	- 1,532,694	£9,472
£10,226	21,448,102	31,624,034	31,638,773	32,029,455	30,807,523	24,099,477	16,232,060	11,283,377	£10,226
£10,979	23,742,689	35,017,355	35,985,554	37,422,612	37,277,306	31,601,185	25,756,760	24,459,304	£10,979
£11,733	25,896,941	38,203,144	40,106,416	42,548,629	43,428,527	38,790,665	34,955,335	37,047,179	£11,733
£12,486	28,051,193	41,388,935	44,212,619	47,657,504	49,579,748	45,938,775	44,060,017	49,627,139	£12,486
£13,240	30,205,446	44,574,725	48,318,823	52,747,762	55,730,969	53,060,416	53,164,700	62,091,275	£13,240
rivate floor area	4.594	6.876	0.168	11.480	13.762	16.044	20.628	28.650	

Aff Hsg	40%
% SR	50%
% SO	50%
S106 (private)	£1,500 per unit
S106 (affordable)	£1,500 per unit
CSH (uplift p.u. on PD)	Level 4
CSH (p.u. uplift on AH)	Level 4
Grant	No
Developer's profit	17%
CIL (per sqm)*	£250

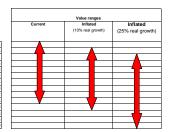
RLVs less existing use value £15,620,000 per hectare £6,323,887 per acre Incl premium to landowner £18,744,000 per hectare

Density -					l .	l .			1			
units/ha ->	100 uph	150 uph	200 uph	250 uph	300 uph	350 uph	450 uph	625 uph			Value ranges	
Build costs ->	£1554 per sqm	£1554 per sqm	£2087 per sqm	£2227 per sqm	£2584 per sqm	£2871 per sqm	£3261 per sqm	£3409 per sqm		Current	Inflated	Inflated
Sales value									Sales value		(10% real growth)	(25% real growth)
per sq m									per sq m			
£3,444	- 17,144,950	- 16,556,018	- 25,672,675	- 35,041,220	- 46,274,117	- 62,835,628	- 89,217,382	- 127,602,126	£3,444			
£4,198	- 14,972,895	- 13,322,647	- 21,283,747	- 29,588,880	- 39,731,308	- 55,252,930	- 79,624,312		£4,198			
£4,951	- 12,730,093	- 10,002,382	- 16,861,893	- 23,994,468	- 33,046,427	- 47,505,580	- 69,864,597	- 100,787,944	£4,951			A
£5,705	- 10,431,912	- 6,592,063	- 12,393,776	- 18,322,189	- 26,219,475	- 39,593,577	- 59,938,237	- 87,034,512	£5,705			
£6,458	- 8,277,659	- 3,390,316	- 8,184,478	- 13,027,855	- 19,734,687	- 32,010,879	- 50,345,168	- 73,742,869	£6,458			I 1
£7,212	- 6,053,240	- 84,283	- 3,900,112	- 7,657,274	- 13,226,562	- 24,284,481	- 40,585,454	- 60,220,332	£7,212			
£7,965	- 3,758,655	3,322,664	482,884	- 2,179,662	- 6,641,390	- 16,533,798	- 30,659,094	- 46,466,899	£7,965			
£8,719	- 1,604,402	6,508,454	4,631,829	2,992,414		- 9,171,779	- 21,195,259	- 33,221,448	£8,719			
£9,472	549,850	9,694,243	8,763,301	8,159,438	5,857,033	- 1,901,632	- 11,824,633	- 20,276,694	£9,472			
£10,226	2,704,102	12,880,034	12,894,773	13,285,455	12,063,523	5,355,477	- 2,511,940	- 7,460,623	£10,226	V		
£10,979	4,998,689	16,273,355	17,241,554	18,678,612	18,533,306	12,857,185	7,012,760	5,715,304	£10,979		▼	
£11,733	7,152,941	19,459,144	21,362,416	23,804,629	24,684,527	20,046,665	16,211,335	18,303,179	£11,733			
£12,486	9,307,193	22,644,935	25,468,619	28,913,504	30,835,748	27,194,775	25,316,017	30,883,139	£12,486			
£13,240	11,461,446	25,830,725	29,574,823	34,003,762	36,986,969	34,316,416	34,420,700	43,347,275	£13,240			V

Industrial/Storage/Distribution

RLVs less existing use value £11,620,000 per hectare £4,704,453 per acre Incl premium to landowner £13,944,000 per hectare

Density -									
units/ha ->	100 uph	150 uph	200 uph	250 uph	300 uph	350 uph	450 uph	625 uph	
Build costs ->	£1554 per sqm	£1554 per sqm	£2087 per sqm	£2227 per sqm	£2584 per sqm	£2871 per sqm	£3261 per sqm	£3409 per sqm	
Sales value	•	•	•	•	•	•	•	•	Sales value
per sq m									per sq m
£3,444	- 12,344,950	- 11,756,018	- 20,872,675	- 30,241,220	- 41,474,117	- 58,035,628	- 84,417,382	- 122,802,126	£3,444
£4,198	- 10,172,895	- 8,522,647	- 16,483,747	- 24,788,880	- 34,931,308	- 50,452,930	- 74,824,312	- 109,510,482	£4,198
£4,951	- 7,930,093	- 5,202,382	- 12,061,893	- 19,194,468	- 28,246,427	- 42,705,580	- 65,064,597	- 95,987,944	£4,951
£5,705	- 5,631,912	- 1,792,063	- 7,593,776	- 13,522,189	- 21,419,475	- 34,793,577	- 55,138,237	- 82,234,512	£5,705
£6,458	- 3,477,659	1,409,684	- 3,384,478	- 8,227,855	- 14,934,687	- 27,210,879	- 45,545,168	- 68,942,869	£6,458
£7,212	- 1,253,240	4,715,717	899,888	- 2,857,274	- 8,426,562	- 19,484,481	- 35,785,454	- 55,420,332	£7,212
£7,965	1,041,345	8,122,664	5,282,884	2,620,338	- 1,841,390	- 11,733,798	- 25,859,094	- 41,666,899	£7,965
£8,719	3,195,598	11,308,454	9,431,829	7,792,414	4,432,501	- 4,371,779	- 16,395,259	- 28,421,448	£8,719
£9,472	5,349,850	14,494,243	13,563,301	12,959,438	10,657,033	2,898,368	- 7,024,633	- 15,476,694	£9,472
£10,226	7,504,102	17,680,034	17,694,773	18,085,455	16,863,523	10,155,477	2,288,060	- 2,660,623	£10,226
£10,979	9,798,689	21,073,355	22,041,554	23,478,612	23,333,306	17,657,185	11,812,760	10,515,304	£10,979
£11,733	11,952,941	24,259,144	26,162,416	28,604,629	29,484,527	24,846,665	21,011,335	23,103,179	£11,733
£12,486	14,107,193	27,444,935	30,268,619	33,713,504	35,635,748	31,994,775	30,116,017	35,683,139	£12,486
£13,240	16,261,446	30,630,725	34,374,823	38,803,762	41,786,969	39,116,416	39,220,700	48,147,275	£13,240



RLVs less existing use value 25,000,000 per hectare 22,429,150 per acre 1ccl premium to landowner 27,200,000 per hectare 22,429,150 per acre

Density -	400	450		050	000	050	450	005				
units/ha ->	100 uph	150 uph	200 uph	250 uph	300 uph	350 uph	450 uph	625 uph			Value ranges	
Build costs ->	£1554 per sqm	£1554 per sqm	£2087 per sqm	£2227 per sqm	£2584 per sqm	£2871 per sqm	£3261 per sqm	£3409 per sqm		Current	Inflated	Inflated
Sales value									Sales value		(10% real growth)	(25% real growth)
per sq m									per sq m			
£3,444	- 5,600,950	- 5,012,018	- 14,128,675	- 23,497,220	- 34,730,117	- 51,291,628	- 77,673,382	- 116,058,126	£3,444			
£4,198	- 3,428,895	- 1,778,647	- 9,739,747	- 18,044,880	- 28,187,308	- 43,708,930	- 68,080,312	- 102,766,482	£4,198			
£4,951	- 1,186,093	1,541,618	- 5,317,893	- 12,450,468	- 21,502,427	- 35,961,580	- 58,320,597	- 89,243,944	£4,951			
£5,705	1,112,088	4,951,937	- 849,776	- 6,778,189	- 14,675,475	- 28,049,577	- 48,394,237	- 75,490,512	£5,705			
£6,458	3,266,341	8,153,684	3,359,522	- 1,483,855	- 8,190,687	- 20,466,879	- 38,801,168	- 62,198,869	£6,458			1
£7,212	5,490,760	11,459,717	7,643,888	3,886,726	- 1,682,562	- 12,740,481	- 29,041,454	- 48,676,332	£7,212			
£7,965	7,785,345	14,866,664	12,026,884	9,364,338	4,902,610	- 4,989,798	- 19,115,094	- 34,922,899	£7,965			
£8,719	9,939,598	18,052,454	16,175,829	14,536,414	11,176,501	2,372,221	- 9,651,259	- 21,677,448	£8,719			
£9,472	12,093,850	21,238,243	20,307,301	19,703,438	17,401,033	9,642,368	- 280,633	- 8,732,694	£9,472			
£10,226	14,248,102	24,424,034	24,438,773	24,829,455	23,607,523	16,899,477	9,032,060	4,083,377	£10,226	V		
£10,979	16,542,689	27,817,355	28,785,554	30,222,612	30,077,306	24,401,185	18,556,760	17,259,304	£10,979		V	
£11,733	18,696,941	31,003,144	32,906,416	35,348,629	36,228,527	31,590,665	27,755,335	29,847,179	£11,733			, ,
£12,486	20,851,193	34,188,935	37,012,619	40,457,504	42,379,748	38,738,775	36,860,017	42,427,139	£12,486			
£13,240	23,005,446	37,374,725	41,118,823	45,547,762	48,530,969	45,860,416	45,964,700	54,891,275	£13,240			V

RLVs less existing use value £4,000,000 per hectare £1,619,433 per acre £1,619,433 per acre £4,800,000 per hectare

Density -	400	450	000	050	0001	050	450	005				
units/ha ->	100 uph	150 uph	200 uph	250 uph	300 uph	350 uph	450 uph	625 uph	1		Value ranges	
Build costs ->	£1554 per sqm	£1554 per sqm	£2087 per sqm	£2227 per sqm	£2584 per sqm	£2871 per sqm	£3261 per sqm	£3409 per sqm		Current	Inflated	Inflated
Sales value									Sales value		(10% real growth)	(25% real growth)
£per sq m									£per sq m			
£3,444	- 3,200,950	- 2,612,018	- 11,728,675	- 21,097,220	- 32,330,117	- 48,891,628	- 75,273,382	- 113,658,126	£3,444	A		
£4,198	- 1,028,895	621,353	- 7,339,747	- 15,644,880	- 25,787,308	- 41,308,930	- 65,680,312	- 100,366,482	£4,198			
£4,951	1,213,907	3,941,618	- 2,917,893	- 10,050,468	- 19,102,427	- 33,561,580	- 55,920,597	- 86,843,944	£4,951			_ A
£5,705	3,512,088	7,351,937	1,550,224	- 4,378,189	- 12,275,475	- 25,649,577	- 45,994,237	- 73,090,512	£5,705			
£6,458	5,666,341	10,553,684	5,759,522	916,145	- 5,790,687	- 18,066,879	- 36,401,168	- 59,798,869	£6,458			4
£7,212	7,890,760	13,859,717	10,043,888	6,286,726	717,438	- 10,340,481	- 26,641,454	- 46,276,332	£7,212			
£7,965	10,185,345	17,266,664	14,426,884	11,764,338	7,302,610	- 2,589,798	- 16,715,094	- 32,522,899	£7,965			
£8,719	12,339,598	20,452,454	18,575,829	16,936,414	13,576,501	4,772,221	- 7,251,259	- 19,277,448	£8,719			
£9,472	14,493,850	23,638,243	22,707,301	22,103,438	19,801,033	12,042,368	2,119,367	- 6,332,694	£9,472			
£10,226	16,648,102	26,824,034	26,838,773	27,229,455	26,007,523	19,299,477	11,432,060	6,483,377	£10,226	V		
£10,979	18,942,689	30,217,355	31,185,554	32,622,612	32,477,306	26,801,185	20,956,760	19,659,304	£10,979		V	
£11,733	21,096,941	33,403,144	35,306,416	37,748,629	38,628,527	33,990,665	30,155,335	32,247,179	£11,733			
£12,486	23,251,193	36,588,935	39,412,619	42,857,504	44,779,748	41,138,775	39,260,017	44,827,139	£12,486			
£13,240	25,405,446	39,774,725	43,518,823	47,947,762	50,930,969	48,260,416	48,364,700	57,291,275	£13,240			V

ODEL									
Density -									1
units/ha ->	100 uph	150 uph	200 uph	250 uph	300 uph	350 uph	450 uph	625 uph	
Build costs ->	£1554 per sqm	£1554 per sqm	£2087 per sqm	£2227 per sqm	£2584 per sqm	£2871 per sqm	£3261 per sqm	£3409 per sqm	
Sales value									Sales value
psm									psm
£3,444	1,599,050	2,187,982	- 6,928,675	- 16,297,220	- 27,530,117	- 44,091,628	- 70,473,382	- 108,858,126	£3,444
£4,198	3,771,105	5,421,353	- 2,539,747	- 10,844,880	- 20,987,308	- 36,508,930	- 60,880,312	- 95,566,482	£4,198
£4,951	6,013,907	8,741,618	1,882,107	- 5,250,468	- 14,302,427	- 28,761,580	- 51,120,597	- 82,043,944	£4,951
£5,705	8,312,088	12,151,937	6,350,224	421,811	- 7,475,475	- 20,849,577	- 41,194,237	- 68,290,512	£5,705
£6,458	10,466,341	15,353,684	10,559,522	5,716,145	- 990,687	- 13,266,879	- 31,601,168	- 54,998,869	£6,458
£7,212	12,690,760	18,659,717	14,843,888	11,086,726	5,517,438	- 5,540,481	- 21,841,454	- 41,476,332	£7,212
£7,965	14,985,345	22,066,664	19,226,884	16,564,338	12,102,610	2,210,202	- 11,915,094	- 27,722,899	£7,965
£8,719	17,139,598	25,252,454	23,375,829	21,736,414	18,376,501	9,572,221	- 2,451,259	- 14,477,448	£8,719
£9,472	19,293,850	28,438,243	27,507,301	26,903,438	24,601,033	16,842,368	6,919,367	- 1,532,694	£9,472
£10,226	21,448,102	31,624,034	31,638,773	32,029,455	30,807,523	24,099,477	16,232,060	11,283,377	£10,226
£10,979	23,742,689	35,017,355	35,985,554	37,422,612		31,601,185	25,756,760	24,459,304	£10,979
£11,733	25,896,941	38,203,144	40,106,416	42,548,629	43,428,527	38,790,665	34,955,335	37,047,179	£11,733
£12,486	28,051,193	41,388,935	44,212,619	47,657,504	49,579,748	45,938,775	44,060,017	49,627,139	£12,486
£13,240	30,205,446	44,574,725	48,318,823	52,747,762	55,730,969	53,060,416	53,164,700	62,091,275	£13,240

Aff Hsg	40%
% SR	50%
% SO	50%
S106 (private)	£1,500 per unit
S106 (affordable)	£1,500 per unit
CSH (% uplift on Private	0%
CSH (% uplift on AH)	0%
Grant	No
Developer's profi	17%

RLVs less existing use value	£15,620,000 per hectare	Office
	£6,323,887 per acre	

Density - units/ha ->	100 uph	150 uph	200 uph	250 uph	300 uph	350 uph	450 uph	625 uph			Value ranges	
Build costs->	£1554 per sqm	£1554 per sqm	£2087 per sqm	£2227 per sqm	£2584 per sqm	£2871 per sqm	£3261 per sqm	£3409 per sqm		Current	Inflated	Inflated
Sales value £per sq m									Sales value £per sq m		(10% real growth)	(25% real growth)
£3,444	8	8	8	8	8	8	8	8	£3,444	A		
£4,198	8	8	8	8	8	8	8	8	£4,198		A	
£4,951	8	8	8	8	8	8	8	8	£4,951			<u> </u>
£5,705	8	8	8	8	8	8	8	8	£5,705			
£6,458	8	8	8	8	8	8	8	8	£6,458			_
£7,212	8	8	8	8	8	8	8	8	£7,212			
£7,965	8	8	8	8	8	8	8	8	£7,965			
£8,719	8	8	8	8	8	8	8	8	£8,719			
£9,472	(2)	8	(8)	8	8	8	8	8	£9,472			
£10,226	(9)	8	9	9	0	9	8	8	£10,226	V		
£10,979	(3)	(3)	(8)	8	(9)	(9)	(8)	(8)	£10,979		V	
£11,733	(3)	(6)	(8)	(8)	(3)	(9)	(6)	(8)	£11,733			_
£12,486	<u> </u>	(0)	8	8	(0)	(0)	(6)	8	£12,486			
£13,240	8	8	0	(8)	0	0	9	0	£13,240			V

RLVs less existing use value	£11,620,000 per hectare	Industrial/Storage/Distribution
	£4,704,453 per acre	

Density - units/ha ->	100 uph	150 uph	200 uph	250 uph	300 uph	350 uph	450 uph	625 uph					
Build costs ->						£2871 per sqm				Current	Value ranges Inflated	Inflate	he
Sales value per sq m		1	1			1220.1			Sales value per sq m		(10% real growth)	(25% real g	
£3,444	8	8	8	8	8	8	8	8	£3,444				
£4,198	8	8	8	8	8	8	8	8	£4,198		A		
£4,951	8	8	8	8	8	8	8	8	£4,951			A	
£5,705	8	8	8	8	8	8	8	8	£5,705				
£6,458	8	0	8	8	8	8	8	8	£6,458				
£7,212	8	0	8	8	8	8	8	⊗	£7,212				
£7,965	(2)	0	8	0	8	8	8	⊗	£7,965				
£8,719	8	8	8	8	<u>(3)</u>	8	8	8	£8,719				
£9,472	8	0	9	0	<u>©</u>	0	8	8	£9,472				
£10,226	(3)	0	9	0	0	0	(⊗	£10,226	V			
£10,979	©	(0)	(0)	0	(9)	0	(9)	(0)	£10,979		V		
£11,733	©	0	(9)	(9)	(9)	(9)	0	(0)	£11,733				
£12,486	<u>©</u>	0	8	0	0	0	(0)	0	£12,486				
£13 240	<u>(8)</u>	(3)	(8)	(3)	(5)	(3)	(0)	3	£13 240			V	

RLVs less existing use value	£6,000,000 per hectare	Car Parking sites etc
	£2,429,150 per acre	

RLVs less exist	ting use value			£6,000,000 £2,429,150	per hectare per acre		Car Parking sit	tes etc				
Density - units/ha ->	100 uph	150 uph	200 uph	250 uph	300 uph	350 uph	450 uph	625 uph			Value ranges	
Build costs ->		£1554 per sqm					£3261 per sqm			Current	Inflated	Inflated
Sales value £per sq m									Sales value £per sq m		(10% real growth)	(25% real growth)
£3,444	8	8	8	8	8	8	8	8	£3,444	A		
£4,198	8	8	8	8	8	8	8	8	£4,198		A	
£4,951	8	<u>(3)</u>	8	8	8	8	8	8	£4,951			A
£5,705	8	<u> </u>	8	8	8	8	8	8	£5,705			
£6,458	9	<u> </u>	0	8	8	8	8	8	£6,458			1
£7,212	8	3	(3)	9	8	8	8	8	£7,212			
£7,965	(6)	<u>(3)</u>	(6)	<u> </u>	0	8	8	8	£7,965			
£8,719	(0)	(9)	(6)	(9)	0	8	8	8	£8,719			
£9,472	(0)	(9)	(9)	(9)	0	8	8	8	£9,472			
£10,226	0	(0)	0	(3)	0	0	0	0	£10,226	V		
£10,979	8	(8)	(0)	(9)	0	8	8	(8)	£10,979		V	
£11,733	8	8	(0)	8	0	8	0	(9)	£11,733			-
£12,486	0	8	(0)	8	0	8	0	(9)	£12,486			
£13,240	0	8	0	8	0	0	0	(9)	£13,240			V

RLVs less existing use value	£4,000,000 per hectare	Community sites/backlands
	£1,619,433 per acre	

units/ha ->	400	450	000 1	050	000	350 uph	450	625 uph				
units/na -> Build costs ->	100 uph	150 uph	200 uph £2087 per sqm	250 uph	300 uph		450 uph			Current	Value ranges Inflated	Inflated
Sales value	£1304 per squi	Z 1354 per sqrii	22007 per sqrii	zzzzr pei aqiii	22304 per sqrii	ZZO7 i pei sqiii	23201 per sqrii		Sales value	Current	(10% real growth)	(25% real growth
er sq m									per sq m			(== /= /= = =
		•		•						-		
£3,444	8	8	8	8	8	8	8	8	£3,444			
£4,198	8	(3)	8	8	8	8	8	8	£4,198		A	
£4,951	(8)	0	8	8	8	8	8	8	£4,951			
£5,705	<u>©</u>	<u>©</u>	<u> </u>	8	8	8	8	8	£5,705			
£6,458	8	(0)	0	0	8	8	8	8	£6,458			1
£7,212	8	(0)	0	0	0	8	8	8	£7,212			
£7,965	8	8	0	0	8	8	8	8	£7,965			
£8,719	8	8	0	8	8	0	8	8	£8,719			
£9,472	0	8	0	8	0	0	8	8	£9,472			
£10,226	0	0	0	8	0	0	8	0	£10,226	V		
£10,979	(2)	0	0	8	©	0	(3)	(£10,979		V	
£11,733	(8)	0	0	0	0	0	0	8	£11,733			4
£12,486	8	0	<u> </u>	0	0	9	9	<u>©</u>	£12,486			
£13,240	©	8	©	8		8		8	£13,240			V

MODEL 19										Aff Hsg
Density -									1	
units/ha ->	100 uph	150 uph	200 uph	250 uph	300 uph	350 uph	450 uph	625 uph		% SR
]	% SO
Build costs ->	£1554 per sqm	£1554 per sqm	£2087 per sqm	£2227 per sqm	£2584 per sqm	£2871 per sqm	£3261 per sqm	£3409 per sqm	1	S106 (priv.
Sales value									Sales value	
per sm									per sm	S106 (affo
										CSH (uplif
£3,444	958,905	1,230,204	- 8,297,750	- 18,018,432	- 29,631,969	- 46,577,506	- 73,709,787	- 113,420,144	£3,444	CSH (p.u.
£4,198	3,052,453	4,346,705	- 4,067,459	- 12,763,165	- 23,325,648	- 39,268,881	- 64,463,456	- 100,608,921	£4,198	Grant
£4,951	5,214,190	7,559,851	235,595	- 7,370,960	- 16,882,389	- 31,801,555	- 55,056,501	- 87,575,150	£4,951	Developer
£5,705	7,437,456	10,846,906	4,561,575	- 1,867,830	- 10,302,194	- 24,175,529	- 45,488,927	- 74,318,830	£5,705	CIL (per sqm
£6,458	9,513,844	13,932,927	8,626,564	3,263,372	- 4,008,820	- 16,866,905	- 36,242,594	- 61,507,607	£6,458	
£7,212	11,657,863	17,119,465	12,778,864	8,471,941	2,307,096	- 9,399,578	- 26,835,640	- 48,473,836	£7,212	* plus Mayora
£7,965	13,869,513	20,406,520	17,003,438	13,773,830	8,696,600	- 1,852,055	- 17,268,065	- 35,217,516	£7,965	
£8,719	15,945,900	23,485,053	21,018,757	18,768,843	14,744,445	5,260,109	- 8,067,676	- 22,406,294	£8,719	
£9,472	18,022,287	26,555,694	25,007,380	23,753,976	20,787,115	12,322,278	1,040,141	- 9,748,446	£9,472	
£10,226	20,098,675	29,626,335	28,989,522	28,722,025	26,769,275	19,329,650	10,025,978	2,690,647	£10,226	
£10,979	22,310,324	32,897,006	33,179,190	33,920,247	33,011,230	26,603,843	19,278,282	15,417,022	£10,979	
£11,733	24,386,713	35,967,647	37,161,332	38,860,987	38,977,267	33,533,463	28,150,472	27,662,980	£11,733	
£12,486	26,463,100	39,038,288	41,131,735	43,801,727	44,906,155	40,463,082	36,998,862	39,788,242		
£13,240	28,539,488	42,108,929	45,089,521	48,723,691	50,835,042	47,343,703	45,774,460	51,913,505	£13,240	

CSH (uplift p.u. on PD)	Le
CSH (p.u. uplift on AH)	Le
Grant	
Developer's profit	

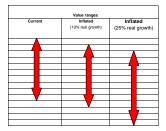
uo (private)	£1,500 per unit
06 (affordable)	£1,500 per unit
H (uplift p.u. on PD)	Level 4
H (p.u. uplift on AH)	Level 4
ant	No
veloper's profit	20%
(per sqm)*	£250

oral CIL of £50 per sqm

Density -														
units/ha ->	100 uph	150 uph	200 uph	250 uph	300 uph	350 uph	450 uph	625 uph			Value ran	ges		
Build costs ->	£1554 per sqm	£1554 per sqm	£2087 per sqm	£2227 per sqm	£2584 per sqm	£2871 per sqm	£3261 per sqm	£3409 per sqm		Current	Inflate	d	Infla	ted
Sales value									Sales value		(10% real g	rowth)	(25% rea	growth
per sq m									per sq m					
£3,444	- 17,785,095	- 17,513,796	- 27,041,750	- 36,762,432	- 48,375,969	- 65,321,506	- 92,453,787	- 132,164,144	£3,444					
£4,198	- 15,691,547	- 14,397,295	- 22,811,459	- 31,507,165	- 42,069,648	- 58,012,881	- 83,207,456	- 119,352,921	£4,198		_			
£4,951	- 13,529,810	- 11,184,149	- 18,508,405	- 26,114,960	- 35,626,389	- 50,545,555	- 73,800,501	- 106,319,150	£4,951				/	
£5,705	- 11,306,544	- 7,897,094	- 14,182,425	- 20,611,830	- 29,046,194	- 42,919,529	- 64,232,927	- 93,062,830	£5,705				/	
£6,458	- 9,230,156	- 4,811,073	- 10,117,436	- 15,480,628	- 22,752,820	- 35,610,905	- 54,986,594	- 80,251,607	£6,458				4	_
£7,212	- 7,086,137	- 1,624,535	- 5,965,136	- 10,272,059	- 16,436,904	- 28,143,578	- 45,579,640	- 67,217,836	£7,212					
£7,965	- 4,874,487	1,662,520	- 1,740,562	- 4,970,170	- 10,047,400	- 20,596,055	- 36,012,065	- 53,961,516	£7,965					
£8,719	- 2,798,100	4,741,053	2,274,757	24,843	- 3,999,555	- 13,483,891	- 26,811,676	- 41,150,294	£8,719					
£9,472	- 721,713	7,811,694	6,263,380	5,009,976	2,043,115	- 6,421,722	- 17,703,859	- 28,492,446	£9,472					
£10,226	1,354,675	10,882,335	10,245,522	9,978,025	8,025,275	585,650	- 8,718,022	- 16,053,353	£10,226	V		7		
£10,979	3,566,324	14,153,006	14,435,190	15,176,247	14,267,230	7,859,843	534,282	- 3,326,978	£10,979		V			
£11,733	5,642,713	17,223,647	18,417,332	20,116,987	20,233,267	14,789,463	9,406,472	8,918,980	£11,733				-	5
£12,486	7,719,100	20,294,288	22,387,735	25,057,727	26,162,155	21,719,082	18,254,862	21,044,242	£12,486					7
£13.240	9.795.488	23.364.929	26.345.521	29.979.691	32.091.042	28.599.703	27.030.460	33.169.505	£13,240				1	

e £11,620,000 per hectare £4,704,453 per acre Incl premium to landowner £13,944,000 per hectare Industrial/Storage/Distribution RLVs less existing use value

Density -									1
units/ha ->	100 uph	150 uph	200 uph	250 uph	300 uph	350 uph	450 uph	625 uph	
Build costs ->	£1554 per sqm	£1554 per sqm	£2087 per sqm	£2227 per sqm	£2584 per sqm	£2871 per sqm	£3261 per sqm	£3409 per sqm]
Sales value		•	•	•	•		•		Sales value
per sq m									per sq m
£3,444	- 12,985,095	- 12,713,796	- 22,241,750	- 31,962,432	- 43,575,969	- 60,521,506	- 87,653,787	- 127,364,144	£3,444
£4,198	- 10,891,547	- 9,597,295	- 18,011,459	- 26,707,165	- 37,269,648	- 53,212,881	- 78,407,456	- 114,552,921	£4,198
£4,951	- 8,729,810	- 6,384,149	- 13,708,405	- 21,314,960	- 30,826,389	- 45,745,555	- 69,000,501	- 101,519,150	£4,951
£5,705	- 6,506,544	- 3,097,094	- 9,382,425	- 15,811,830	- 24,246,194	- 38,119,529	- 59,432,927	- 88,262,830	£5,705
£6,458	- 4,430,156	- 11,073	- 5,317,436	- 10,680,628	- 17,952,820	- 30,810,905	- 50,186,594	- 75,451,607	£6,458
£7,212	- 2,286,137	3,175,465	- 1,165,136	- 5,472,059	- 11,636,904	- 23,343,578	- 40,779,640	- 62,417,836	£7,212
£7,965	- 74,487	6,462,520	3,059,438	- 170,170	- 5,247,400	- 15,796,055	- 31,212,065	- 49,161,516	£7,965
£8,719	2,001,900	9,541,053	7,074,757	4,824,843	800,445	- 8,683,891	- 22,011,676	- 36,350,294	£8,719
£9,472	4,078,287	12,611,694	11,063,380	9,809,976	6,843,115	- 1,621,722	- 12,903,859	- 23,692,446	£9,472
£10,226	6,154,675	15,682,335	15,045,522	14,778,025	12,825,275	5,385,650	- 3,918,022	- 11,253,353	£10,226
£10,979	8,366,324	18,953,006	19,235,190	19,976,247	19,067,230	12,659,843	5,334,282	1,473,022	£10,979
£11,733	10,442,713	22,023,647	23,217,332	24,916,987	25,033,267	19,589,463	14,206,472	13,718,980	£11,733
£12,486	12,519,100	25,094,288	27,187,735	29,857,727	30,962,155	26,519,082	23,054,862	25,844,242	£12,486
£12 240	14 505 400	29 164 020	21 145 521	24 770 601	26 901 042	22 200 702	21 920 460	27 060 606	£12 240



tue £6,000,000 per hectare £2,429,150 per acre
Incl premium to landowner £7,200,000 per hectare Car Parking sites etc RLVs less existing use value

Density - units/ha ->	100 uph	150 uph	200 uph	250 uph	300 uph	350 uph	450 uph	625 uph			Value ranges	
Build costs ->	£1554 per sqm									Current	Inflated	Inflated
Sales value	,						•		Sales value		(10% real growth)	(25% real growth)
per sq m									per sq m			
£3,444	- 6,241,095	- 5,969,796	- 15,497,750	- 25,218,432	- 36,831,969	- 53,777,506	- 80,909,787	- 120,620,144	£3,444	A		
£4,198	- 4,147,547	- 2,853,295	- 11,267,459	- 19,963,165	- 30,525,648	- 46,468,881	- 71,663,456	- 107,808,921	£4,198		A	
£4,951	- 1,985,810	359,851	- 6,964,405	- 14,570,960	- 24,082,389	- 39,001,555	- 62,256,501	- 94,775,150	£4,951			_ A
£5,705	237,456	3,646,906	- 2,638,425	- 9,067,830	- 17,502,194	- 31,375,529	- 52,688,927	- 81,518,830	£5,705			
£6,458	2,313,844	6,732,927	1,426,564	- 3,936,628	- 11,208,820	- 24,066,905	- 43,442,594	- 68,707,607	£6,458			1 1
£7,212	4,457,863	9,919,465	5,578,864	1,271,941	- 4,892,904	- 16,599,578	- 34,035,640	- 55,673,836	£7,212			
£7,965	6,669,513	13,206,520	9,803,438	6,573,830	1,496,600	- 9,052,055	- 24,468,065	- 42,417,516	£7,965			
£8,719	8,745,900	16,285,053	13,818,757	11,568,843	7,544,445	- 1,939,891	- 15,267,676	- 29,606,294	£8,719			
£9,472	10,822,287	19,355,694	17,807,380	16,553,976	13,587,115	5,122,278	- 6,159,859	- 16,948,446	£9,472			
£10,226	12,898,675	22,426,335	21,789,522	21,522,025	19,569,275	12,129,650	2,825,978	- 4,509,353	£10,226	V		
£10,979	15,110,324	25,697,006	25,979,190	26,720,247	25,811,230	19,403,843	12,078,282	8,217,022	£10,979			
£11,733	17,186,713	28,767,647	29,961,332	31,660,987	31,777,267	26,333,463	20,950,472	20,462,980	£11,733			
£12,486	19,263,100	31,838,288	33,931,735	36,601,727	37,706,155	33,263,082	29,798,862	32,588,242	£12,486			
£13,240	21,339,488	34,908,929	37,889,521	41,523,691	43,635,042	40,143,703	38,574,460	44,713,505	£13,240			₩

e £4,000,000 per hectare £1,619,433 per acre Incl premium to landowner £4,800,000 per hectare Community sites/backlands RLVs less existing use value

Density - units/ha ->	100 uph	150 uph	200 uph	250 uph	300 uph	350 uph	450 uph	625 uph				
											Value ranges	
Build costs ->	£1554 per sqm	£1554 per sqm	£2087 per sqm	£2227 per sqm	£2584 per sqm	£2871 per sqm	£3261 per sqm	£3409 per sqm		Current	Inflated	Inflated
Sales value									Sales value		(10% real growth)	(25% real growth)
£per sq m									£per sq m			
£3,444	- 3,841,095	- 3,569,796	- 13,097,750	- 22,818,432	- 34,431,969	- 51,377,506	- 78,509,787	- 118,220,144	£3,444			
£4,198	- 1,747,547	- 453,295	- 8,867,459	- 17,563,165	- 28,125,648	- 44,068,881	- 69,263,456	- 105,408,921	£4,198	_	I 🔺	
£4,951	414,190	2,759,851	- 4,564,405	- 12,170,960	- 21,682,389	- 36,601,555	- 59,856,501	- 92,375,150	£4,951			A
£5,705	2,637,456	6,046,906	- 238,425	- 6,667,830	- 15,102,194	- 28,975,529	- 50,288,927	- 79,118,830	£5,705			
£6,458	4,713,844	9,132,927	3,826,564	- 1,536,628	- 8,808,820	- 21,666,905	- 41,042,594	- 66,307,607	£6,458			1 1
£7,212	6,857,863	12,319,465	7,978,864	3,671,941	- 2,492,904	- 14,199,578	- 31,635,640	- 53,273,836	£7,212			
£7,965	9,069,513	15,606,520	12,203,438	8,973,830	3,896,600	- 6,652,055	- 22,068,065	- 40,017,516	£7,965			
£8,719	11,145,900	18,685,053	16,218,757	13,968,843	9,944,445	460,109	- 12,867,676	- 27,206,294	£8,719			
£9,472	13,222,287	21,755,694	20,207,380	18,953,976	15,987,115	7,522,278	- 3,759,859	- 14,548,446	£9,472			
£10,226	15,298,675	24,826,335	24,189,522	23,922,025	21,969,275	14,529,650	5,225,978	- 2,109,353	£10,226	V		
£10,979	17,510,324	28,097,006	28,379,190	29,120,247	28,211,230	21,803,843	14,478,282	10,617,022	£10,979		V	
£11,733	19,586,713	31,167,647	32,361,332	34,060,987	34,177,267	28,733,463	23,350,472	22,862,980	£11,733			
£12,486	21,663,100	34,238,288	36,331,735	39,001,727	40,106,155	35,663,082	32,198,862	34,988,242	£12,486			
£13,240	23,739,488	37,308,929	40,289,521	43,923,691	46,035,042	42,543,703	40,974,460	47,113,505	£13,240			V

Density -									1
units/ha ->	100 uph	150 uph	200 uph	250 uph	300 uph	350 uph	450 uph	625 uph	
									1
Build costs ->	£1554 per sqm	£1554 per sqm	£2087 per sqm	£2227 per sqm	£2584 per sqm	£2871 per sqm	£3261 per sqm	£3409 per sqm	
Sales value									Sales value
psm									psm
£3,444	958,905	1,230,204	- 8,297,750	- 18,018,432	- 29,631,969	- 46,577,506	- 73,709,787	- 113,420,144	£3,444
£4,198	3,052,453	4,346,705	- 4,067,459	- 12,763,165	- 23,325,648	- 39,268,881	- 64,463,456	- 100,608,921	£4,198
£4,951	5,214,190	7,559,851	235,595	- 7,370,960	- 16,882,389	- 31,801,555	- 55,056,501	- 87,575,150	£4,951
£5,705	7,437,456	10,846,906	4,561,575	- 1,867,830	- 10,302,194	- 24,175,529	- 45,488,927	- 74,318,830	£5,705
£6,458	9,513,844	13,932,927	8,626,564	3,263,372	- 4,008,820	- 16,866,905	- 36,242,594	- 61,507,607	£6,458
£7,212	11,657,863	17,119,465	12,778,864	8,471,941	2,307,096	- 9,399,578	- 26,835,640	- 48,473,836	£7,212
£7,965	13,869,513	20,406,520	17,003,438	13,773,830	8,696,600	- 1,852,055	- 17,268,065	- 35,217,516	£7,965
£8,719	15,945,900	23,485,053	21,018,757	18,768,843	14,744,445	5,260,109	- 8,067,676	- 22,406,294	£8,719
£9,472	18,022,287	26,555,694	25,007,380	23,753,976	20,787,115	12,322,278	1,040,141	- 9,748,446	£9,472
£10,226	20,098,675	29,626,335	28,989,522	28,722,025	26,769,275	19,329,650	10,025,978	2,690,647	£10,226
£10,979	22,310,324	32,897,006	33,179,190	33,920,247	33,011,230	26,603,843	19,278,282	15,417,022	£10,979
£11,733	24,386,713	35,967,647	37,161,332	38,860,987	38,977,267	33,533,463	28,150,472	27,662,980	£11,733
£12,486	26,463,100	39,038,288	41,131,735	43,801,727	44,906,155	40,463,082	36,998,862	39,788,242	£12,486
£13,240	28,539,488	42,108,929	45,089,521	48,723,691	50,835,042	47,343,703	45,774,460	51,913,505	£13,240

Aff Hsg	40%
% SR	60%
% SO	40%
S106 (private)	£1,500 per unit
S106 (affordable)	£1,500 per unit
CSH (% uplift on Private	0%
CSH (% uplift on AH)	0%
Grant	No
Developer's profi	20%

RLVs less existing use value	£15,620,000 per hectare	Office
	CC 222 007 max anno	

Density - units/ha ->	100 uph	150 uph	200 uph	250 uph	300 uph	350 uph	450 uph	625 uph			Value ranges	
Build costs->	£1554 per sqm	£1554 per sqm	£2087 per sqm	£2227 per sqm	£2584 per sqm	£2871 per sqm	£3261 per sqm	£3409 per sqm		Current	Inflated	Inflated
Sales value £per sq m									Sales value £per sq m		(10% real growth)	(25% real growth)
£3,444	8	8	8	8	8	8	8	8	£3,444	A		
£4,198	8	8	8	8	8	8	8	8	£4,198		A	
£4,951	8	8	8	8	8	8	8	8	£4,951			<u> </u>
£5,705	8	8	8	8	8	8	8	8	£5,705			
£6,458	8	8	8	8	8	8	8	8	£6,458			_
£7,212	8	8	8	8	8	8	8	8	£7,212			
£7,965	8	8	8	8	8	8	8	8	£7,965			
£8,719	8	8	8	8	8	8	8	8	£8,719			
£9,472	8	8	(8)	8		8	8	8	£9,472			
£10,226	©	8	9	9	0	0	8	8	£10,226	V		
£10,979	©	8	9	9	©	<u>©</u>	8	8	£10,979		V	
£11,733	0	(6)	0	(6)	8	0	(6)	0)	£11,733			
£12,486	9	8	9	(8)	0	<u>O</u>	8	9	£12,486			
£13,240	(9)	8	0	(8)		<u>O</u>	8	0	£13,240			V

RLVs less existing use value	£11,620,000 per hectare	Industrial/Storage/Distribution
	£4,704,453 per acre	

Density -									1			
units/ha ->	100 uph	150 uph	200 uph	250 uph	300 uph	350 uph	450 uph	625 uph			Value ranges	
Build costs ->	£1554 per sqm	£1554 per sqm	£2087 per sqm	£2227 per sqm	£2584 per sqm	£2871 per sqm	£3261 per sqm	£3409 per sqm	ļ	Current	Inflated	Inflated
Sales value									Sales value		(10% real growth)	(25% real growth)
per sq m									per sq m			
£3,444	8	8	8	8	8	8	8	8	£3,444	A		
£4,198	8	8	8	8	8	8	8	8	£4,198		A	
£4,951	8	8	8	8	8	8	8	8	£4,951			
£5,705	8	8	8	8	8	8	8	8	£5,705			
£6,458	8	8	8	8	8	8	8	8	£6,458			
£7,212	8	8	8	8	8	8	8	8	£7,212			
£7,965	8	8	<u>©</u>	8	8	8	8	8	£7,965			
£8,719	8	8	<u>©</u>	©	8	8	8	8	£8,719			
£9,472	8	8	<u> </u>	9	©	8	8	8	£9,472			
£10,226	8	8	<u> </u>	9	8	8	8	8	£10,226	V		
£10,979	8	8	<u> </u>	8	8	8	<u> </u>	<u> </u>	£10,979		V	
£11,733	8	8	(9)	9	0	9	(9)	(9)	£11,733			
£12,486	8	8	(9)	8	8	9	(9)	(9)	£12,486			
£13,240	<u> </u>	<u> </u>	0	0	<u> </u>	<u> </u>	<u> </u>	<u>(0)</u>	£13,240			▼

RLVs less existing use value	£6,000,000 per hectare	Car Parking sites etc

RLVs less exist	ing use value			£6,000,000 £2,429,150	per hectare per acre		Car Parking sites etc					
Density - units/ha ->	100 uph	150 uph	200 uph	250 uph	300 uph	350 uph	450 uph	625 uph			Value ranges	
Build costs -> Sales value £per sq m	£1554 per sqm	£1554 per sqm	£2087 per sqm	£2227 per sqm	£2584 per sqm	£28/1 per sqm	£3261 per sqm		Sales value £per sq m	Current	Inflated (10% real growth)	Inflated (25% real growth)
£3,444	8	8	8	8	8	8	8	8	£3,444			
£4,198	8	8	8	8	8	8	8	8	£4,198		A	
£4,951	8	8	8	8	8	8	8	8	£4,951			
£5,705	8	8	8	8	8	8	8	8	£5,705			
£6,458	8	8	(3)	8	8	8	8	8	£6,458			
£7,212	8	<u>©</u>	8	8	8	8	8	8	£7,212			
£7,965	8	<u>©</u>	8	8	©	8	8	8	£7,965			
£8,719		0	<u> </u>	9	0	8	8	8	£8,719			
£9,472	<u> </u>	8	<u> </u>	8	8	8	8	8	£9,472			
£10,226	<u>(9)</u>	8	<u> </u>	8	8	<u>©</u>	8	8	£10,226			
£10,979	8	8	<u> </u>	8	8	<u> </u>	8	8	£10,979		V	
£11,733	8	8	8	8	8	9	8	8	£11,733			_
£12,486	8	8	0	8	<u> </u>	8	8	<u>©</u>	£12,486			V
£13,240	8	8	8	(3)	<u> </u>	8	9	8	£13,240			V

RLVs less existing use value	£4,000,000 per hectare	Community sites/backlands
	£1,619,433 per acre	

Jensity -												
units/ha ->	100 uph	150 uph	200 uph	250 uph	300 uph	350 uph	450 uph	625 uph			Value ranges	
uild costs ->	£1554 per sqm	£1554 per sqm	£2087 per sqm	£2227 per sqm	£2584 per sqm	£2871 per sqm	£3261 per sqm	£3409 per sqm		Current	Inflated	Inflated
Sales value									Sales value		(10% real growth)	(25% real growt
er sq m									per sq m			
£3,444	8	8	8	8	8	8	8	8	£3,444	A		
£4,198	8	8	8	8	8	8	8	8	£4,198		A	
£4,951	(8)	0	8	8	8	8	8	<u>®</u>	£4,951			A
£5,705	8	0	8	8	8	8	8	8	£5,705			
£6,458	8	8	<u>©</u>	8	8	8	8	8	£6,458			
£7,212	8	8	<u>©</u>	(3)	8	8	8	8	£7,212			
£7,965	8	8	8	(3)	8	8	8	8	£7,965			
£8,719	8	<u> </u>	8	(3)	<u>©</u>	8	8	8	£8,719			
£9,472	8	<u>©</u>	8	8	©	8	8	8	£9,472			
£10,226	8	©	(3)	8	©	8	<u>©</u>	8	£10,226	V		
£10,979	0	0	0	9	0	0	<u>(0)</u>	0	£10,979		V	
£11,733	8	(3)	8	8	(3)	8	8	8	£11,733			
£12,486	8	(8)	8	8	(8)	8	<u>©</u>	8	£12,486			
£13,240	<u>©</u>	<u>()</u>	<u>©</u>	<u>©</u>	<u> </u>	<u>©</u>	<u>©</u>	<u>©</u>	£13,240			▼

	20								_
Density -		l	1	· ·	1	1	1	1	
units/ha ->	100 uph	150 uph	200 uph	250 uph	300 uph	350 uph	450 uph	625 uph	
Build costs ->	£1554 per sqm	£1554 per sqm	£2087 per sqm	£2227 per sqm	£2584 per sqm	£2871 per sqm	£3261 per sqm	£3409 per sqm	
Sales value									Sales value
per sm									per sm
£3,444	1,223,668	1,629,273	- 7,682,067	- 17,232,994	- 28,648,938	- 45,388,058	- 72,107,476	- 111,121,142	£3,444
£4,198	3,317,215		- 3,451,775	- 11,977,727	- 22,342,616	- 38,079,433	- 62,861,144	- 98,309,920	£4,198
£4,951	5,478,953	7,953,061	838,357	- 6,585,522	- 15,899,358	- 30,612,108	- 53,454,189	- 85,276,149	£4,951
£5,705	7,698,531	11,240,115	5,159,052	- 1,093,341	- 9,319,163	- 22,986,081	- 43,886,614	- 72,019,828	£5,705
£6,458	9,774,918	14,326,137	9,216,209	4,026,898	- 3,039,492	- 15,677,457	- 34,640,282	- 59,208,606	£6,458
£7,212	11,918,937	17,512,675	13,359,809	9,224,494	3,262,705	- 8,210,132	- 25,233,329	- 46,174,834	£7,212
£7,965	14,130,586	20,799,728	17,584,384	14,525,276	9,639,196	- 680,547	- 15,665,753	- 32,918,514	£7,965
£8,719	16,206,973	23,873,282	21,597,475	19,510,410	15,686,321	6,416,714	- 6,487,247	- 20,107,292	£8,719
£9,472	18,283,362	26,943,923	25,579,617	24,495,543	21,715,239	13,462,433	2,601,483	- 7,510,756	£9,472
£10,226	20,359,749	30,014,564	29,561,759	29,452,594	27,697,400	20,469,804	11,584,500	4,924,314	£10,226
£10,979	22,571,399	33,285,236	33,751,427	34,650,816	33,939,356	27,727,531	20,814,873	17,624,004	£10,979
£11,733	24,647,786	36,355,876	37,733,569	39,591,556	39,891,627	34,657,149	29,687,062	29,839,220	£11,733
£12,486	26,724,174	39,426,517	41,695,252	44,532,295	45,820,514	41,586,671	38,513,496	41,964,483	£12,486
£13,240	28,800,562	42,497,158	45,653,039	49,443,249	51,749,402	48,450,903	47,289,093	54,060,526	£13,240
Private floor area	4,584	6,876	9,168	11,460	13,752	16,044	20,628	28,650	

Aff Hsg	40%
% SR	50%
% SO	50%
S106 (private)	£1,500 per unit
S106 (affordable)	£1,500 per unit
CSH (uplift p.u. on PD)	Level 4
CSH (p.u. uplift on AH)	Level 4
Grant	No
Developer's profit	20%
CIL (per sqm)*	£250

RLVs less existing use value

f6,323 Incl premium to landowner £18,744

£15,620,000 per hectare £6,323,887 per acre £18,744,000 per hectare

Office

Density -		1			· · ·							
units/ha ->	100 uph	150 uph	200 uph	250 uph	300 uph	350 uph	450 uph	625 uph			Value ranges	
Build costs ->	£1554 per sqm	£1554 per sqm	£2087 per sqm	£2227 per sqm	£2584 per sqm	£2871 per sqm	£3261 per sqm	£3409 per sqm		Current	Inflated	Inflated
Sales value									Sales value		(10% real growth)	(25% real growth)
per sq m									per sq m			
£3,444	- 17,520,332	- 17,114,727	- 26,426,067	- 35,976,994	- 47,392,938	- 64,132,058	- 90,851,476	- 129,865,142	£3,444			
£4,198	- 15,426,785	- 13,998,226	- 22,195,775	- 30,721,727	- 41,086,616	- 56,823,433	- 81,605,144	- 117,053,920	£4,198			
£4,951	- 13,265,047	- 10,790,939	- 17,905,643	- 25,329,522	- 34,643,358	- 49,356,108	- 72,198,189	- 104,020,149	£4,951			
£5,705	- 11,045,469	- 7,503,885	- 13,584,948	- 19,837,341	- 28,063,163	- 41,730,081	- 62,630,614	- 90,763,828	£5,705			
£6,458	- 8,969,082	- 4,417,863	- 9,527,791	- 14,717,102	- 21,783,492	- 34,421,457	- 53,384,282	- 77,952,606	£6,458			1 1
£7,212	- 6,825,063	- 1,231,325	- 5,384,191	- 9,519,506	- 15,481,295	- 26,954,132	- 43,977,329	- 64,918,834	£7,212			
£7,965	- 4,613,414	2,055,728	- 1,159,616	- 4,218,724	- 9,104,804	- 19,424,547	- 34,409,753	- 51,662,514	£7,965			
£8,719	- 2,537,027	5,129,282	2,853,475	766,410		- 12,327,286	- 25,231,247	- 38,851,292	£8,719			
£9,472	- 460,638	8,199,923	6,835,617	5,751,543	2,971,239	- 5,281,567	- 16,142,517	- 26,254,756	£9,472			
£10,226	1,615,749	11,270,564	10,817,759	10,708,594	8,953,400	1,725,804	- 7,159,500	- 13,819,686	£10,226	V		
£10,979	3,827,399	14,541,236	15,007,427	15,906,816	15,195,356	8,983,531	2,070,873	- 1,119,996	£10,979			
£11,733	5,903,786	17,611,876	18,989,569	20,847,556	21,147,627	15,913,149	10,943,062	11,095,220	£11,733			
£12,486	7,980,174	20,682,517	22,951,252	25,788,295	27,076,514	22,842,671	19,769,496	23,220,483	£12,486			
£13,240	10,056,562	23,753,158	26,909,039	30,699,249	33,005,402	29,706,903	28,545,093	35,316,526	£13,240			


RLVs less existing use value

£11,620,000 per hectare £4,704,453 per acre Incl premium to landowner £13,944,000 per hectare

Industr

Industrial/Storage/Distribution

Density -										
units/ha ->		100 uph	150 uph	200 uph	250 uph	300 uph	350 uph	450 uph	625 uph	
Build costs	->	£1554 per sqm	£1554 per sqm	£2087 per sqm	£2227 per sqm	£2584 per sqm	£2871 per sqm	£3261 per sqm	£3409 per sqm	
Sales value										Sales value
per sq m										per sq m
£3,444		- 12,720,332	- 12,314,727	- 21,626,067	- 31,176,994	- 42,592,938	- 59,332,058	- 86,051,476	- 125,065,142	£3,444
£4,198		- 10,626,785	- 9,198,226	- 17,395,775	- 25,921,727	- 36,286,616	- 52,023,433	- 76,805,144	- 112,253,920	£4,198
£4,951		- 8,465,047	- 5,990,939	- 13,105,643	- 20,529,522	- 29,843,358	- 44,556,108	- 67,398,189	- 99,220,149	£4,951
£5,705		- 6,245,469	- 2,703,885	- 8,784,948	- 15,037,341	- 23,263,163	- 36,930,081	- 57,830,614	- 85,963,828	£5,705
£6,458		- 4,169,082	382,137	- 4,727,791	- 9,917,102	- 16,983,492	- 29,621,457	- 48,584,282	- 73,152,606	£6,458
£7,212		- 2,025,063	3,568,675	- 584,191	- 4,719,506	- 10,681,295	- 22,154,132	- 39,177,329	- 60,118,834	£7,212
£7,965		186,586	6,855,728	3,640,384	581,276	- 4,304,804	- 14,624,547	- 29,609,753	- 46,862,514	£7,965
£8,719		2,262,973	9,929,282	7,653,475	5,566,410	1,742,321	- 7,527,286	- 20,431,247	- 34,051,292	£8,719
£9,472		4,339,362	12,999,923	11,635,617	10,551,543	7,771,239	- 481,567	- 11,342,517	- 21,454,756	£9,472
£10,226		6,415,749	16,070,564	15,617,759	15,508,594	13,753,400	6,525,804	- 2,359,500	- 9,019,686	£10,226
£10,979		8,627,399	19,341,236	19,807,427	20,706,816	19,995,356	13,783,531	6,870,873	3,680,004	£10,979
£11,733		10,703,786	22,411,876	23,789,569	25,647,556	25,947,627	20,713,149	15,743,062	15,895,220	£11,733
£12,486		12,780,174	25,482,517	27,751,252	30,588,295	31,876,514	27,642,671	24,569,496	28,020,483	£12,486
£12 240		14 956 562	20 552 150	21 700 020	25 400 240	27 905 402	24 506 002	22 245 002	40 116 526	£12 240



RLVs less existing use value

100 £6,000,000 per hectare £2,429,150 per acre 10.01 premium to landowner £7,200,000 per hectare

Car Parking sites etc

Density - units/ha ->	100 uph	150 uph	200 uph	250 uph	300 uph	350 uph	450 uph	625 uph			Value ranges	
Build costs ->	£1554 per sqm	£1554 per sqm	£2087 per sqm	£2227 per sqm	£2584 per sqm	£2871 per sqm	£3261 per sqm	£3409 per sqm		Current	Inflated	Inflated
Sales value									Sales value		(10% real growth)	(25% real growth)
per sq m									per sq m			
£3,444	- 5,976,332	- 5,570,727	- 14,882,067	- 24,432,994	- 35,848,938	- 52,588,058	- 79,307,476	- 118,321,142	£3,444	A		
£4,198	- 3,882,785	- 2,454,226	- 10,651,775	- 19,177,727	- 29,542,616	- 45,279,433	- 70,061,144	- 105,509,920	£4,198			
£4,951	- 1,721,047	753,061	- 6,361,643	- 13,785,522	- 23,099,358	- 37,812,108	- 60,654,189	- 92,476,149	£4,951			A
£5,705	498,531	4,040,115	- 2,040,948	- 8,293,341	- 16,519,163	- 30,186,081	- 51,086,614	- 79,219,828	£5,705			
£6,458	2,574,918	7,126,137	2,016,209	- 3,173,102	- 10,239,492	- 22,877,457	- 41,840,282	- 66,408,606	£6,458			
£7,212	4,718,937	10,312,675	6,159,809	2,024,494	- 3,937,295	- 15,410,132	- 32,433,329	- 53,374,834	£7,212			
£7,965	6,930,586	13,599,728	10,384,384	7,325,276	2,439,196	- 7,880,547	- 22,865,753	- 40,118,514	£7,965			
£8,719	9,006,973	16,673,282	14,397,475	12,310,410	8,486,321	- 783,286	- 13,687,247	- 27,307,292	£8,719			
£9,472	11,083,362	19,743,923	18,379,617	17,295,543	14,515,239	6,262,433	- 4,598,517	- 14,710,756	£9,472			
£10,226	13,159,749	22,814,564	22,361,759	22,252,594	20,497,400	13,269,804	4,384,500	- 2,275,686	£10,226	V		
£10,979	15,371,399	26,085,236	26,551,427	27,450,816	26,739,356	20,527,531	13,614,873	10,424,004	£10,979			
£11,733	17,447,786	29,155,876	30,533,569	32,391,556	32,691,627	27,457,149	22,487,062	22,639,220	£11,733			
£12,486	19,524,174	32,226,517	34,495,252	37,332,295	38,620,514	34,386,671	31,313,496	34,764,483	£12,486			
£13,240	21,600,562	35,297,158	38,453,039	42,243,249	44,549,402	41,250,903	40,089,093	46,860,526	£13,240			V

RLVs less existing use value

£4,000,000 per hectare £1,619,433 per acre Incl premium to landowner £4,800,000 per hectare

Community sites/backlands

		•										
Density - units/ha ->	100 uph	150 uph	200 uph	250 uph	300 uph	350 uph	450 uph	625 uph			Value ranges	
Build costs ->	£1554 per sqm	£1554 per sqm	£2087 per sqm	£2227 per sqm	£2584 per sqm	£2871 per sqm	£3261 per sqm	£3409 per sqm		Current	Inflated	Inflated
Sales value									Sales value		(10% real growth)	(25% real growth
£per sq m									£per sq m			
£3,444	- 3,576,332	- 3,170,727	- 12,482,067	- 22,032,994	- 33,448,938	- 50,188,058	- 76,907,476	- 115,921,142	£3,444	A		
£4,198	- 1,482,785	- 54,226	- 8,251,775	- 16,777,727	- 27,142,616	- 42,879,433	- 67,661,144	- 103,109,920	£4,198			
£4,951	678,953	3,153,061	- 3,961,643	- 11,385,522	- 20,699,358	- 35,412,108	- 58,254,189	- 90,076,149	£4,951			
£5,705	2,898,531	6,440,115	359,052	- 5,893,341	- 14,119,163	- 27,786,081	- 48,686,614	- 76,819,828	£5,705			
£6,458	4,974,918	9,526,137	4,416,209	- 773,102	- 7,839,492	- 20,477,457	- 39,440,282	- 64,008,606	£6,458			1
£7,212	7,118,937	12,712,675	8,559,809	4,424,494	- 1,537,295	- 13,010,132	- 30,033,329	- 50,974,834	£7,212			
£7,965	9,330,586	15,999,728	12,784,384	9,725,276	4,839,196	- 5,480,547	- 20,465,753	- 37,718,514	£7,965			
£8,719	11,406,973	19,073,282	16,797,475	14,710,410	10,886,321	1,616,714	- 11,287,247	- 24,907,292	£8,719			
£9,472	13,483,362	22,143,923	20,779,617	19,695,543	16,915,239	8,662,433	- 2,198,517	- 12,310,756	£9,472			
£10,226	15,559,749	25,214,564	24,761,759	24,652,594	22,897,400	15,669,804	6,784,500	124,314	£10,226	V		
£10,979	17,771,399	28,485,236	28,951,427	29,850,816	29,139,356	22,927,531	16,014,873	12,824,004				
£11,733	19,847,786	31,555,876	32,933,569	34,791,556	35,091,627	29,857,149	24,887,062	25,039,220	£11,733			
£12,486	21,924,174	34,626,517	36,895,252	39,732,295	41,020,514	36,786,671	33,713,496	37,164,483	£12,486			
£13.240	24 000 562	37 697 158	40 853 039	44 643 249	46 949 402	43 650 903	42 489 093	49 260 526	£13 240			

Density -									1
units/ha ->	100 uph	150 uph	200 uph	250 uph	300 uph	350 uph	450 uph	625 uph	
]
Build costs ->	£1554 per sqm	£1554 per sqm	£2087 per sqm	£2227 per sqm	£2584 per sqm	£2871 per sqm	£3261 per sqm	£3409 per sqm	1
Sales value		•							Sales value
psm									psm
£3,444	1,223,668	1,629,273	- 7,682,067	- 17,232,994	- 28,648,938	- 45,388,058	- 72,107,476	- 111,121,142	£3,444
£4,198	3,317,215	4,745,774	- 3,451,775	- 11,977,727	- 22,342,616	- 38,079,433	- 62,861,144	- 98,309,920	£4,198
£4,951	5,478,953	7,953,061	838,357	- 6,585,522	- 15,899,358	- 30,612,108	- 53,454,189	- 85,276,149	£4,951
£5,705	7,698,531	11,240,115	5,159,052	- 1,093,341	- 9,319,163	- 22,986,081	- 43,886,614	- 72,019,828	£5,705
£6,458	9,774,918	14,326,137	9,216,209	4,026,898	- 3,039,492	- 15,677,457	- 34,640,282	- 59,208,606	£6,458
£7,212	11,918,937	17,512,675	13,359,809	9,224,494	3,262,705	- 8,210,132	- 25,233,329	- 46,174,834	£7,212
£7,965	14,130,586	20,799,728	17,584,384	14,525,276	9,639,196	- 680,547	- 15,665,753	- 32,918,514	£7,965
£8,719	16,206,973	23,873,282	21,597,475	19,510,410	15,686,321	6,416,714	- 6,487,247	- 20,107,292	£8,719
£9,472	18,283,362	26,943,923	25,579,617	24,495,543	21,715,239	13,462,433	2,601,483	- 7,510,756	£9,472
£10,226	20,359,749	30,014,564	29,561,759	29,452,594	27,697,400	20,469,804	11,584,500	4,924,314	£10,226
£10,979	22,571,399	33,285,236	33,751,427	34,650,816	33,939,356	27,727,531	20,814,873	17,624,004	£10,979
£11,733	24,647,786	36,355,876	37,733,569	39,591,556	39,891,627	34,657,149	29,687,062	29,839,220	£11,733
£12,486	26,724,174	39,426,517	41,695,252	44,532,295	45,820,514	41,586,671	38,513,496	41,964,483	£12,486
£13,240	28.800.562	42,497,158	45.653.039	49,443,249	51,749,402	48,450,903	47.289.093	54.060.526	£13,240

Aff Hsg	40%
% SR	50%
% SO	50%
S106 (private)	£1,500 per unit
S106 (affordable)	£1,500 per unit
CSH (% uplift on Private	0%
CSH (% uplift on AH)	0%
Grant	No
Developer's profi	20%

RLVs less existing use value	£15,620,000 per hectare	Office
	£6,323,887 per acre	

Density - units/ha ->	100 uph	150 uph	200 uph	250 uph	300 uph	350 uph	450 uph	625 uph			Value ranges	
Build costs->	£1554 per sqm	£1554 per sqm	£2087 per sqm	£2227 per sqm	£2584 per sqm	£2871 per sqm	£3261 per sqm	£3409 per sqm		Current	Inflated	Inflated
Sales value £per sq m	•	•				,			Sales value £per sq m		(10% real growth)	(25% real growth)
£3,444	8	8	8	8	8	8	8	8	£3,444	A		
£4,198	8	8	8	8	8	8	8	<u>®</u>	£4,198		A	
£4,951	8	8	8	8	8	8	8	<u>®</u>	£4,951			
£5,705	8	8	8	8	8	8	8	8	£5,705			
£6,458	8	8	8	8	8	8	8	⊗	£6,458			T
£7,212	8	8	8	8	8	8	8	⊗	£7,212			
£7,965	8	0	8	8	8	8	8	⊗	£7,965			
£8,719	8	8	8	8	8	8	8	®	£8,719			
£9,472	8	8	(8)	8	0	8	8	<u>®</u>	£9,472			
£10,226	(3)	0	9	9	0	0	8	<u>®</u>	£10,226	V		
£10,979	(3)	0	9	9	0	<u>©</u>	(3)	<u>®</u>	£10,979		V	
£11,733	©	0	9	9	0	<u> </u>	0	8	£11,733			_
£12,486	<u> </u>	0	9	(8)	0	<u>O</u>	0	0	£12,486			
£13,240	©	(0)	8		0	8	<u>©</u>	0	£13,240			V

RLVs less existing use value	£11,620,000 per hectare	Industrial/Storage/Distribution
	£4,704,453 per acre	

Density - units/ha ->	100 uph	150 uph	200 uph	250 uph	300 uph	350 uph	450 uph	625 uph			Value ranges	
Build costs ->		£1554 per sqm								Current	Inflated	Inflated
Sales value									Sales value		(10% real growth)	(25% real growth)
per sq m									per sq m			
£3,444	8	8	8	8	8	8	8	<u>®</u>	£3,444	A		
£4,198	8	8	8	8	8	8	8	<u>®</u>	£4,198		A	
£4,951	8	8	8	8	8	8	8	<u>®</u>	£4,951			A
£5,705	8	8	8	8	8	8	8	8	£5,705			
£6,458	8	3	8	8	8	8	8	8	£6,458			
£7,212	8	3	8	8	8	8	8	8	£7,212			
£7,965	©	(2)	(3)	(3)	8	8	8	8	£7,965			
£8,719	9	©	0	0	0	8	8	8	£8,719			
£9,472	8	③	0	9	<u> </u>	8	8	8	£9,472			
£10,226	8	③	0	9	©	9	8	8	£10,226	V		
£10,979	8	(3)	(3)	3	©	<u> </u>	(3)	8	£10,979		V	
£11,733	9	8	8	(3)	(9)	9	0	8	£11,733			-
£12,486	(9)	3	8	9	8	8	8	<u>©</u>	£12,486			
£13,240	<u>©</u>	<u>©</u>	9	(0)	<u> </u>	0	<u>©</u>	<u>©</u>	£13,240			V

RLVs less existing use value	£6,000,000 per hectare	Car Parking sites etc
	£2,429,150 per acre	

RLVs less exist	ting use value			£6,000,000 £2,429,150	per hectare per acre		Car Parking si	ies etc				
Density - units/ha ->	100 uph	150 uph	200 uph	250 uph	300 uph	350 uph	450 uph	625 uph			Value ranges	
Build costs ->	£1554 per sqm	£1554 per sqm	£2087 per sqm	£2227 per sqm	£2584 per sqm	£2871 per sqm	£3261 per sqm	£3409 per sqm		Current	Inflated	Inflated
Sales value £per sq m									Sales value £per sq m		(10% real growth)	(25% real growth)
£3,444	8	8	8	8	8	8	8	8	£3,444			
£4,198	8	8	8	8	8	8	8	8	£4,198		A	
£4,951	8	8	8	8	8	8	8	8	£4,951	1		A
£5,705	8	8	8	8	8	8	8	8	£5,705			
£6,458	8	9	0	8	8	8	8	8	£6,458			7
£7,212	8	9	0	(3)	8	8	8	8	£7,212			
£7,965	©	(3)	(9)	<u> </u>	0	8	8	8	£7,965			
£8,719	©	(6)	(9)	(9)	0	8	8	8	£8,719			
£9,472	8	(3)	<u>(9)</u>	8	8	8	8	8	£9,472			
£10,226	©	0	(0)	(3)	0	0	0	8	£10,226	V		
£10,979	8	8	(9)	(3)	8	8	8	(9)	£10,979		V	
£11,733	8	8	(9)	8	0	8	0	(9)	£11,733			4
£12,486	0	(6)	(9)	8	0	8	0	(9)	£12,486			
£13,240	9	0	8	8	0	0	0	8	£13,240			V

RLVs less existing use value	£4,000,000 per hectare	Community sites/backlands
	£1,619,433 per acre	

Density - units/ha ->	100 uph	150 uph	200 uph	250 uph	300 uph	350 uph	450 uph	625 uph			Value ranges	
Build costs ->		£1554 per sqm								Current	Inflated	Inflated
Sales value									Sales value		(10% real growth)	(25% real growth)
per sq m									per sq m			
£3,444	8	8	8	8	8	8	8	8	£3,444	A		
£4,198	8	8	8	8	8	8	8	8	£4,198			
£4,951	(3)	(3)	8	8	8	8	8	8	£4,951			A
£5,705	<u>©</u>	8	<u>©</u>	8	8	8	8	8	£5,705			
£6,458	(0	8	8	8	8	8	8	£6,458			
£7,212	<u>(0)</u>	0	8	0	8	8	8	8	£7,212			
£7,965	8	0	0	0	0	8	8	8	£7,965			
£8,719	8	0	(9)	8	0	0	8	8	£8,719			
£9,472	8	0	0	9	0	0	8	8	£9,472			
£10,226	©	0	0	9	0	0	(3)	0	£10,226	V		
£10,979	(0	©	9	0	0	(3)	(£10,979		V	
£11,733	<u>©</u>	<u>©</u>	<u> </u>	9	0	0	0	8	£11,733			-
£12,486	0	0	<u>©</u>	0	0	<u> </u>	9	8	£12,486			
£13,240	(0	8	0	0	0	(8)	8	£13,240	-		V

MODEL 21	1.									Aff Hsg	40%	1
Density - units/ha ->	100 uph	150 uph	200 uph	250 uph	300 uph	350 uph	450 uph	625 uph		% SR	60%	
							•			% SO	40%	
Build costs -> Sales value	£1554 per sqm	£1554 per sqm	£2087 per sqm	£2227 per sqm	£2584 per sqm	£2871 per sqm	£3261 per sqm	£3409 per sqm	Sales value	S106 (private)	£1,500 per uni	
per sm									per sm	S106 (affordable)	£1,500 per unit	
£3.444	2.107.205	2.953.910	- 5.864.393	- 14.975.453	- 25.984.501	- 42.319.713	- 68.252.692	- 105.757.631	£3.444	CSH (uplift p.u. on PD) CSH (p.u. uplift on AH)	Level 4	
£4,198	4,279,260	6,187,281	1,484,634	- 9,523,112	- 19,441,693	- 34,737,015	- 58,659,622	- 92,465,987	£4,198	Grant	Yes	
£4,951	6,518,578	9,496,299	2,916,398	- 3,928,700	- 12,756,813	- 26,989,665	- 48,899,908	- 78,943,450	£4,951	Developer's profit	17%	
£5,705 £6,458	8,813,164 10,967,416	12,906,618 16,108,366	7,369,494 11.573.677	1,706,706 6,988,678	- 5,929,860 528,781	- 19,077,662 - 11,494,964	- 38,973,548 - 29,380,479	 65,190,017 51,898,375 	£5,705 £6,458	CIL (per sqm)*	£250	1
£7,212	13,191,835	19,414,399	15,848,121	12,353,154	7,019,937	- 3,793,016	- 19,620,764	- 38,375,837	£7,212	* plus Mayoral CIL of £50 per	sqm	
£7,965	15,486,422	22,811,787	20,231,117	17,812,279	13,583,514	3,933,191	- 9,710,258	- 24,622,405	£7,965			
£8,719 £9,472	17,640,674 19,794,926	25,997,577 29,183,367	24,365,008 28,496,480	22,984,354 28.132.871	19,853,827 26.060.318	11,270,705 18,540,853	- 260,897 9.079,366	- 11,420,444 1,485,114	£8,719 £9,472			
£10,226	21,949,178	32,369,157	32,627,952	33,258,888	32,266,808	25,773,429	18,361,663	14,259,772	£10,226			
£10,979	24,243,764	35,762,478	36,974,320	38,652,043	38,714,948	33,275,137	27,886,363	27,402,155	£10,979			
£11,733 £12,486	26,398,016 28,552,269	38,948,268 42,134,058	41,080,524 45,186,727	43,778,061 48.868.406	44,866,169 51.017.390	40,464,617 47,588,167	37,054,508 46,159,190	39,982,114 52,539,506	£11,733 £12,486			
£13,240	30,706,521	45,319,848	49,292,930	53,958,664	57,168,610	54,709,809	55,263,872	64,984,704				
Private floor area	4,584	6,876	9,168	11,460	13,752	16,044	20,628	28,650				
RLVs less existi	ing use value			£15.620.000	per hectare		Office					
	-			£6,323,887	per acre							
		Incl premium to	landowner	£18,744,000	per hectare							
Density -									7			
units/ha ->	100 uph	150 uph	200 uph	250 uph	300 uph	350 uph	450 uph	625 uph			Value ranges	Inflored a
Build costs ->		150 uph £1554 per sqm			300 uph £2584 per sqm				_	Current	Inflated	Inflated (25% real growth
Build costs -> Sales value									Sales value	Current		
Build costs -> Sales value per sq m £3,444	£1554 per sqm	£1554 per sqm :	£2087 per sqm - 24,608,393	£2227 per sqm - 33,719,453	£2584 per sqm	£2871 per sqm - 61,063,713	£3261 per sqm - 86,996,692	£3409 per sqm - 124,501,631	Sales value per sq m £3,444	Current	Inflated	
Build costs -> Sales value per sq m £3,444 £4,198	£1554 per sqm - 16,636,795 - 14,464,740	£1554 per sqm :	£2087 per sqm - 24,608,393 - 20,228,634	£2227 per sqm - 33,719,453 - 28,267,112	£2584 per sqm - 44,728,501 - 38,185,693	£2871 per sqm - 61,063,713 - 53,481,015	£3261 per sqm - 86,996,692 - 77,403,622	£3409 per sqm - 124,501,631 - 111,209,987	Sales value per sq m £3,444 £4,198	Current	Inflated	
Build costs -> Sales value per sq m £3,444 £4,198 £4,951	£1554 per sqm - 16,636,795 - 14,464,740 - 12,225,422	£1554 per sqm - 15,790,090 - 12,556,719 - 9,247,701 -	£2087 per sqm - 24,608,393 - 20,228,634 - 15,827,602	- 33,719,453 - 28,267,112 - 22,672,700	E2584 per sqm - 44,728,501 - 38,185,693 - 31,500,813	£2871 per sqm - 61,063,713 - 53,481,015 - 45,733,665	£3261 per sqm - 86,996,692 - 77,403,622 - 67,643,908	£3409 per sqm - 124,501,631 - 111,209,987 - 97,687,450	Sales value per sq m £3,444 £4,198 £4,951	Current	Inflated	
Build costs -> Sales value per sq m £3,444 £4,198 £4,951 £5,705 £6,458	£1554 per sqm - 16,636,795 - 14,464,740 - 12,225,422 - 9,930,836 - 7,776,584	£1554 per sqm - 15,790,090 - 12,556,719 - 9,247,701 - 5,837,382 - 2,635,634	- 24,608,393 - 20,228,634 - 15,827,602 - 11,374,506 - 7,170,323	- 33,719,453 - 28,267,112 - 22,672,700 - 17,037,294 - 11,755,322	- 44,728,501 - 38,185,693 - 31,500,813 - 24,673,860 - 18,215,219	£2871 per sqm - 61,063,713 - 53,481,015 - 45,733,665 - 37,821,662 - 30,238,964	£3261 per sqm - 86,996,692 - 77,403,622 - 67,643,908 - 57,717,548 - 48,124,479	£3409 per sqm - 124,501,631 - 111,209,987 - 97,687,450 - 83,934,017 - 70,642,375	Sales value per sq m £3,444 £4,198 £4,951 £5,705 £6,458	Current	Inflated	
Build costs -> Sales value per sq m £3,444 £4,198 £4,951 £5,705 £6,458 £7,212	E1554 per sqm - 16,636,795 - 14,464,740 - 12,225,422 - 9,930,836 - 7,776,584 - 5,552,165	£1554 per sqm - 15,790,090 - 12,556,719 - 9,247,701 - 5,837,382 - 2,635,634 - 670,399	24,608,393 - 20,228,634 - 15,827,600 - 7,170,323 - 2,895,879	£2227 per sqm - 33,719,453 - 28,267,112 - 22,672,700 - 11,755,322 - 6,390,846	E2584 per sqm - 44,728,501 - 38,185,693 - 31,500,813 - 24,673,860 - 18,215,219 - 11,724,063	£2871 per sqm - 61,063,713 - 53,481,015 - 45,733,665 - 37,821,662 - 30,238,964 - 22,537,016	£3261 per sqm - 86,996,692 - 77,403,622 - 67,643,908 - 57,717,548 - 48,124,479 - 38,364,764	£3409 per sqm - 124,501,631 - 111,209,987 - 97,687,450 - 83,934,017 - 70,642,375 - 57,119,837	Sales value per sq m £3,444 £4,198 £4,951 £5,705 £6,458 £7,212	Current	Inflated	
Build costs -> Sales value per sq m £3,444 £4,198 £4,951 £5,705 £6,458 £7,212 £7,965	E1554 per sqm - 16,636,795 - 14,464,740 - 12,225,422 - 9,930,836 - 7,776,584 - 5,552,165 - 3,257,578	£1554 per sqm - 15,790,090 - 12,556,719 - 9,247,701 - 5,837,382 - 2,635,634 670,399 4,067,787	24,608,393 - 20,228,634 - 15,827,602 - 11,374,506 - 7,170,323 - 2,895,879 1,487,117	£2227 per sqm - 33,719,453 - 28,267,112 - 22,672,700 - 17,037,294 - 11,755,322 - 6,390,846 - 931,721	E2584 per sqm - 44,728,501 - 38,185,693 - 31,500,813 - 24,673,860 - 18,215,219 - 11,724,063 - 5,160,486	£2871 per sqm - 61,063,713 - 53,481,015 - 45,733,665 - 37,821,662 - 30,238,964 - 22,537,016 - 14,810,809	£3261 per sqm - 86,996,692 - 77,403,622 - 67,643,908 - 57,717,548 - 48,124,479 - 38,364,764 - 28,454,258	£3409 per sqm - 124,501,631 - 111,209,987 - 97,687,450 - 83,934,017 - 70,642,375 - 57,119,837 - 43,366,405	Sales value per sq m £3,444 £4,198 £4,951 £5,705 £6,458 £7,212 £7,965	Current	Inflated	
Build costs -> Sales value per sq m £3,444 £4,198 £4,951 £5,705 £6,458 £7,212 £7,965 £8,719 £9,472	E1554 per sqm - 16,636,795 - 14,464,740 - 12,225,422 - 9,930,836 - 7,776,584 - 5,552,165 - 3,257,578 - 1,103,326 1,050,926	£1554 per sqm - 15,790,090 - 12,556,719 - 9,247,701 - 5,837,382 - 2,635,634 670,399 4,067,787 7,253,577 10,439,367	£2087 per sqm - 24,608,393 - 20,228,634 - 15,827,602 - 11,374,506 - 7,170,323 - 2,895,879 1,487,117 5,621,008 9,752,480	£2227 per sqm - 33,719,453 - 28,267,112 - 22,672,700 - 17,037,294 - 11,755,322 - 6,390,846 - 931,721 4,240,354 9,388,871	E2584 per sqm - 44,728,501 - 38,185,693 - 31,500,813 - 24,673,860 - 18,215,219 - 11,724,063 - 5,160,486 - 1,109,827 - 7,316,318	£2871 per sqm - 61,063,713 - 53,481,015 - 45,733,665 - 37,821,662 - 30,238,964 - 22,537,016 - 14,810,809 - 7,473,295 - 203,147	£3261 per sqm - 86,996,692 - 77,403,622 - 67,643,908 - 57,717,548 - 48,124,479 - 38,364,764 - 28,454,258 - 9,664,634	E3409 per sqm - 124,501,631 - 111,209,987 - 97,687,450 - 83,934,017 - 70,642,375 - 57,119,837 - 57,1364,644 - 17,258,886	Sales value per sq m £3,444 £4,198 £4,951 £5,705 £6,458 £7,212 £7,965 £8,719 £9,472	Current	Inflated	
Build costs -> Sales value per sq m £3,444 £4,198 £4,951 £5,705 £6,458 £7,212 £7,965 £8,719 £9,472 £10,226	E1554 per sqm - 16,636,795 - 14,464,740 - 12,225,422 - 9,930,836 - 7,776,584 - 5,552,165 - 3,257,578 - 1,103,326 - 1,050,926 - 3,205,178	E1554 per sqm - 15,790,090 - 12,556,719 - 9,247,701 - 5,837,382 - 2,635,634 - 670,399 - 4,067,787 - 7,253,577 - 10,439,367 13,625,157	24,608,393 20,228,634 15,827,602 11,374,506 7,170,323 2,895,879 1,487,117 5,621,008 9,752,480 13,883,952	E2227 per sqm - 33,719,453 - 28,267,112 - 22,672,700 - 17,037,294 - 11,755,294 - 931,721 - 4,240,354 - 4,240,354 - 14,514,888	£2584 per sqm - 44,728,501 - 38,185,693 - 31,500,813 - 24,673,860 - 11,724,063 - 5,160,486 1,109,827 7,316,318 13,522,808	E2871 per sqm - 61,063,713 - 53,481,015 - 45,733,665 - 37,821,662 - 30,238,964 - 22,537,016 - 14,810,809 - 7,473,295 - 203,147 7,029,429	E3261 per sqm - 86,996,692 - 77,403,622 - 67,643,908 - 57,717,548 - 81,24,479 - 38,364,764 - 28,454,258 - 19,004,897 - 382,337	E3409 per sqm - 124,501,631 - 111,209,987 - 97,687,450 - 83,934,017 - 70,642,375 - 57,119,837 - 43,366,405 - 30,164,444 - 17,258,886 - 4,484,228	Sales value per sq m £3,444 £4,198 £4,951 £5,705 £6,458 £7,212 £7,965 £8,719 £9,472 £10,226	Current	Inflated	
Build costs -> Sales value per sq m £3,444 £4,198 £4,951 £5,705 £6,458 £7,212 £7,965 £8,719 £9,472	E1554 per sqm - 16,636,795 - 14,464,740 - 12,225,422 - 9,930,836 - 7,776,584 - 5,552,165 - 3,257,578 - 1,103,326 1,050,926	£1554 per sqm - 15,790,090 - 12,556,719 - 9,247,701 - 5,837,382 - 2,635,634 670,399 4,067,787 7,253,577 10,439,367	£2087 per sqm - 24,608,393 - 20,228,634 - 15,827,602 - 11,374,506 - 7,170,323 - 2,895,879 1,487,117 5,621,008 9,752,480	£2227 per sqm - 33,719,453 - 28,267,112 - 22,672,700 - 17,037,294 - 11,755,322 - 6,390,846 - 931,721 4,240,354 9,388,871	E2584 per sqm - 44,728,501 - 38,185,693 - 31,500,813 - 24,673,860 - 18,215,219 - 11,724,063 - 5,160,486 - 1,109,827 - 7,316,318	£2871 per sqm - 61,063,713 - 53,481,015 - 45,733,665 - 37,821,662 - 30,238,964 - 22,537,016 - 14,810,809 - 7,473,295 - 203,147	£3261 per sqm - 86,996,692 - 77,403,622 - 67,643,908 - 57,717,548 - 48,124,479 - 38,364,764 - 28,454,258 - 9,664,634	E3409 per sqm - 124,501,631 - 111,209,987 - 97,687,450 - 83,934,017 - 70,642,375 - 57,119,837 - 57,1364,644 - 17,258,886	Sales value per sq m £3,444 £4,198 £4,951 £5,705 £6,458 £7,212 £7,965 £8,719 £9,472 £10,226	Current	Inflated	
Build costs -> Sales value per sq m E3,444 £4,198 £4,991 £5,705 £6,458 £7,212 £7,965 £8,719 £9,472 £10,226 £10,979 £11,733 £12,486	E1554 per sqm - 16,636,795 - 14,464,740 - 12,225,425 - 9,930,836 - 5,552,165 - 3,257,578 - 1,103,326 - 1,050,926 - 3,205,179 - 5,499,764 - 7,654,016 - 9,808,269	- 15,790,090 - 12,556,719 - 9,247,701 - 5,837,382 - (670,399 - (4067,787 - 7,253,577 - 10,439,367 - 13,625,157 - 17,018,478 - 20,204,268 - 23,390,058	24,608,393 - 24,608,393 - 20,228,634 - 15,827,602 - 11,374,506 - 7,170,323 - 2,895,879 1,487,117 5,621,008 9,752,480 13,883,952 18,230,320 22,336,524 26,442,727	2227 per sqm - 33,719,453 - 28,267,112 - 22,672,700 - 17,037,294 - 11,755,322 - 6,390,846 - 931,721 4,240,354 9,388,871 14,514,888 19,908,043 25,034,061 - 30,124,406	- 44,728,501 - 38,185,693 - 31,500,813 - 24,673,860 - 5,160,486 - 1,109,827 - 7,316,318 - 13,522,808 - 19,970,948 - 26,122,169 - 32,273,390	E2871 per sqm - 61,063,713 - 53,481,016 - 45,733,665 - 37,821,662 - 30,238,964 - 22,537,016 - 14,810,809 - 7,473,295 - 203,147 - 7,029,429 14,531,137 - 21,720,617 - 28,844,167	86,996,692 - 77,403,622 - 67,643,908 - 57,717,548 - 48,124,479 - 38,364,764 - 28,454,258 - 19,004,897 - 9,664,634 - 382,337 - 9,142,363 - 18,310,508 - 27,415,190	E3409 per sqm - 124,501,631 - 111,209,987 - 97,687,450 - 83,934,017 - 70,642,375 - 43,366,405 - 30,164,444 - 17,258,886 - 4,484,228 - 8,658,155 21,238,114 33,795,506	Sales value per sq m £3.444 £4,198 £4,951 £5,705 £6,458 £7,212 £7,965 £8,719 £9,472 £10,226 £10,979 £11,733 £12,486	Current	Inflated	
Build costs -> Sales value per sq m £3,444 £4,198 £4,951 £5,706 £6,458 £7,212 £7,965 £8,719 £9,472 £10,226 £10,979 £11,733	16,636,795 14,464,740 12,225,422 9,930,836 7,776,584 5,552,165 3,257,578 1,103,326 1,050,926 3,205,178 5,499,764 7,654,016	E1554 per sqm - 15,790,090 - 12,556,719 - 9,247,701 - 5,837,382 - 2,635,634 - 670,399 - 4,067,787 - 7,253,577 - 10,439,367 - 13,625,157 - 17,018,478 - 20,204,268	E2087 per sqm - 24,608,393 - 20,228,634 - 15,827,602 - 11,374,506 - 7,170,323 - 2,895,879 1,487,117 5,621,008 9,752,480 13,883,952 18,230,320 22,336,524	- 33,719,453 - 28,267,112 - 22,672,700 - 17,037,294 - 11,755,322 - 6,390,846 - 931,721 4,240,388,871 14,514,888 19,908,043 25,034,061	22584 per sqm - 44,728,501 - 38,185,693 - 31,500,813 - 24,673,860 - 18,215,219 - 11,724,064 - 1,103,827 - 7,316,318 - 13,522,808 - 19,970,948 - 26,122,169	E2871 per sqm - 61,063,713 - 53,481,015 - 45,733,665 - 37,821,662 - 30,238,964 - 22,537,016 - 14,810,809 - 7,473,295 - 203,147 - 7,029,429 14,531,137 - 21,720,617	86,996,692 77,403,622 67,643,908 57,717,548 48,124,479 38,364,764 28,454,258 19,004,897 9,664,634 382,337 9,142,363 18,310,508	E3409 per sqm - 124,501,631 - 111,209,987 - 97,687,450 - 83,934,017 - 70,642,375 - 57,119,837 - 43,366,405 - 30,164,444 - 17,258,886 - 4,484,228 8,658,155 21,238,114	Sales value per sq m £3.444 £4,198 £4,951 £5,705 £6,458 £7,212 £7,965 £8,719 £9,472 £10,226 £10,979 £11,733 £12,486	Current	Inflated	
Build costs -> Sales value per sq m E3,444 £4,198 £4,991 £5,705 £6,458 £7,212 £7,965 £8,719 £9,472 £10,226 £10,979 £11,733 £12,486	E1554 per sqm - 16,636,795 - 14,464,740 - 12,225,425 - 9,930,836 - 5,552,165 - 3,257,578 - 1,103,326 - 1,050,926 - 3,205,179 - 5,499,764 - 7,654,016 - 9,808,269	15,790,090 - 15,790,090 - 12,556,719 - 9,247,701 - 5,837,382 - (670,399 - (4067,787 - 7,253,577 - 10,439,367 - 13,625,157 - 17,018,478 - 20,204,268 - 23,390,058	24,608,393 - 24,608,393 - 20,228,634 - 15,827,602 - 11,374,506 - 7,170,323 - 2,895,879 1,487,117 5,621,008 9,752,480 13,883,952 18,230,320 22,336,524 26,442,727	2227 per sqm - 33,719,453 - 28,267,112 - 22,672,700 - 17,037,294 - 11,755,322 - 6,390,846 - 931,721 4,240,354 9,388,871 14,514,888 19,908,043 25,034,061 - 30,124,406	- 44,728,501 - 38,185,693 - 31,500,813 - 24,673,860 - 5,160,486 - 1,109,827 - 7,316,318 - 13,522,808 - 19,970,948 - 26,122,169 - 32,273,390	E2871 per sqm - 61,063,713 - 53,481,016 - 45,733,665 - 37,821,662 - 30,238,964 - 22,537,016 - 14,810,809 - 7,473,295 - 203,147 - 7,029,429 14,531,137 - 21,720,617 - 28,844,167	86,996,692 - 77,403,622 - 67,643,908 - 57,717,548 - 48,124,479 - 38,364,764 - 28,454,258 - 19,004,897 - 9,664,634 - 382,337 - 9,142,363 - 18,310,508 - 27,415,190	E3409 per sqm - 124,501,631 - 111,209,987 - 97,687,450 - 83,934,017 - 70,642,375 - 43,366,405 - 30,164,444 - 17,258,886 - 4,484,228 - 8,658,155 21,238,114 33,795,506	Sales value per sq m £3.444 £4,198 £4,951 £5,705 £6,458 £7,212 £7,965 £8,719 £9,472 £10,226 £10,979 £11,733 £12,486	Current	Inflated	
Build costs -> Sales value per sq m E3,444 £4,198 £4,991 £5,705 £6,458 £7,212 £7,965 £8,719 £9,472 £10,226 £10,979 £11,733 £12,486	E1554 per sqm 16.636.795 14.464.740 12.225.422 9.330.836 5.552.165 1,103.326 1,050,926 3,205.178 5,499.764 7,654,016 9.806.269 11,962.521	15,790,090 - 15,790,090 - 12,556,719 - 9,247,701 - 5,837,382 - (670,399 - (4067,787 - 7,253,577 - 10,439,367 - 13,625,157 - 17,018,478 - 20,204,268 - 23,390,058	24,608,393 - 24,608,393 - 20,228,634 - 15,827,602 - 11,374,506 - 7,170,323 - 2,895,879 1,487,117 5,621,008 9,752,480 13,883,952 18,230,320 22,336,524 26,442,727	2227 per sqm - 33,719,453 - 28,267,112 - 22,672,700 - 17,037,294 - 11,755,322 - 6,390,846 - 931,721 - 4,240,354 - 9,388,871 - 14,514,888 - 19,908,043 - 25,034,061 - 30,124,406 - 35,214,664 £11,620,000	## 44,728,501 ## 44,728,501 ## 31,500,813 ## 31,500,813 ## 24,673,860 ## 1,109,827 ## 7,316,318 ## 7,316,318 ## 7,316,318 ## 7,316,318 ## 7,316,318 ## 3,522,808 ## 1,970,948 ## 26,122,3390 ## 38,424,610 ## Per hectare	- 61,063,713 - 53,481,015 - 45,733,665 - 37,821,662 - 37,821,662 - 22,537,016 - 14,810,809 - 7,473,295 - 203,147 - 7,029,429 14,531,137 21,720,617 28,844,617 28,844,617 28,846,617	86,996,692 - 77,403,622 - 67,643,908 - 57,717,548 - 48,124,479 - 28,454,258 - 19,004,897 - 9,664,634 - 382,337 - 9,142,363 - 18,310,508 - 27,415,190	23409 per sqm - 124,501,631 - 111,209,987 - 97,687,450 - 83,934,017 - 70,642,375 - 57,119,837 - 43,366,405 - 30,164,444 - 17,258,886 - 4,484,228 - 8,658,155 - 21,238,114 - 33,795,506 - 46,240,704	Sales value per sq m	Current	Inflated	
Build costs -> Sales value per sq m	16.636.795 14.464.740 12.225.422 9.303.66 7.776.584 5.552.165 1,050,326 1,050,326 3,205.178 4,050,326 1,050,326 1,050,326 1,050,326 1,050,326 1,050,326 1,050,326 1,050,326 1,050,326 1,050,326 1,050,326 1,050,326 1,050,326	E1554 per sqm - 15,790,090 - 12,556,719 - 9,247,701 - 5,837,382 - 2,635,634 - 670,399 - 4,067,787 - 7,253,577 - 10,439,367 - 13,625,157 - 17,018,478 - 20,204,268 - 23,390,058 - 23,390,058 - 26,575,848	24,608,393 20,228,634 15,827,602 11,374,506 7,174,0323 2,858,719 5,621,008 9,752,480 13,883,952 18,230,320 22,346,727 30,548,930	28,267,112 28,267,112 22,672,700 11,7037,24 11,755,322 6,390,846 931,721 4,240,354 19,388,871 14,514,888 19,908,043 25,034,061 35,214,664 51,162,000 £4,704,453	## 2584 per sqm - 44,728,501 - 38,185,693 - 31,500,813 - 24,673,600 - 18,215,219 - 11,724,063 - 5,160,486 - 1,109,827 - 7,316,318 - 13,522,808 - 19,970,948 - 26,122,169 - 32,273,390 - 33,424,610 per hectare - per acre	- 61,063,713 - 53,481,015 - 45,733,665 - 37,821,662 - 37,821,662 - 22,537,016 - 14,810,809 - 7,473,295 - 203,147 - 7,029,429 14,531,137 21,720,617 28,844,617 28,844,617 28,846,617	86,996,692 - 77,403,622 - 67,643,908 - 57,717,548 - 48,44,479 - 38,364,764 - 28,454,258 - 19,004,897 - 9,664,634 - 382,337 - 9,142,363 - 18,310,508 - 27,415,190 - 36,519,872	23409 per sqm - 124,501,631 - 111,209,987 - 97,687,450 - 83,934,017 - 70,642,375 - 57,119,837 - 43,366,405 - 30,164,444 - 17,258,886 - 4,484,228 - 8,658,155 - 21,238,114 - 33,795,506 - 46,240,704	Sales value per sq m	Current	Inflated	
Build costs > Sales value per sq m	16.636.795 14.464.740 12.225.422 9.303.66 7.776.584 5.552.165 1,050,326 1,050,326 3,205.178 4,050,326 1,050,326 1,050,326 1,050,326 1,050,326 1,050,326 1,050,326 1,050,326 1,050,326 1,050,326 1,050,326 1,050,326 1,050,326	15,790,090 - 15,790,090 - 12,556,719 - 9,247,701 - 5,837,382 - (670,399 - (4067,787 - 7,253,577 - 10,439,367 - 13,625,157 - 17,018,478 - 20,204,268 - 23,390,058	24,608,393 20,228,634 15,827,602 11,374,506 7,174,0323 2,858,719 5,621,008 9,752,480 13,883,952 18,230,320 22,346,727 30,548,930	28,267,112 28,267,112 22,672,700 11,7037,24 11,755,322 6,390,846 931,721 4,240,354 19,388,871 14,514,888 19,908,043 25,034,061 35,214,664 51,162,000 £4,704,453	## 44,728,501 ## 44,728,501 ## 31,500,813 ## 31,500,813 ## 24,673,860 ## 1,109,827 ## 7,316,318 ## 7,316,318 ## 7,316,318 ## 7,316,318 ## 7,316,318 ## 3,522,808 ## 1,970,948 ## 26,122,3390 ## 38,424,610 ## Per hectare	- 61,063,713 - 53,481,015 - 45,733,665 - 37,821,662 - 37,821,662 - 22,537,016 - 14,810,809 - 7,473,295 - 203,147 - 7,029,429 14,531,137 21,720,617 28,844,617 28,844,617 28,846,617	86,996,692 - 77,403,622 - 67,643,908 - 57,717,548 - 48,44,479 - 38,364,764 - 28,454,258 - 19,004,897 - 9,664,634 - 382,337 - 9,142,363 - 18,310,508 - 27,415,190 - 36,519,872	23409 per sqm - 124,501,631 - 111,209,987 - 97,687,450 - 83,934,017 - 70,642,375 - 57,119,837 - 43,366,405 - 30,164,444 - 17,258,886 - 4,484,228 - 8,658,155 - 21,238,114 - 33,795,506 - 46,240,704	Sales value per sq m	Current	Inflated	
Build costs > Sales value per sq m	E1554 per sqm 16,636,795 14,464,740 12,225,422 9,776,584 5,552,165 1,103,326 3,205,178 4,103,326 3,205,178 9,800,269 11,962,521 ing use value	15,790,090 15,790,090 15,790,090 15,790,090 15,790,090 19,247,701 5,837,382 2,635,634 4,067,787 10,439,367 13,825,157 17,018,478 22,3,94,268 22,3,94,268 25,575,548	24,608,393 24,608,393 20,228,634 15,827,602 11,374,506 2,189,527,602 1,1874,506 2,189,527,602 1,582,102 1,582,102 1,582,102 1,582,102 1,582,102 1,582,102 1,582,102 1,582,102 1,582,102 1,582,102 1,582,102 1,582,102 1,582,102 1,582,102 1,582,102 1,582,102 1,582,102 1,582,102 1,582,102 1,582,102 1,582,102 1,582,102 1,582,102 1,582,102 1,582,102 1,582,102 1,582,102 1,582,102 1,582,102 1,582,102 1,582,102 1,582,102 1,582,102 1,582,102 1,582,102 1,582,102 1,582,102 1,582,102 1,582,102 1,582,102 1,582,102 1,582,102 1,582,102 1,582,102 1,582,102 1,582,102 1,582,102 1,582,102 1,582,102 1,582,102 1,582,102 1,582,102 1,582,102 1,582,102 1,582,102 1,582,102 1,582,102 1,582,102 1,582,102 1,582,102 1,582,102 1,582,102 1,582,102 1,582,102 1,582,102 1,582,102 1,582,102 1,582,102 1,582,102 1,582,102 1,582,102 1,582,102 1,582,102 1,582,102 1,582,102 1,582,102 1,582,102 1,582,102 1,582,102 1,582,102 1,582,102 1,582,102 1,582,102 1,582,102 1,582,102 1,582,102 1,582,102 1,582,102 1,582,102 1,582,102 1,582,102 1,582,102 1,582,102 1,582,102 1,582,102 1,582,102 1,582,102 1,582,102 1,582,102 1,582,102 1,582,102 1,582,102 1,582,102 1,582,102 1,582,102 1,582,102 1,582,102 1,582,102 1,582,102 1,582,102 1,582,102 1,582,102 1,582,102 1,582,102 1,582,102 1,582,102 1,582,102 1,582,102 1,582,102 1,582,102 1,582,102 1,582,102 1,582,102 1,582,102 1,582,102 1,582,102 1,582,102 1,582,102 1,582,102 1,582,102 1,582,102 1,582,102 1,582,102 1,582,102 1,582,102 1,582,102 1,582,102 1,582,102 1,582,102 1,582,102 1,582,102 1,582,102 1,582,102 1,582,102 1,582,102 1,582,102 1,582,102 1,582,102 1,582,102 1,582,102 1,582,102 1,582,102 1,582,102 1,582,102 1,582,102 1,582,102 1,582,102 1,582,102 1,582,102 1,582,102 1,582,102 1,582,102 1,582,102 1,582,102 1,582,102 1,582,102 1,582,102 1,582,102 1,582,102 1,582,102 1,582,102 1,582,102 1,582,102 1,582,102 1,582,102 1,582,102 1,582,10	23,719,453 28,267,112 22,672,700 11,7037,294 11,755,322 14,240,354 9,388,877 14,514,888 19,905,043 25,0124,401 35,214,604	- 44,728,501 - 38,185,693 - 31,500,813 - 24,673,800 - 18,2219 - 11,724,036 - 11,724,036 - 11,724,036 - 13,970,946 - 13,927,946 - 25,227,393 - 38,424,610 - per hectare per acre per hectare	- 61,063,713 - 53,481,015 - 53,481,015 - 45,733,665 - 37,821,682 - 30,238,904 - 20,238,904 - 14,813,809 - 703,147 - 703,149 - 14,531,137 - 21,246,117 - 22,246,117 - 23,905,809	86,996,692 77,403,622 77,403,622 67,643,908 57,717,548 48,124,479 48,124,479 19,646,634 19,142,363 18,7415,198 18,7415,198 18,7415,198 18,7415,198 18,7415,198 18,7415,198 18,7415,198 18,7415,198 18,7415,198 18,7415,198 18,7415,198 18,7415,198 18,7415,198 18,7415,198 18,7415,198 18,7415,198 18,7415,198 18,7415,198 18,7415,198 18,7415,198 18,7415,198 18,7415,198 18,7415,198 18,7415,198 18,7415,198 18,7415,198 18,7415,198 18,7415,198 18,7415,198 18,7415,198 18,7415,198 18,7415,198 18,7415,198 18,7415,198 18,7415,198 18,7415,198 18,7415,198 18,7415,198 18,7415,198 18,7415,198 18,7415,198 18,7415,198 18,7415,198 18,7415,198 18,7415,198 18,7415,198 18,7415,198 18,7415,198 18,7415,198 18,7415,198 18,7415,198 18,7415,198 18,7415,198 18,7415,198 18,7415,198 18,7415,198 18,7415,198 18,7415,198 18,7415,198 18,7415,198 18,7415,198 18,7415,198 18,7415,198 18,7415,198 18,7415,198 18,7415,198 18,7415,198 18,7415,198 18,7415,198 18,7415,198 18,7415,198 18,7415,198 18,7415,198 18,7415,198 18,7415,198 18,7415,198 18,7415,198 18,7415,198 18,7415,198 18,7415,198 18,7415,198 18,7415,198 18,7415,198 18,7415,198 18,7415,198 18,7415,198 18,7415,198 18,7415,198 18,7415,198 18,7415,198 18,7415,198 18,7415,198 18,7415,198 18,7415,198 18,7415,198 18,7415,198 18,7415,198 18,7415,198 18,7415,198 18,7415,198 18,7415,198 18,7415,198 18,7415,198 18,7415,198 18,7415,198 18,7415,198 18,7415,198 18,7415,198 18,7415,198 18,7415,198 18,7415,198 18,7415,198 18,7415,198 18,7415,198 18,7415,198 18,7415,198 18,7415,198 18,7415,198 18,7415,198 18,7415,198 18,7415,198 18,7415,198 18,7415,198 18,7415,198 18,7415,198 18,7415,198 18,7415,198 18,7415,198 18,7415,198 18,7415,198 18,7415,198 18,7415,198 18,7415,198 18,7415,198 18,7415,198 18,7415,198 18,7415,198 18,7415,198 18,7415,198 18,7415,198 18,7415,198 18,7415,198 18,7415,198 18,7415,198 18,7415,198 18,7415,198 18,7415,198 18,7415,198 18,7415,198 1	= 124,501,631 - 114,201,6381 - 111,209,987 - 97,687,450 - 89,394,017 - 70,6412,375 - 70,7412,375 - 70,74	Sales value per sq m	Current	Initiated (10% real growth)	Inflated (25% real growth)
Build costs > Sales value per sq m	E1564 per sqm 16,636,795 14,464,740 12,225,422 9,930,385 7,776,584 5,552,165 1,050,926 1,050,926 1,050,926 1,110,326,291 11,92,521 11,92,521 100 uph	- 15,790,090 - 12,750,6719 - 15,790,090 - 12,750,6719 - 9,247,701 - 5,837,382 - 2,635,634 - 2,635,634 - 7,053,757 - 10,439,367 13,625,157 - 17,719,478 20,204,268 23,390,058 26,575,948	24,608,393 24,608,393 15,827,602 11,374,506 7,170,323 1,487,107 1,487,107 1,487,107 1,383,952 18,230,320 22,336,524 13,843,952 14,240 14,247,27 30,548,930	2227 per sqm 33,719,453 28,867,112 22,672,700 17,037,294 11,755,322 6,390,846 931,721 4,240,388,871 4,240,388,871 30,124,466 30,524,466 £11,620,000 £11,620,000 £11,620,000 £13,944,000 250 uph	## 2584 per sqm - 44,728,501 - 38,185,693 - 31,500,813 - 24,673,600 - 18,215,219 - 11,724,063 - 5,160,486 - 1,109,827 - 7,316,318 - 13,522,808 - 19,970,948 - 26,122,169 - 32,273,390 - 33,424,610 per hectare - per acre	E2871 per sqm - 61,063,713 - 53,481,015 - 53,481,015 - 45,733,665 - 43,733,665 - 37,821,662 - 30,238,904 - 32,238,904 - 74,73,295 - 20,3147 - 7,029,429 - 14,531,137 - 7,029,429 - 14,531,137 - 7,029,429 - 14,531,137 - 35,965,809	86,996,692 77,403,622 77,403,622 67,643,908 57,717,548 48,124,479 38,347,447 9,646,634 382,337 9,142,363 18,310,508 27,415,190 36,519,872 Industrial/Stori	E3409 per sqn - 124,501,6381 - 111,201,9387 - 197,687,450 - 97,687,450 - 83,334,017 - 56,213,75 - 75,412,375 - 30,164,444 - 71,7258,866 - 4,4684,228 - 4,4684,228 - 4,4684,228 - 4,4684,228 - 4,4684,228 - 4,4684,228 - 4,6884,228 - 4,6884,228 - 4,6884,228 - 4,6884,228 - 4,6884,228 - 4,6884,228 - 4,6884,228 - 4,6884,228 - 4,6884,228 - 4,6884,228 - 4,6884,228 - 4,6884,228 - 4,6884,228 - 4,6884,228 - 4,6884,228 - 4,6884,228 - 4,6884,228 - 4,6884,228 - 4,6884,228 - 4,6884,228 - 4,6884,228 - 4,6884,228 - 4,6884,228 - 4,6884,228 - 4,6884,228 - 4,6884,228 - 4,6884,228 - 4,6884,228 - 4,6884,228 - 4,6884,228 - 4,6884,228 - 4,6884,228 - 4,6884,228 - 4,6884,228 - 4,6884,228 - 4,6884,228 - 4,6884,228 - 4,6884,228 - 4,6884,228 - 4,6884,228 - 4,6884,228 - 4,6884,228 - 4,6884,228 - 4,6884,228 - 4,6884,228 - 4,6884,228 - 4,6884,228 - 4,6884,228 - 4,6884,228 - 4,6884,228 - 4,6884,228 - 4,6884,228 - 4,6884,228 - 4,6884,228 - 4,6884,228 - 4,6884,228 - 4,6884,228 - 4,6884,228 - 4,6884,228 - 4,6884,228 - 4,6884,228 - 4,6884,228 - 4,6884,228 - 4,6884,228 - 4,6884,228 - 4,6884,228 - 4,6884,228 - 4,6884,228 - 4,6884,228 - 4,6884,228 - 4,6884,228 - 4,6884,228 - 4,6884,228 - 4,6884,228 - 4,6884,228 - 4,6884,228 - 4,6884,288 - 4,6884,288 - 4,6884,288 - 4,6884,288 - 4,6884,288 - 4,6884,288 - 4,6884,288 - 4,6884,288 - 4,6884,288 - 4,6884,288 - 4,6884,288 - 4,6884,288 - 4,6884,288 - 4,6884,288 - 4,6884,288 - 4,6884,288 - 4,6884,288 - 4,6884,288 - 4,6884,288 - 4,6884,288 - 4,6884,288 - 4,6884,288 - 4,6884,288 - 4,6884,288 - 4,6884,288 - 4,6884,288 - 4,6884,288 - 4,6884,288 - 4,6884,288 - 4,6884,288 - 4,6884,288 - 4,6884,288 - 4,6884,288 - 4,6884,288 - 4,6884,288 - 4,6884,288 - 4,6884,288 - 4,6884,288 - 4,6884,288 - 4,6884,288 - 4,6884,288 - 4,6884,288 - 4,6884,288 - 4,6884,288 - 4,6884,288 - 4,6884,288 - 4,6884,288 - 4,6884,288 - 4,6884,288 - 4,6884,288 - 4,6884,288 - 4,6884,288 - 4,6884,288 - 4,6884,288 - 4,6884,288 - 4,6884,288 - 4,6884,288 - 4,6884,288 - 4,6884,288 - 4,6884,288 - 4,6884,288 - 4,6884,288 - 4,6884,288 - 4,6884,288 - 4,6884,28	Sales value per sq up re sq up	Current	Inflated	
Build costs >> Sales value per sig m 123.444 124.4181 124.4181 125.706 125.706 125.706 125.706 125.706 125.706 125.706 125.706 125.706 125.706 125.706 125.706 125.706 125.706 125.706 125.706 125.706 125.706 125.706 125.706 125.706 125.706 125.706 125.706 125.706 125.706 125.706 125.706 125.706 125.706 125.706 125.706 125.706 125.706 125.706 125.706 125.706 125.706 125.706 125.706 125.706 125.706 125.706 125.706 125.706 125.706 125.706 125.706 125.706 125.706 125.706 125.706 125.706 125.706 125.706 125.706 125.706 125.706 125.706 125.706 125.706 125.706 125.706 125.706 125.706 125.706 125.706 125.706 125.706 125.706 125.706 125.706 125.706 125.706 125.706 125.706 125.706 125.706 125.706 125.706 125.706 125.706 125.706 125.706 125.706 125.706 125.706 125.706 125.706 125.706 125.706 125.706 125.706 125.706 125.706 125.706 125.706 125.706 125.706 125.706 125.706 125.706 125.706 125.706 125.706 125.706 125.706 125.706 125.706 125.706 125.706 125.706 125.706 125.706 125.706 125.706 125.706 125.706 125.706 125.706 125.706 125.706 125.706 125.706 125.706 125.706 125.706 125.706 125.706 125.706 125.706 125.706 125.706 125.706 125.706 125.706 125.706 125.706 125.706 125.706 125.706 125.706 125.706 125.706 125.706 125.706 125.706 125.706 125.706 125.706 125.706 125.706 125.706 125.706 125.706 125.706 125.706 125.706 125.706 125.706 125.706 125.706 125.706 125.706 125.706 125.706 125.706 125.706 125.706 125.706 125.706 125.706 125.706 125.706 125.706 125.706 125.706 125.706 125.706 125.706 125.706 125.706 125.706 125.706 125.706 125.706 125.706 125.706 125.706 125.706 125.706 125.706 125.706 125.706 125.706 125.706 125.706 125.7	E1564 per sqm 16,636,795 14,464,740 12,225,422 9,930,385 7,776,584 5,552,165 1,050,926 1,050,926 1,050,926 1,110,326,291 11,92,521 11,92,521 100 uph	- 15,790,090 - 12,750,6719 - 15,790,090 - 12,750,6719 - 9,247,701 - 5,837,382 - 2,635,634 - 2,635,634 - 7,053,757 - 10,439,367 13,625,157 - 17,719,478 20,204,268 23,390,058 26,575,948	24,608,393 24,608,393 15,827,602 11,374,506 7,170,323 1,487,107 1,487,107 1,487,107 1,383,952 18,230,320 22,336,524 13,843,952 14,240 14,247,27 30,548,930	2227 per sqm 33,719,453 28,867,112 22,672,700 17,037,294 11,755,322 6,390,846 931,721 4,240,388,871 4,240,388,871 30,124,466 30,524,466 £11,620,000 £11,620,000 £11,620,000 £13,944,000 250 uph	25584 per sqm - 44,728,501 - 38,185,683 - 31,500,813 - 24,673,860 - 18,215,219 - 11,724,063 - 5,160,486 - 19,70,486 - 19,70,948 - 26,122,169 - 32,273,300 - 38,424,610 - 38,424,610 - 300 uph	E2871 per sqm - 61,063,713 - 53,481,015 - 53,481,015 - 45,733,665 - 43,733,665 - 37,821,662 - 30,238,904 - 32,238,904 - 74,73,295 - 20,3147 - 7,029,429 - 14,531,137 - 7,029,429 - 14,531,137 - 7,029,429 - 14,531,137 - 35,965,809	86,996,692 77,403,622 77,403,622 67,643,908 57,717,548 48,124,479 38,347,447 9,646,634 382,337 9,142,363 18,310,508 27,415,190 36,519,872 Industrial/Stori	E3409 per sqn - 124,501,6381 - 111,201,9387 - 197,687,450 - 97,687,450 - 83,334,017 - 56,213,75 - 75,412,375 - 30,164,444 - 71,7258,866 - 4,4684,228 - 4,4684,228 - 4,4684,228 - 4,4684,228 - 4,4684,228 - 4,4684,228 - 4,6884,228 - 4,6884,228 - 4,6884,228 - 4,6884,228 - 4,6884,228 - 4,6884,228 - 4,6884,228 - 4,6884,228 - 4,6884,228 - 4,6884,228 - 4,6884,228 - 4,6884,228 - 4,6884,228 - 4,6884,228 - 4,6884,228 - 4,6884,228 - 4,6884,228 - 4,6884,228 - 4,6884,228 - 4,6884,228 - 4,6884,228 - 4,6884,228 - 4,6884,228 - 4,6884,228 - 4,6884,228 - 4,6884,228 - 4,6884,228 - 4,6884,228 - 4,6884,228 - 4,6884,228 - 4,6884,228 - 4,6884,228 - 4,6884,228 - 4,6884,228 - 4,6884,228 - 4,6884,228 - 4,6884,228 - 4,6884,228 - 4,6884,228 - 4,6884,228 - 4,6884,228 - 4,6884,228 - 4,6884,228 - 4,6884,228 - 4,6884,228 - 4,6884,228 - 4,6884,228 - 4,6884,228 - 4,6884,228 - 4,6884,228 - 4,6884,228 - 4,6884,228 - 4,6884,228 - 4,6884,228 - 4,6884,228 - 4,6884,228 - 4,6884,228 - 4,6884,228 - 4,6884,228 - 4,6884,228 - 4,6884,228 - 4,6884,228 - 4,6884,228 - 4,6884,228 - 4,6884,228 - 4,6884,228 - 4,6884,228 - 4,6884,228 - 4,6884,228 - 4,6884,228 - 4,6884,228 - 4,6884,228 - 4,6884,228 - 4,6884,228 - 4,6884,228 - 4,6884,228 - 4,6884,288 - 4,6884,288 - 4,6884,288 - 4,6884,288 - 4,6884,288 - 4,6884,288 - 4,6884,288 - 4,6884,288 - 4,6884,288 - 4,6884,288 - 4,6884,288 - 4,6884,288 - 4,6884,288 - 4,6884,288 - 4,6884,288 - 4,6884,288 - 4,6884,288 - 4,6884,288 - 4,6884,288 - 4,6884,288 - 4,6884,288 - 4,6884,288 - 4,6884,288 - 4,6884,288 - 4,6884,288 - 4,6884,288 - 4,6884,288 - 4,6884,288 - 4,6884,288 - 4,6884,288 - 4,6884,288 - 4,6884,288 - 4,6884,288 - 4,6884,288 - 4,6884,288 - 4,6884,288 - 4,6884,288 - 4,6884,288 - 4,6884,288 - 4,6884,288 - 4,6884,288 - 4,6884,288 - 4,6884,288 - 4,6884,288 - 4,6884,288 - 4,6884,288 - 4,6884,288 - 4,6884,288 - 4,6884,288 - 4,6884,288 - 4,6884,288 - 4,6884,288 - 4,6884,288 - 4,6884,288 - 4,6884,288 - 4,6884,288 - 4,6884,288 - 4,6884,288 - 4,6884,288 - 4,6884,288 - 4,6884,288 - 4,6884,288 - 4,6884,288 - 4,6884,288 - 4,6884,28	Sales value per sq in 2.3444 2.4395 2.5496 2.5496 2.5496 2.5496 2.5496 2.5496 2.5496 2.5496 2.5496 2.5496 2.5496 2.5496 2.5496 2.5496 2.5496 2.5496 2.5496 2.5496 2.5496 2.5496 2.5496 2.5496 2.5496 2.5496 2.5496 2.5496 2.5496 2.5496 2.5496 2.5496 2.5496 2.5496 2.5496 2.5496 2.5496 2.5496 2.5496 2.5496 2.5496 2.5496 2.5496 2.5496 2.5496 2.5496 2.5496 2.5496 2.5496 2.5496 2.5496 2.5496 2.5496 2.5496 2.5496 2.5496 2.5496 2.5496 2.5496 2.5496 2.5496 2.5496 2.5496 2.5496 2.5496 2.5496 2.5496 2.5496 2.5496 2.5496 2.5496 2.5496 2.5496 2.5496 2.5496 2.5496 2.5496 2.5496 2.5496 2.5496 2.5496 2.5496 2.5496 2.5496 2.5496 2.5496 2.5496 2.5496 2.5496 2.5496 2.5496 2.5496 2.5496 2.5496 2.5496 2.5496 2.5496 2.5496 2.5496 2.5496 2.5496 2.5496 2.5496 2.5496 2.5496 2.5496 2.5496 2.5496 2.5496 2.5496 2.5496 2.5496 2.5496 2.5496 2.5496 2.5496 2.5496 2.5496 2.5496 2.5496 2.5496 2.5496 2.5496 2.5496 2.5496 2.5496 2.5496 2.5496 2.5496 2.5496 2.5496 2.5496 2.5496 2.5496 2.5496 2.5496 2.5496 2.5496 2.5496 2.5496 2.5496 2.5496 2.5496 2.5496 2.5496 2.5496 2.5496 2.5496 2.5496 2.5496 2.5496 2.5496 2.5496 2.5496 2.5496 2.5496 2.5496 2.5496 2.5496 2.5496 2.5496 2.5496 2.5496 2.5496 2.5496 2.5496 2.5496 2.5496 2.5496 2.5496 2.5496 2.5496 2.5496 2.5496 2.5496 2.5496 2.5496 2.5496 2.5496 2.5496 2.5496 2.5496 2.5496 2.5496 2.5496 2.5496 2.5496 2.5496 2.5496 2.5496 2.5496 2.5496 2.5496 2.5496 2.5496 2.5496 2.5496 2.5496 2.5496 2.5496 2.5496 2.5496 2.5496 2.5496 2.5496 2.5496 2.5496 2.5496 2.5496 2.5496 2.5496 2.5496 2.5496 2.5496 2.5496 2.5496 2.5496 2.5496 2.5496 2.5496 2.5496 2.5496 2.5496 2.5496 2.5496 2.5496 2.5496 2.5496 2.5496 2.5496 2.5496 2.5496 2.5496 2.5496 2.5496 2.5496 2.5496 2.5496 2.5496 2.5496 2.5496 2.5496 2.5496 2.5496 2.5496 2.5496 2.5496 2.5496 2.5496 2.5496 2.5496 2.5496 2.5496 2.5496 2.5496 2.5496 2.5496 2.5496 2.5496 2.5496 2.5496 2.5496 2.5496 2.5496 2.5496 2.5496 2.5496 2.5496 2.5496 2.5496 2.5496 2.5496 2.5496 2.5496 2.5496 2.5496 2.5496 2.5496 2.5496 2.5496 2.5496 2.5496 2.5496 2.5496 2.5496 2.5496 2.5496 2.5496 2.5496 2		Inflated (10% real growth)	(25% real growth
Build costs >> Sales value per sq m	16,636,795 16,446,740 12,225,422 9,930,396 1,446,740 1,525,185 1,103,393 1,103,393 1,103,393 1,103,393 1,103,393 1,103,393 1,103,393 1,103,393 1,103,393 1,103,393 1,103,393 1,103,393 1,103,393 1,103,393 1,103,393 1,103,393 1,103,393 1,103,393 1,103,393 1,103,393 1,103,393 1,103,393 1,103,393 1,103,393 1,103,393 1,103,393 1,103,393 1,103,393 1,103,393 1,103,393 1,103,393 1,103,393 1,103,393 1,103,393 1,103,393 1,103,393 1,103,393 1,103,393 1,103,393 1,103,393 1,103,393 1,103,393 1,103,393 1,103,393 1,103,393 1,103,393 1,103,393 1,103,393 1,103,393 1,103,393 1,103,393 1,103,393 1,103,393 1,103,393 1,103,393 1,103,393 1,103,393 1,103,393 1,103,393 1,103,393 1,103,393 1,103,393 1,103,393 1,103,393 1,103,393 1,103,393 1,103,393 1,103,393 1,103,393 1,103,393 1,103,393 1,103,393 1,103,393 1,103,393 1,103,393 1,103,393 1,103,393 1,103,393 1,103,393 1,103,393 1,103,393 1,103,393 1,103,393 1,103,393 1,103,393 1,103,393 1,103,393 1,103,393 1,103,393 1,103,393 1,103,393 1,103,393 1,103,393 1,103,393 1,103,393 1,103,393 1,103,393 1,103,393 1,103,393 1,103,393 1,103,393 1,103,393 1,103,393 1,103,393 1,103,393 1,103,393 1,103,393 1,103,393 1,103,393 1,103,393 1,103,393 1,103,393 1,103,393 1,103,393 1,103,393 1,103,393 1,103,393 1,103,393 1,103,393 1,103,393 1,103,393 1,103,393 1,103,393 1,103,393 1,103,393 1,103,393 1,103,393 1,103,393 1,103,393 1,103,393 1,103,393 1,103,393 1,103,393 1,103,393 1,103,393 1,103,393 1,103,393 1,103,393 1,103,393 1,103,39	. 15,790,090 - 15,790,090 - 12,556,719 - 3,847,701 - 3,847,701 - 3,847,382 - 4,067,787 - 7,039 - 4,067,787 - 7,039,97 - 7,039,97	24 608, 393 24 608, 393 24 608, 393 24 608, 393 24 608, 393 24 608, 393 24 608, 393 24 608, 393 24 608, 393 24 608, 393 24 608, 393 24 608, 393 24 608, 393 24 608, 393 24 608, 393 24 608, 393 24 608, 393 24 608, 393 24 608, 393 24 608, 393 24 608, 393 24 608, 393 24 608, 393 24 608, 393 24 608, 393 24 608, 393 24 608, 393 24 608, 393 24 608, 393 24 608, 393 24 608, 393 24 608, 393 24 608, 393 24 608, 393 24 608, 393 24 608, 393 24 608, 393 24 608, 393 24 608, 393 24 608, 393 24 608, 393 24 608, 393 24 608, 393 24 608, 393 24 608, 393 24 608, 393 24 608, 393 24 608, 393 24 608, 393 24 608, 393 24 608, 393 24 608, 393 24 608, 393 24 608, 393 24 608, 393 24 608, 393 24 608, 393 24 608, 393 24 608, 393 24 608, 393 24 608, 393 24 608, 393 24 608, 393 24 608, 393 24 608, 393 24 608, 393 24 608, 393 24 608, 393 24 608, 393 24 608, 393 24 608, 393 24 608, 393 24 608, 393 24 608, 393 24 608, 393 24 608, 393 24 608, 393 24 608, 393 24 608, 393 24 608, 393 24 608, 393 24 608, 393 24 608, 393 24 608, 393 24 608, 393 24 608, 393 24 608, 393 24 608, 393 24 608, 393 24 608, 393 24 608, 393 24 608, 393 24 608, 393 24 608, 393 24 608, 393 24 608, 393 24 608, 393 24 608, 393 24 608, 393 24 608, 393 24 608, 393 24 608, 393 24 608, 393 24 608, 393 24 608, 393 24 608, 393 24 608, 393 24 608, 393 24 608, 393 24 608, 393 24 608, 393 24 608, 393 24 608, 393 24 608, 393 24 608, 393 24 608, 393 24 608, 393 24 608, 393 24 608, 393 24 608, 393 24 608, 393 24 608, 393 24 608, 393 24 608, 393 24 608, 393 24 608, 393 24 608, 393 24 608, 393 24 608, 393 24 608, 393 24 608, 393 24 608, 393 24 608, 393 24 608, 393 24 608, 393 24 608, 393 24 608, 393 24 608, 393 24 608, 393 24 608, 393 24 608, 393 24 608, 393 24 608, 393 24 608, 393 24 608, 393 24 608, 393 24 608, 393 24 608, 393 24 608, 393 24 608, 393 24 608, 393 24 608, 393 24 608, 393 24 608, 393 24 608, 393 24 608, 393 24 608, 393 24 608, 393 24 608, 393 24 608, 393 24 608, 393 24 608, 393 24 608, 393 24 608, 393 24 608, 393 24 608, 393 24 608, 393 24 608, 393 24 608, 393 24 608, 393 24 608	2227 per sqm 33.719.453 28.667.112 22.677.700 17.037.294 11.755.322 530.846 531.721 4.248.367 14.514.888 25.034.061 35.214.664 £11,620,000 £4,704.453 £13,944.000	25584 per sqm 44,728,501 38,155,083 31,556,083 24,472,960 18,215,217 11,724,083 1,136,278 1,136,278 23,273,390 38,424,610 per hectare per accre per hectare per accre per hectare per accre per hectare per accre per hectare p	E2871 per sqm - 61,083,713 - 53,4817,595 - 54,573,076 - 54,573,076 - 57,7817,677 - 57,7817 - 57,7817 - 57,7817 - 57,7817 - 57,7817 - 57,7817 - 57,7817 - 57,7817 - 57,7817 - 57,7817 - 57,7817 - 57,7817 - 57,7817 - 57,7817 - 57,7817 - 57,7817 - 57,7817 - 57,7817 - 57,7817 - 57,7817 - 57,7817 - 57,7817 - 57,7817 - 57,7817 - 57,7817 - 57,7817 - 57,7817 - 57,7817 - 57,7817 - 57,7817 - 57,7817 - 57,7817 - 57,7817 - 57,7817 - 57,7817 - 57,7817 - 57,7817 - 57,7817 - 57,7817 - 57,7817 - 57,7817 - 57,7817 - 57,7817 - 57,7817 - 57,7817 - 57,7817 - 57,7817 - 57,7817 - 57,7817 - 57,7817 - 57,7817 - 57,7817 - 57,7817 - 57,7817 - 57,7817 - 57,7817 - 57,7817 - 57,7817 - 57,7817 - 57,7817 - 57,7817 - 57,7817 - 57,7817 - 57,7817 - 57,7817 - 57,7817 - 57,7817 - 57,7817 - 57,7817 - 57,7817 - 57,7817 - 57,7817 - 57,7817 - 57,7817 - 57,7817 - 57,7817 - 57,7817 - 57,7817 - 57,7817 - 57,7817 - 57,7817 - 57,7817 - 57,7817 - 57,7817 - 57,7817 - 57,7817 - 57,7817 - 57,7817 - 57,7817 - 57,7817 - 57,7817 - 57,7817 - 57,7817 - 57,7817 - 57,7817 - 57,7817 - 57,7817 - 57,7817 - 57,7817 - 57,7817 - 57,7817 - 57,7817 - 57,7817 - 57,7817 - 57,7817 - 57,7817 - 57,7817 - 57,7817 - 57,7817 - 57,7817 - 57,7817 - 57,7817 - 57,7817 - 57,7817 - 57,7817 - 57,7817 - 57,7817 - 57,7817 - 57,7817 - 57,7817 - 57,7817 - 57,7817 - 57,7817 - 57,7817 - 57,7817 - 57,7817 - 57,7817 - 57,7817 - 57,7817 - 57,7817 - 57,7817 - 57,7817 - 57,7817 - 57,7817 - 57,7817 - 57,7817 - 57,7817 - 57,7817 - 57,7817 - 57,7817 - 57,7817 - 57,7817 - 57,7817 - 57,7817 - 57,7817 - 57,7817 - 57,7817 - 57,7817 - 57,7817 - 57,7817 - 57,7817 - 57,7817 - 57,7817 - 57,7817 - 57,7817 - 57,7817 - 57,7817 - 57,7817 - 57,7817 - 57,7817 - 57,7817 - 57,7817 - 57,7817 - 57,7817 - 57,7817 - 57,7817 - 57,7817 - 57,7817 - 57,7817 - 57,7817 - 57,7817 - 57,7817 - 57,7817 - 57,7817 - 57,7817 - 57,7817 - 57,7817 - 57,7817 - 57,7817 - 57,7817 - 57,7817 - 57,7817 - 57,7817 - 57,7817 - 57,7817 - 57,7817 - 57,7817 - 57,7817 - 57,7817 - 57,7817 - 57,7817 - 57,7817 - 57,7817 - 57,7817 - 57,7817 - 57,7817 - 57	86,986,692 77,4643,992 77,4643,992 57,712,469 57,717,546 48,124,479 38,364,764 38,23,77 19,104,833 18,310,508 27,311,508 27,311,508 27,311,508 38,519,872	E3409 per sqrr - 124,501,631 - 111,209,987 - 97,687,450 - 97,687,450 - 83,934,017 - 70,042,376 - 70,042,376 - 43,364,404 - 17,258,886 - 8,658,155 - 21,238,114 - 33,795,500 - 46,240,704	Sales value per sq m 3444 54.1951 64.1951 65.706 66.458 67.212 67.965 68.479 69.472 61.0,790 61.12,468 61.3,240 61.3,240 61.3,240 61.3,240 61.3,240 61.3,240		Infilated (10% real growth) Value ranges Infilated	(25% real growth
Build costs >> Sales value per sg m	16,636,795 14,464,740 19,225,425 19,230,836 15,776,584 15,552,165 11,035,026 11,035,026 11,035,026 11,035,026 11,035,026 11,035,026 11,035,026 11,035,026 11,035,026 11,035,026 11,035,026 11,035,026 11,035,026 11,035,026 11,035,026 11,035,026 11,035,026 11,035,026 11,035,026 11,035,026 11,035,026 11,035,026 11,035,026 11,035,026 11,035,026 11,035,026 11,035,026 11,035,026 11,035,026 11,035,026 11,035,026 11,035,026 11,035,026 11,035,026 11,035,026 11,035,026 11,035,026 11,035,026 11,035,026 11,035,026 11,035,026 11,035,026 11,035,026 11,035,026 11,035,026 11,035,026 11,035,026 11,035,026 11,035,026 11,035,026 11,035,026 11,035,026 11,035,026 11,035,026 11,035,026 11,035,026 11,035,026 11,035,026 11,035,026 11,035,026 11,035,026 11,035,026 11,035,026 11,035,026 11,035,026 11,035,026 11,035,026 11,035,026 11,035,026 11,035,026 11,035,026 11,035,026 11,035,026 11,035,026 11,035,026 11,035,026 11,035,026 11,035,026 11,035,026 11,035,026 11,035,026 11,035,026 11,035,026 11,035,026 11,035,026 11,035,026 11,035,026 11,035,026 11,035,026 11,035,026 11,035,026 11,035,026 11,035,026 11,035,026 11,035,026 11,035,026 11,035,026 11,035,026 11,035,026 11,035,026 11,035,026 11,035,026 11,035,026 11,035,026 11,035,026 11,035,026 11,035,026 11,035,026 11,035,026 11,035,026 11,035,026 11,035,026 11,035,026 11,035,026 11,035,026 11,035,026 11,035,026 11,035,026 11,035,026 11,035,026 11,035,026 11,035,026 11,035,026 11,035,026 11,035,026 11,035,026 11,035,026 11,035,026 11,035,026 11,035,026 11,035,026 11,035,026 11,035,026 11,035,026 11,035,026 11,035,026 11,035,026 11,035,026 11,035,026 11,035,026 11,035,026 11,035,026 11,035,026 11,035,026 11,035,026 11,035,026 11,035,026 11,035,026 11,035,026 11,035,026 11,035,026 11,035,026 11,035,026 11,035,026 11,035,026 11,035,026 11,035,026 11,035,026 11,035,026 11,035,026 11,035,026 11,035,026 11,035,026 11,035,026 11,035,026 11,035,026 11,035,026 11,035,026 11,035,026 11,035,026 11,035,026 11,035,026 11,035,026 11,035,026 11,035,026 11,035,026 11,035,026 11,035,026 11,035,026 11,035,026	15,790,090 15,790,090 12,556,719 9,247,701 5,837,382 - 2,635,634 670,399 4,067,787 7,253,577 10,439,367 10,439,367 20,204,268 22,390,058 26,575,648 Incl premium to 150 uph £1554 per som	24 608.393 20.228.634 20.228.634 15.827.602 11.374.506 7,170.323 2,895.879 1,487.117 5,621.008 9,752.400 13.883.952 18.203.20 22.336.524 22.336.524 22.336.524 20.040 20.040 20.040 20.040 20.040 20.040 20.040 20.040 20.040 20.040 20.040 20.040 20.040 20.040 20.040 20.040 20.040 20.040 20.040 20.040 20.040 20.040 20.040 20.040 20.040 20.040 20.040 20.040 20.040 20.040 20.040 20.040 20.040 20.040 20.040 20.040 20.040 20.040 20.040 20.040 20.040 20.040 20.040 20.040 20.040 20.040 20.040 20.040 20.040 20.040 20.040 20.040 20.040 20.040 20.040 20.040 20.040 20.040 20.040 20.040 20.040 20.040 20.040 20.040 20.040 20.040 20.040 20.040 20.040 20.040 20.040 20.040 20.040 20.040 20.040 20.040 20.040 20.040 20.040 20.040 20.040 20.040 20.040 20.040 20.040 20.040 20.040 20.040 20.040 20.040 20.040 20.040 20.040 20.040 20.040 20.040 20.040 20.040 20.040 20.040 20.040 20.040 20.040 20.040 20.040 20.040 20.040 20.040 20.040 20.040 20.040 20.040 20.040 20.040 20.040 20.040 20.040 20.040 20.040 20.040 20.040 20.040 20.040 20.040 20.040 20.040 20.040 20.040 20.040 20.040 20.040 20.040 20.040 20.040 20.040 20.040 20.040 20.040 20.040 20.040 20.040 20.040 20.040 20.040 20.040 20.040 20.040 20.040 20.040 20.040 20.040 20.040 20.040 20.040 20.040 20.040 20.040 20.040 20.040 20.040 20.040 20.040 20.040 20.040 20.040 20.040 20.040 20.040 20.040 20.040 20.040 20.040 20.040 20.040 20.040 20.040 20.040 20.040 20.040 20.040 20.040 20.040 20.040 20.040 20.040 20.040 20.040 20.040 20.040 20.040 20.040 20.040 20.040 20.040 20.040 20.040 20.040 20.040 20.040 20.040 20.040 20.040 20.040 20.040 20.040 20.040 20.040 20.040 20.040 20.040 20.040 20.040 20.040 20.040 20.040 20.040 20.040 20.040 20.040 20.040 20.040 20.040 20.040 20.040 20.040 20.040 20.040 20.040 20.040 20.040 20.040 20.040 20.040 20.040 20.040 20.040 20.040 20.040 20.040 20.040 20.040 20.040 20.040 20.040 20.040 20.040 20.040 20.040 20.040 20.040 20.040 20.040 20.040 20.040 20.040 20.040 20.040 20.040 20.040 20.040 20.040 20.040 20.040 20.040 20.040 20.040 20.040 20.040 20.040 20.0	2227 per sqm 33,719,463 28,667,112 22,672,700 17,037,294 11,755,322 6,390,846 931,721 4,240,354 931,721 4,240,354 931,721 4,240,354 931,721 4,240,354 931,721 4,514,888 13,944,000 250 uph £2227 per sqm 250 uph £2227 per sqm 228,919,453	2584 per sqm 44,728,501 38,185,693 31,500,813 24,673,860 110,827 7,7316,318 13,522,808 1109,827 7,7316,318 13,522,808 26,122,169 33,424,610 per hectare per hectare per hectare 300 uph £2584 per sqm 30,928,501	E2871 per sqm 61.083.713 53.481.015 53.481.015 45.733.685 37.821.682 37.821.682 37.821.682 37.821.682 37.821.682 37.821.682 37.821.682 37.821.682 37.821.682 37.821.682 37.821.682 30.238.944 7.029.429 14.531.137 21.720.617 23.844 167 35.965.809	E3261 per sqm - 86,996,692 - 77,403,622 - 77,403,622 - 77,403,622 - 77,403,622 - 77,17,548 - 48,124,479 - 38,364,764 - 382,337 - 39,684,634 - 382,337 - 39,684,633 - 18,310,508 - 27,415,190 - 36,519,872 Industrial/Stori	E3409 per sqrr - 124,601,631 - 111,209,987 - 97,687,450 - 39,340,477 - 70,642,376 - 77,19,837 - 43,366,405 - 30,164,446 - 17,256,866 - 46,240,704 - 484,226 - 484,226 - 484,226 - 484,240 - 704 - 484,240 - 704 - 484,240 - 704 - 705 - 705 - 705 - 705 - 705 - 705 - 705 - 705 - 705 - 705 - 705 - 705 - 705 - 705 - 705 - 705 - 705 - 705 - 705 - 705 - 705 - 705 - 705 - 705 - 705 - 705 - 705 - 705 - 705 - 705 - 705 - 705 - 705 - 705 - 705 - 705 - 705 - 705 - 705 - 705 - 705 - 705 - 705 - 705 - 705 - 705 - 705 - 705 - 705 - 705 - 705 - 705 - 705 - 705 - 705 - 705 - 705 - 705 - 705 - 705 - 705 - 705 - 705 - 705 - 705 - 705 - 705 - 705 - 705 - 705 - 705 - 705 - 705 - 705 - 705 - 705 - 705 - 705 - 705 - 705 - 705 - 705 - 705 - 705 - 705 - 705 - 705 - 705 - 705 - 705 - 705 - 705 - 705 - 705 - 705 - 705 - 705 - 705 - 705 - 705 - 705 - 705 - 705 - 705 - 705 - 705 - 705 - 705 - 705 - 705 - 705 - 705 - 705 - 705 - 705 - 705 - 705 - 705 - 705 - 705 - 705 - 705 - 705 - 705 - 705 - 705 - 705 - 705 - 705 - 705 - 705 - 705 - 705 - 705 - 705 - 705 - 705 - 705 - 705 - 705 - 705 - 705 - 705 - 705 - 705 - 705 - 705 - 705 - 705 - 705 - 705 - 705 - 705 - 705 - 705 - 705 - 705 - 705 - 705 - 705 - 705 - 705 - 705 - 705 - 705 - 705 - 705 - 705 - 705 - 705 - 705 - 705 - 705 - 705 - 705 - 705 - 705 - 705 - 705 - 705 - 705 - 705 - 705 - 705 - 705 - 705 - 705 - 705 - 705 - 705 - 705 - 705 - 705 - 705 - 705 - 705 - 705 - 705 - 705 - 705 - 705 - 705 - 705 - 705 - 705 - 705 - 705 - 705 - 705 - 705 - 705 - 705 - 705 - 705 - 705 - 705 - 705 - 705 - 705 - 705 - 705 - 705 - 705 - 705 - 705 - 705 - 705 - 705 - 705 - 705 - 705 - 705 - 705 - 705 - 705 - 705 - 705 - 705 - 705 - 705 - 705 - 705 - 705 - 705 - 705 - 705 - 705 - 705 - 705 - 705 - 705 - 705 - 705 - 705 - 705 - 705 - 705 - 705 - 705 - 705 - 705 - 705 - 705 - 705 - 705 - 705 - 705 - 705 - 705 - 705 - 705 - 705 - 705 - 705 - 705 - 705 - 705 - 705 - 705 - 705 - 705 - 705 - 705 - 705 - 705 - 705 - 705 - 705 - 705 - 705 - 705 - 705 - 705 - 705 - 705 - 705 - 705 - 705 - 705 - 705 - 705 - 705 - 705 - 7	Sales value per sig m 23,4444 64,951 64,1951 65,705 66,458 67,721 67,965 68,173 61,733 61,7340 61,7340 61,7340 61,7340 61,7340 61,7340 61,7340 61,7340 61,7340 61,7340 61,7340 61,7340 61,7340 61,7340 61,7340 61,7340 61,7340 61,7340 61,7340 61,7340 61,7340 61,7340 61,7340 61,7340 61,7340 61,7340 61,7340 61,7340 61,7340 61,7340 61,7340 61,7340 61,7340 61,7340 61,7340 61,7340 61,7340 61,7340 61,7340 61,7340 61,7340 61,7340 61,7340 61,7340 61,7340 61,7340 61,7340 61,7340 61,7340 61,7340 61,7340 61,7340 61,7340 61,7340 61,7340 61,7340 61,7340 61,7340 61,7340 61,7340 61,7340 61,7340 61,7340 61,7340 61,7340 61,7340 61,7340 61,7340 61,7340 61,7340 61,7340 61,7340 61,7340 61,7340 61,7340 61,7340 61,7340 61,7340 61,7340 61,7340 61,7340 61,7340 61,7340 61,7340 61,7340 61,7340 61,7340 61,7340 61,7340 61,7340 61,7340 61,7340 61,7340 61,7340 61,7340 61,7340 61,7340 61,7340 61,7340 61,7340 61,7340 61,7340 61,7340 61,7340 61,7340 61,7340 61,7340 61,7340 61,7340 61,7340 61,7340 61,7340 61,7340 61,7340 61,7340 61,7340 61,7340 61,7340 61,7340 61,7340 61,7340 61,7340 61,7340 61,7340 61,7340 61,7340 61,7340 61,7340 61,7340 61,7340 61,7340 61,7340 61,7340 61,7340 61,7340 61,7340 61,7340 61,7340 61,7340 61,7340 61,7340 61,7340 61,7340 61,7340 61,7340 61,7340 61,7340 61,7340 61,7340 61,7340 61,7340 61,7340 61,7340 61,7340 61,7340 61,7340 61,7340 61,7340 61,7340 61,7340 61,7340 61,7340 61,7340 61,7340 61,7340 61,7340 61,7340 61,7340 61,7340 61,7340 61,7340 61,7340 61,7340 61,7340 61,7340 61,7340 61,7340 61,7340 61,7340 61,7340 61,7340 61,7340 61,7340 61,7340 61,7340 61,7340 61,7340 61,7340 61,7340 61,7340 61,7340 61,7340 61,7340 61,7340 61,7340 61,7340 61,7340 61,7340 61,7340 61,7340 61,7340 61,7340 61,7340 61,7340 61,7340 61,7340 61,7340 61,7340 61,7340 61,7340 61,7340 61,7340 61,7340 61,7340 61,7340 61,7340 61,7340 61,7340 61,7340 61,7340 61,7340 61,7340 61,7340 61,7340 61,7340 61,7340 61,7340 61,7340 61,7340 61,7340 61,7340 61,7340 61,7340 61,7340 61,7340 61,7340 61,7340 61,7340 61,7340 61,7340 61,7340 61,7340 61,7340 61,7340 61,7340		Infilated (10% real growth) Value ranges Infilated	(25% real growth
Build costs >> Sales value per sq m	16,636,795 16,446,740 12,225,422 9,930,396 1,446,740 1,525,185 1,103,393 1,103,393 1,103,393 1,103,393 1,103,393 1,103,393 1,103,393 1,103,393 1,103,393 1,103,393 1,103,393 1,103,393 1,103,393 1,103,393 1,103,393 1,103,393 1,103,393 1,103,393 1,103,393 1,103,393 1,103,393 1,103,393 1,103,393 1,103,393 1,103,393 1,103,393 1,103,393 1,103,393 1,103,393 1,103,393 1,103,393 1,103,393 1,103,393 1,103,393 1,103,393 1,103,393 1,103,393 1,103,393 1,103,393 1,103,393 1,103,393 1,103,393 1,103,393 1,103,393 1,103,393 1,103,393 1,103,393 1,103,393 1,103,393 1,103,393 1,103,393 1,103,393 1,103,393 1,103,393 1,103,393 1,103,393 1,103,393 1,103,393 1,103,393 1,103,393 1,103,393 1,103,393 1,103,393 1,103,393 1,103,393 1,103,393 1,103,393 1,103,393 1,103,393 1,103,393 1,103,393 1,103,393 1,103,393 1,103,393 1,103,393 1,103,393 1,103,393 1,103,393 1,103,393 1,103,393 1,103,393 1,103,393 1,103,393 1,103,393 1,103,393 1,103,393 1,103,393 1,103,393 1,103,393 1,103,393 1,103,393 1,103,393 1,103,393 1,103,393 1,103,393 1,103,393 1,103,393 1,103,393 1,103,393 1,103,393 1,103,393 1,103,393 1,103,393 1,103,393 1,103,393 1,103,393 1,103,393 1,103,393 1,103,393 1,103,393 1,103,393 1,103,393 1,103,393 1,103,393 1,103,393 1,103,393 1,103,393 1,103,393 1,103,393 1,103,393 1,103,393 1,103,393 1,103,393 1,103,393 1,103,393 1,103,393 1,103,393 1,103,393 1,103,393 1,103,393 1,103,393 1,103,393 1,103,393 1,103,393 1,103,393 1,103,393 1,103,393 1,103,393 1,103,393 1,103,39	. 15,790,090 - 15,790,090 - 12,556,719 - 3,847,701 - 3,847,701 - 3,847,382 - 4,067,787 - 7,039 - 4,067,787 - 7,039,97 - 7,039,97	24 608, 393 24 608, 393 24 608, 393 24 608, 393 24 608, 393 24 608, 393 24 608, 393 24 608, 393 24 608, 393 24 608, 393 24 608, 393 24 608, 393 24 608, 393 24 608, 393 24 608, 393 24 608, 393 24 608, 393 24 608, 393 24 608, 393 24 608, 393 24 608, 393 24 608, 393 24 608, 393 24 608, 393 24 608, 393 24 608, 393 24 608, 393 24 608, 393 24 608, 393 24 608, 393 24 608, 393 24 608, 393 24 608, 393 24 608, 393 24 608, 393 24 608, 393 24 608, 393 24 608, 393 24 608, 393 24 608, 393 24 608, 393 24 608, 393 24 608, 393 24 608, 393 24 608, 393 24 608, 393 24 608, 393 24 608, 393 24 608, 393 24 608, 393 24 608, 393 24 608, 393 24 608, 393 24 608, 393 24 608, 393 24 608, 393 24 608, 393 24 608, 393 24 608, 393 24 608, 393 24 608, 393 24 608, 393 24 608, 393 24 608, 393 24 608, 393 24 608, 393 24 608, 393 24 608, 393 24 608, 393 24 608, 393 24 608, 393 24 608, 393 24 608, 393 24 608, 393 24 608, 393 24 608, 393 24 608, 393 24 608, 393 24 608, 393 24 608, 393 24 608, 393 24 608, 393 24 608, 393 24 608, 393 24 608, 393 24 608, 393 24 608, 393 24 608, 393 24 608, 393 24 608, 393 24 608, 393 24 608, 393 24 608, 393 24 608, 393 24 608, 393 24 608, 393 24 608, 393 24 608, 393 24 608, 393 24 608, 393 24 608, 393 24 608, 393 24 608, 393 24 608, 393 24 608, 393 24 608, 393 24 608, 393 24 608, 393 24 608, 393 24 608, 393 24 608, 393 24 608, 393 24 608, 393 24 608, 393 24 608, 393 24 608, 393 24 608, 393 24 608, 393 24 608, 393 24 608, 393 24 608, 393 24 608, 393 24 608, 393 24 608, 393 24 608, 393 24 608, 393 24 608, 393 24 608, 393 24 608, 393 24 608, 393 24 608, 393 24 608, 393 24 608, 393 24 608, 393 24 608, 393 24 608, 393 24 608, 393 24 608, 393 24 608, 393 24 608, 393 24 608, 393 24 608, 393 24 608, 393 24 608, 393 24 608, 393 24 608, 393 24 608, 393 24 608, 393 24 608, 393 24 608, 393 24 608, 393 24 608, 393 24 608, 393 24 608, 393 24 608, 393 24 608, 393 24 608, 393 24 608, 393 24 608, 393 24 608, 393 24 608, 393 24 608, 393 24 608, 393 24 608, 393 24 608, 393 24 608, 393 24 608, 393 24 608, 393 24 608, 393 24 608, 393 24 608	2227 per sqm 33.719.453 28.667.112 22.677.700 17.037.294 11.755.322 530.846 531.721 4.248.367 14.514.888 25.034.061 35.214.664 £11,620,000 £4,704.453 £13,944.000	25584 per sqm 44,728,501 38,155,083 31,556,083 24,472,960 18,215,217 11,724,083 1,136,278 1,136,278 23,273,390 38,424,610 per hectare per accre per hectare per accre per hectare per accre per hectare per accre per hectare p	E2871 per sqm - 61,083,713 - 53,4817,55 - 54,733,085 - 54,733,085 - 37,821,682 - 39,228,944 - 22,537,016 - 14,810,809 - 7,23,249 - 14,831,337 - 17,20,429 - 14,531,337 - 21,720,617 - 35,965,809 - 35,965,809 - 35,965,809	86,986,692 77,4643,992 77,4643,992 57,712,469 57,717,546 48,124,479 38,364,764 38,23,77 19,104,833 18,310,508 27,311,508 27,311,508 27,311,508 38,519,872	E3409 per sqrr - 124,501,631 - 111,209,987 - 97,687,450 - 97,687,450 - 83,934,017 - 70,042,376 - 70,042,376 - 43,364,404 - 17,258,886 - 8,658,155 - 21,238,114 - 33,795,500 - 46,240,704	Sales value per sq m 3444 54.1951 64.1951 65.706 66.458 67.212 67.965 68.479 69.472 61.0,790 61.12,468 61.3,240 61.3,240 61.3,240 61.3,240 61.3,240 61.3,240		Infilated (10% real growth) Value ranges Infilated	(25% real growth

£10,226	8,005,178	18,425,157	18,683,952	19,314,888	18,322,808	11,829,429	4,417,663	315,772	£10,226			
£10,979	10,299,764	21,818,478	23,030,320	24,708,043	24,770,948	19,331,137	13,942,363	13,458,155	£10,979			
£11,733	12,454,016	25,004,268	27,136,524	29,834,061	30,922,169	26,520,617	23,110,508	26,038,114	£11,733			-
£12,486	14,608,269	28,190,058	31,242,727	34,924,406	37,073,390	33,644,167	32,215,190	38,595,506	£12,486			
£13,240	16,762,521	31,375,848	35,348,930	40,014,664	43,224,610	40,765,809	41,319,872	51,040,704	£13,240			V
RLVs less exis	sting use value	Incl premium t										
Density -												
units/ha ->	100 uph	150 uph	200 uph	250 uph	300 uph	350 uph	450 uph	625 uph			Value ranges	
Build costs ->	£1554 per sqm	£1554 per sqm	£2087 per sqm	£2227 per sqm	£2584 per sqm	£2871 per sqm	£3261 per sqm	£3409 per sqm		Current	Inflated	Inflated
Sales value	•			•		•			Sales value		(10% real growth)	(25% real growth)
per sq m									per sq m			
£3,444	- 5,092,795	- 4,246,090	- 13,064,393	- 22,175,453	- 33,184,501	- 49,519,713	- 75,452,692	- 112,957,631	£3,444			
£4,198	- 2,920,740	- 1,012,719	- 8,684,634	- 16,723,112	- 26,641,693	- 41,937,015	- 65,859,622	- 99,665,987	£4,198			
£4,951	- 681,422	2,296,299	- 4,283,602	- 11,128,700	- 19,956,813	- 34,189,665	- 56,099,908	- 86,143,450	£4,951			
£5.705												

Build costs ->	£1554 per sqm	£1554 per sqm	£2087 per sqm	£2227 per sqm	£2584 per sqm	£2871 per sqm	£3261 per sqm	£3409 per sqm		Current	Inflated	Inflated
Sales value	•		•	•					Sales value		[10% real growth]	(25% real gro
oer sq m									per sq m			
£3,444	- 5,092,795	- 4,246,090	- 13,064,393	- 22,175,453	- 33,184,501	- 49,519,713	- 75,452,692	- 112,957,631	£3,444	A		
£4,198	- 2,920,740	- 1,012,719	- 8,684,634	- 16,723,112	- 26,641,693	- 41,937,015	- 65,859,622	- 99,665,987	£4,198		_	
£4,951	- 681,422	2,296,299	- 4,283,602	- 11,128,700	- 19,956,813	- 34,189,665	- 56,099,908	- 86,143,450	£4,951			
£5,705	1,613,164	5,706,618	169,494	- 5,493,294	- 13,129,860	- 26,277,662	- 46,173,548	- 72,390,017	£5,705			
£6,458	3,767,416	8,908,366	4,373,677	- 211,322	- 6,671,219	- 18,694,964	- 36,580,479	- 59,098,375	£6,458			4
£7,212	5,991,835	12,214,399	8,648,121	5,153,154	- 180,063	- 10,993,016	- 26,820,764	- 45,575,837	£7,212			
£7,965	8,286,422	15,611,787	13,031,117	10,612,279	6,383,514	- 3,266,809	- 16,910,258	- 31,822,405	£7,965			
£8,719	10,440,674	18,797,577	17,165,008	15,784,354	12,653,827	4,070,705	- 7,460,897	- 18,620,444	£8,719			
£9,472	12,594,926	21,983,367	21,296,480	20,932,871	18,860,318	11,340,853	1,879,366	- 5,714,886	£9,472			
£10,226	14,749,178	25,169,157	25,427,952	26,058,888	25,066,808	18,573,429	11,161,663	7,059,772	£10,226			
£10,979	17,043,764	28,562,478	29,774,320	31,452,043	31,514,948	26,075,137	20,686,363	20,202,155	£10,979			
£11,733	19,198,016	31,748,268	33,880,524	36,578,061	37,666,169	33,264,617	29,854,508	32,782,114	£11,733		-	
£12,486	21,352,269	34,934,058	37,986,727	41,668,406	43,817,390	40,388,167	38,959,190	45,339,506	£12,486			
£13,240	23,506,521	38,119,848	42,092,930	46,758,664	49,968,610	47,509,809	48,063,872	57,784,704	£13,240			V

RLVs less existi	ng use value				per hectare		Community sit	es/backlands				
		Incl premium t	o landowner	£1,619,433 £4,800,000	per acre per hectare							
Density - units/ha ->	100 uph	150 uph	200 uph	250 uph	300 uph	350 uph	450 uph	625 uph			Value ranges	
Build costs ->	£1554 per sqm	£1554 per sqm	£2087 per sqm	£2227 per sqm	£2584 per sqm	£2871 per sqm	£3261 per sqm	£3409 per sqm	1	Current	Inflated	Inflated
Sales value £per sq m									Sales value £per sq m		(10% real growth)	(25% real growth)
£3,444	- 2,692,795	- 1,846,090	- 10,664,393	- 19,775,453	- 30,784,501	- 47,119,713	- 73,052,692	- 110,557,631	£3,444			
£4,198	- 520,740	1,387,281	- 6,284,634	- 14,323,112	- 24,241,693	- 39,537,015	- 63,459,622	- 97,265,987	£4,198			
£4,951	1,718,578	4,696,299	- 1,883,602	- 8,728,700	- 17,556,813	- 31,789,665	- 53,699,908	- 83,743,450	£4,951			
£5,705	4,013,164	8,106,618	2,569,494	- 3,093,294	- 10,729,860	- 23,877,662	- 43,773,548	- 69,990,017	£5,705			
£6,458	6,167,416	11,308,366	6,773,677	2,188,678	- 4,271,219	- 16,294,964	- 34,180,479	- 56,698,375				4
£7,212	8,391,835	14,614,399	11,048,121	7,553,154	2,219,937	- 8,593,016	- 24,420,764	- 43,175,837	£7,212			
£7,965	10,686,422	18,011,787	15,431,117	13,012,279	8,783,514		- 14,510,258	- 29,422,405				
£8,719	12,840,674	21,197,577	19,565,008	18,184,354	15,053,827	6,470,705	- 5,060,897	- 16,220,444				
£9,472	14,994,926	24,383,367	23,696,480	23,332,871	21,260,318	13,740,853	4,279,366	- 3,314,886				
£10,226	17,149,178	27,569,157	27,827,952	28,458,888	27,466,808	20,973,429	13,561,663	9,459,772				
£10,979	19,443,764	30,962,478	32,174,320	33,852,043	33,914,948	28,475,137	23,086,363	22,602,155				
£11,733	21,598,016	34,148,268	36,280,524	38,978,061	40,066,169	35,664,617	32,254,508	35,182,114			· ·	
£12,486	23,752,269	37,334,058	40,386,727	44,068,406	46,217,390	42,788,167	41,359,190	47,739,506				
£13,240	25,906,521	40,519,848	44,492,930	49,158,664	52,368,610	49,909,809	50,463,872	60,184,704	£13,240			I V

Density -									l
units/ha ->	100 uph	150 uph	200 uph	250 uph	300 uph	350 uph	450 uph	625 uph	
Build costs ->	£1554 per sqm	£1554 per sqm	£2087 per sqm	£2227 per sqm	£2584 per sqm	£2871 per sqm	£3261 per sqm	£3409 per sqm	
Sales value									Sales value
psm									psm
£3,444	2,107,205	2,953,910	- 5,864,393	- 14,975,453	- 25,984,501	- 42,319,713	- 68,252,692	- 105,757,631	£3,444
£4,198	4,279,260	6,187,281	- 1,484,634	- 9,523,112	- 19,441,693	- 34,737,015	- 58,659,622	- 92,465,987	£4,198
£4,951	6,518,578	9,496,299	2,916,398	- 3,928,700	- 12,756,813	- 26,989,665	- 48,899,908	- 78,943,450	£4,951
£5,705	8,813,164	12,906,618	7,369,494	1,706,706	- 5,929,860	- 19,077,662	- 38,973,548	- 65,190,017	£5,705
£6,458	10,967,416	16,108,366	11,573,677	6,988,678	528,781	- 11,494,964	- 29,380,479	- 51,898,375	£6,458
£7,212	13,191,835	19,414,399	15,848,121	12,353,154	7,019,937	- 3,793,016	- 19,620,764	- 38,375,837	£7,212
£7,965	15,486,422	22,811,787	20,231,117	17,812,279	13,583,514	3,933,191	- 9,710,258	- 24,622,405	£7,965
£8,719	17,640,674	25,997,577	24,365,008	22,984,354	19,853,827	11,270,705	- 260,897	- 11,420,444	£8,719
£9,472	19,794,926	29,183,367	28,496,480	28,132,871	26,060,318	18,540,853	9,079,366	1,485,114	£9,472
£10,226	21,949,178	32,369,157	32,627,952	33,258,888	32,266,808	25,773,429	18,361,663	14,259,772	£10,226
£10,979	24,243,764	35,762,478	36,974,320	38,652,043	38,714,948	33,275,137	27,886,363	27,402,155	£10,979
£11,733	26,398,016	38,948,268	41,080,524	43,778,061	44,866,169	40,464,617	37,054,508	39,982,114	£11,733
£12,486	28,552,269	42,134,058	45,186,727	48,868,406	51,017,390	47,588,167	46,159,190	52,539,506	£12,486
£13,240	30,706,521	45,319,848	49,292,930	53,958,664	57,168,610	54,709,809	55,263,872	64,984,704	£13,240

Aff Hsg	40%
% SR	60%
% SO	40%
S106 (private)	£1,500 per unit
S106 (affordable)	£1,500 per unit
CSH (% uplift on Private	0%
CSH (% uplift on AH)	0%
Grant	Yes
Developer's profi	17%

RLVs less existing use value	£15,620,000 per hectare	Office
	£6,323,887 per acre	

Density - units/ha ->	100 uph	150 uph	200 uph	250 uph	300 uph	350 uph	450 uph	625 uph		Value ranges			
Build costs->		£1554 per sqm		£2227 per sqm	£2584 per sqm	£2871 per sqm				Current	Inflated	Inflated	
Sales value £per sq m									Sales value £per sq m		(10% real growth)	(25% real growth)	
£3,444	8	8	8	8	8	8	8	8	£3,444	A			
£4,198	8	8	8	8	8	8	8	8	£4,198		A		
£4,951	8	8	8	8	8	8	8	8	£4,951			A	
£5,705	8	8	8	8	8	8	8	8	£5,705				
£6,458	8	8	8	8	8	8	8	8	£6,458			T	
£7,212	8	0	8	8	8	8	8	8	£7,212				
£7,965	8	8	8	8	8	8	8	8	£7,965				
£8,719	8	8	8	8	9	8	8	8	£8,719				
£9,472	8	8	(8)	8	(9)	8	8	8	£9,472				
£10,226	©	8	9	9	(9)	0	8	8	£10,226	V			
£10,979	(8	9	9	(3)	<u>©</u>	(3)	9	£10,979		V		
£11,733	<u>©</u>	8	9	9	(3)	<u> </u>	0	9	£11,733				
£12,486	<u>©</u>	8	(3)	<u>©</u>	8	<u>©</u>	(2)	(3)	£12,486				
£13,240	<u> </u>	8	8	8		8	8	8	£13,240			V	

RLVs less existing use value	£11,620,000 per hectare	Industrial/Storage/Distribution
	£4,704,453 per acre	

Density -									Ì			
units/ha ->	100 uph	150 uph	200 uph	250 uph	300 uph	350 uph	450 uph	625 uph			Value ranges	
Build costs ->	£1554 per sqm	£1554 per sqm	£2087 per sqm	£2227 per sqm	£2584 per sqm	£2871 per sqm	£3261 per sqm	£3409 per sqm		Current	Inflated	Inflated
Sales value per sq m									Sales value per sq m		(10% real growth)	(25% real grow
£3,444	8	8	8	8	8	8	8	8	£3,444	A		
£4,198	8	8	8	8	8	8	8	8	£4,198		A	
£4,951	8	8	8	8	8	8	8	8	£4,951			A
£5,705	8	8	8	8	8	8	8	8	£5,705			
£6,458	8	0	8	8	8	8	8	8	£6,458			1
£7,212	8	0	(0)	8	8	8	8	⊗	£7,212			
£7,965	©	0	0	0	8	8	8	⊗	£7,965			
£8,719	©	0	8	0	8	8	8	⊗	£8,719			
£9,472	©	0	8	9	0	0	8	⊗	£9,472			
£10,226	(3)	0	0	9	©	9	(0	£10,226	V		
£10,979	0	0	(9)	(9)	(0)	(9)	(9)	(0)	£10,979		V	
£11,733	(3)	(0)	(9)	8	(8)	0	(9)	(8)	£11,733			
£12,486	8	(3)	(9)	8	8	8	(8)	8	£12,486			V
C42 240	<u>@</u>	8	<u>(0)</u>	<u>@</u>	<u>@</u>	<u>@</u>	<u>@</u>	3	C42 240			V

RLVs less exis	ting use value			£6,000,000 £2,429,150	per hectare per acre		Car Parking sites etc		
Density -	100 uph	150 uph	200 uph	250 unh	300 uph	350 unh	450 uph	624	

RLVs less exist	ting use value			£6,000,000 £2,429,150	per hectare per acre		Car Parking si	es etc				
Density - units/ha -> Build costs ->	100 uph	150 uph £1554 per sqm	200 uph	250 uph	300 uph	350 uph	450 uph	625 uph		Current	Value ranges Inflated	Inflated
Sales value £per sq m	£1354 per aqrii	£1354 per sqiii	22007 per sqiri	ZZZZI pei sqiii	22304 per sqrri	ZZO/ i pei sqiii	23201 per sqiii		Sales value £per sq m	Current	(10% real growth)	(25% real growth)
£3,444	8	8	8	8	8	8	8	8	£3,444	A		
£4,198	8	8	8	8	8	8	8	8	£4,198		A	
£4,951	8	0	8	8	8	8	8	8	£4,951	1		A
£5,705	8	8	<u> </u>	8	8	8	8	8	£5,705			
£6,458	8	(3)	9	8	8	8	8	8	£6,458			1
£7,212	(3)	8	(6)	9	8	8	8	8	£7,212			
£7,965	©	8	8	8	0	8	8	8	£7,965			
£8,719	©	0	(6)	8	0	8	8	8	£8,719			
£9,472	©	0	(8)	(9)	0	8	(0)	8	£9,472			
£10,226	©	0	0	0	0	0	0	8	£10,226	V		
£10,979	8	8	8	8	0	8	8	8	£10,979		V	
£11,733	8	(0)	8	8	0	8	8	(9)	£11,733			4
£12,486	0	0	0	8	0	8	0	(9)	£12,486			
£13,240	9	0	0	0	0	0	0	(3)	£13,240			V

RLVs less existing use value	£4,000,000 per hectare	Community sites/backlands
	£1,619,433 per acre	

Density - units/ha ->	100 uph	150 uph	200 uph	250 uph	300 uph	350 uph	450 uph	625 uph			Value ranges	
Build costs ->						£2871 per sqm				Current	Inflated	Inflated
Sales value									Sales value		(10% real growth)	(25% real growth)
per sq m									per sq m			
£3,444	8	8	8	8	8	8	8	8	£3,444	A		
£4,198	8	3	8	8	8	8	8	8	£4,198			
£4,951	(3)	3	8	8	8	8	8	8	£4,951			
£5,705	<u> </u>	<u>©</u>	<u>©</u>	8	8	8	8	8	£5,705			I 🔼
£6,458	((0)	G	(3)	8	8	8	8	£6,458			T
£7,212	<u>(0)</u>	(0)	G	<u>()</u>	0	8	8	8	£7,212			
£7,965	8	8	<u>G</u>	8	0	8	8	8	£7,965			
£8,719	8	8	<u>C</u>	8	0	0	8	8	£8,719			
£9,472	8	8	0	8	0	0	8	8	£9,472			
£10,226	©	0	0	8	0	0	8	(9)	£10,226	V		
£10,979	(0	0		0	0	(3)	9	£10,979		V	
£11,733	<u>©</u>	0	9	<u> </u>	0	0	0	9	£11,733			
£12,486	0	0	<u>©</u>	0	0	<u> </u>	9	0	£12,486			
£13,240	(0	<u>G</u>		0	0	0	8	£13,240			V


	_								
MODEL 22 Density -	2								1
units/ha ->	400	150 uph	200 uph	050	300 uph	050	450 uph	005	
units/na ->	100 uph	150 upn	200 upn	250 uph	300 upn	350 uph	450 upn	625 uph	
D. 24	04554	£1554 per sam	00007	00007	00504	00074	00004	00400	
Build costs ->	£1554 per sqm	£1554 per sqm	£2087 per sqm	£2227 per sqm	£2584 per sqm	£2871 per sqm	£3261 per sqm	£3409 per sqm]
Sales value									Sales value
per sm									per sm
£3.444	2.323.660	3.280.166	- 5.353.707	- 14.321.715	- 25.159.510	- 41.315.350	- 66.889.317	- 103.796.097	£3,444
£3,444 £4.198	4,495,716	6.511.732	- 5,353,707	- 14,321,715 - 8.869.375	- 18.616.702	- 41,315,350	- 57.296.248	- 90.504.454	£3,444 £4,198
£4,198 £4.951	6,732,017	9.817.765	3.412.693	- 8,869,375	- 11,931,821	- 25.985.303	- 57,296,248 - 47.536.533	- 90,504,454 - 76,981,917	£4,198 £4,951
£5.705	9.026.603	13.228.084	7.858.581	2.342.208	- 5.104.869	- 18,073,300	- 37.610.174	- 63.228.484	£5,705
£6,458	11,180,855	16,429,832	12.055.548	7.615.046	1,330,759	- 10,490,602	- 28.017.104	- 49.936.841	£6,458
£6,458 £7.212	13,405,275	19,735,861	16,329,993	12,979,522	7.821.915	- 2.802.512	- 18.257.390	- 49,936,841	£6,458 £7,212
£7,212	15,405,275	23.129.182	20.708.184	18,429,502	14.373.965	4.909.821	- 8.365.503	- 22.660.871	£7,212
£8,719	17.854.113	26.314.972	24,839,656	23.601.577	20.632.738	12.233.445	1.083.858	- 9.511.223	£8,719
£9,472	20.008.365	29.500.762	28.971.128	28.740.939	26.839.229	19.503.593	10.405.481	3.394.336	£9.472
£10.226	22,162,618	32.686.551	33.102.600	33.866.956	33.045.721	26.722.263	19.669.115	16.142.793	£10.226
£10,979	24.457.203	36.079.873	37,441,737	39.260.113	39.482.307	34.223.972	29.193.816	29.258.946	£10,979
£11,733	26,611,456	39,265,663	41.547.940	44,377,053	45.633.528	41,401,440	38.343.278	41.838.906	£11,733
£12,486	28,765,708	42.451.453	45,654,143	49,467,311	51.784.749	48,523,080	47,447,961	54,370,038	£12,486
£13.240	30,919,960	45,637,243	49,760,346	54,557,568	57,935,970	55,644,722	56.552.642	66.815.237	£13,240
Private floor area	4 584	6.876	9.168	11.460	13.752	16.044	20.628	28.650	2.0,2.0
RLVs less exist	ing use value			£15.620.000	per hectare		Office		
				£6,323,887	per acre				
		Incl premium t	o landowner	£18,744,000	per hectare				
Density -									
units/ha ->	100 uph	150 uph	200 uph	250 uph	300 uph	350 uph	450 uph	625 uph	
Build costs ->	£1554 per sqm	£1554 per sqm	£2087 per sqm	£2227 per sqm	£2584 per sqm	£2871 per sqm	£3261 per sqm	£3409 per sqm	
Sales value									Sales value
per sq m									per sq m
£3,444	- 16,420,340	- 15,463,834	- 24,097,707	- 33,065,715	- 43,903,510	- 60,059,350	- 85,633,317	- 122,540,097	£3,444

Aff Hsg	40%
% SR	50%
% SO	50%
S106 (private)	£1,500 per unit
S106 (affordable)	£1,500 per unit
CSH (uplift p.u. on PD)	Level 4
CSH (p.u. uplift on AH)	Level 4
Grant	Yes
Developer's profit	17%
CIL (per sqm)*	£250

Density -												
units/ha ->	100 uph	150 uph	200 uph	250 uph	300 uph	350 uph	450 uph	625 uph			Value ranges	
Build costs ->	£1554 per sqm	£1554 per sqm	£2087 per sqm	£2227 per sqm	£2584 per sqm	£2871 per sqm	£3261 per sqm	£3409 per sqm		Current	Inflated	Inflated
Sales value									Sales value		(10% real growth)	(25% real growth)
per sq m									per sq m			
£3,444	- 16,420,340	- 15,463,834	- 24,097,707	- 33,065,715	- 43,903,510	- 60,059,350	- 85,633,317	- 122,540,097	£3,444			
£4,198	- 14,248,284	- 12,232,268	- 19,725,140	- 27,613,375	- 37,360,702	- 52,476,653	- 76,040,248	- 109,248,454	£4,198			
£4,951	- 12,011,983	- 8,926,235	- 15,331,307	- 22,020,265	- 30,675,821	- 44,729,303	- 66,280,533	- 95,725,917	£4,951			
£5,705	- 9,717,397	- 5,515,916	- 10,885,419	- 16,401,792	- 23,848,869	- 36,817,300	- 56,354,174	- 81,972,484	£5,705			
£6,458	- 7,563,145	- 2,314,168	- 6,688,452	- 11,128,954	- 17,413,241	- 29,234,602	- 46,761,104	- 68,680,841	£6,458			
£7,212	- 5,338,725	991,861	- 2,414,007	- 5,764,478	- 10,922,085	- 21,546,512	- 37,001,390	- 55,158,303	£7,212			
£7,965	- 3,044,139	4,385,182	1,964,184	- 314,498	- 4,370,035	- 13,834,179	- 27,109,503	- 41,404,871	£7,965			
£8,719	- 889,887	7,570,972	6,095,656	4,857,577	1,888,738	- 6,510,555	- 17,660,142	- 28,255,223	£8,719			
£9,472	1,264,365	10,756,762	10,227,128	9,996,939	8,095,229	759,593	- 8,338,519	- 15,349,664	£9,472			
£10,226	3,418,618	13,942,551	14,358,600	15,122,956	14,301,721	7,978,263	925,115	- 2,601,207	£10,226	V		
£10,979	5,713,203	17,335,873	18,697,737	20,516,113	20,738,307	15,479,972	10,449,816	10,514,946	£10,979			
£11,733	7,867,456	20,521,663	22,803,940	25,633,053	26,889,528	22,657,440	19,599,278	23,094,906	£11,733			-
£12,486	10,021,708	23,707,453	26,910,143	30,723,311	33,040,749	29,779,080	28,703,961	35,626,038	£12,486			
£13,240	12.175.960	26.893.243	31.016.346	35.813.568	39.191.970	36,900,722	37.808.642	48.071.237	£13,240			V

RLVs less existing use value £11,620,000 per hectare £4,704,453 per acre lncl premium to landowner £1,944,000 per hectare

Density -									
units/ha ->	100 uph	150 uph	200 uph	250 uph	300 uph	350 uph	450 uph	625 uph	
Build costs ->	£1554 per sqm	£1554 per sqm	£2087 per sqm	£2227 per sqm	£2584 per sqm	£2871 per sqm	£3261 per sqm	£3409 per sqm	
Sales value	•		•	•	•	•	•	•	Sales value
per sq m									per sq m
£3,444	- 11,620,340	- 10,663,834	- 19,297,707	- 28,265,715	- 39,103,510	- 55,259,350	- 80,833,317	- 117,740,097	£3,444
£4,198	- 9,448,284	- 7,432,268	- 14,925,140	- 22,813,375	- 32,560,702	- 47,676,653	- 71,240,248	- 104,448,454	£4,198
£4,951	- 7,211,983	- 4,126,235	- 10,531,307	- 17,220,265	- 25,875,821	- 39,929,303	- 61,480,533	- 90,925,917	£4,951
£5,705	- 4,917,397	- 715,916	- 6,085,419	- 11,601,792	- 19,048,869	- 32,017,300	- 51,554,174	- 77,172,484	£5,705
£6,458	- 2,763,145	2,485,832	- 1,888,452	- 6,328,954	- 12,613,241	- 24,434,602	- 41,961,104	- 63,880,841	£6,458
£7,212	- 538,725	5,791,861	2,385,993	- 964,478	- 6,122,085	- 16,746,512	- 32,201,390	- 50,358,303	£7,212
£7,965	1,755,861	9,185,182	6,764,184	4,485,502	429,965	- 9,034,179	- 22,309,503	- 36,604,871	£7,965
£8,719	3,910,113	12,370,972	10,895,656	9,657,577	6,688,738	- 1,710,555	- 12,860,142	- 23,455,223	£8,719
£9,472	6,064,365	15,556,762	15,027,128	14,796,939	12,895,229	5,559,593	- 3,538,519	- 10,549,664	£9,472
£10,226	8,218,618	18,742,551	19,158,600	19,922,956	19,101,721	12,778,263	5,725,115	2,198,793	£10,226
£10,979	10,513,203	22,135,873	23,497,737	25,316,113	25,538,307	20,279,972	15,249,816	15,314,946	£10,979
£11,733	12,667,456	25,321,663	27,603,940	30,433,053	31,689,528	27,457,440	24,399,278	27,894,906	£11,733
£12,486	14,821,708	28,507,453	31,710,143	35,523,311	37,840,749	34,579,080	33,503,961	40,426,038	£12,486
£13,240	16,975,960	31,693,243	35,816,346	40,613,568	43,991,970	41,700,722	42,608,642	52,871,237	£13,240



Density - units/ha ->	100 uph	150 uph	200 uph	250 uph	300 uph	350 uph	450 uph	625 uph			W-1	
											Value ranges	
Build costs ->	£1554 per sqm	£1554 per sqm	£2087 per sqm	£2227 per sqm	£2584 per sqm	£2871 per sqm	£3261 per sqm	£3409 per sqm		Current	Inflated	Inflated
Sales value									Sales value		(10% real growth)	(25% real growth)
per sq m									per sq m			
£3,444	- 4,876,340	- 3,919,834	- 12,553,707	- 21,521,715	- 32,359,510	- 48,515,350	- 74,089,317	- 110,996,097	£3,444	A		
£4,198	- 2,704,284	- 688,268	- 8,181,140	- 16,069,375	- 25,816,702	- 40,932,653	- 64,496,248	- 97,704,454	£4,198			
£4,951	- 467,983	2,617,765	- 3,787,307	- 10,476,265	- 19,131,821	- 33,185,303	- 54,736,533	- 84,181,917	£4,951			
£5,705	1,826,603	6,028,084	658,581	- 4,857,792	- 12,304,869	- 25,273,300	- 44,810,174	- 70,428,484	£5,705			
£6,458	3,980,855	9,229,832	4,855,548	415,046	- 5,869,241	- 17,690,602	- 35,217,104	- 57,136,841	£6,458			4
£7,212	6,205,275	12,535,861	9,129,993	5,779,522	621,915	- 10,002,512	- 25,457,390	- 43,614,303	£7,212			
£7,965	8,499,861	15,929,182	13,508,184	11,229,502	7,173,965	- 2,290,179	- 15,565,503	- 29,860,871	£7,965			
£8,719	10,654,113	19,114,972	17,639,656	16,401,577	13,432,738	5,033,445	- 6,116,142	- 16,711,223	£8,719			
£9,472	12,808,365	22,300,762	21,771,128	21,540,939	19,639,229	12,303,593	3,205,481	- 3,805,664	£9,472			
£10,226	14,962,618	25,486,551	25,902,600	26,666,956	25,845,721	19,522,263	12,469,115	8,942,793	£10,226	V		
£10,979	17,257,203	28,879,873	30,241,737	32,060,113	32,282,307	27,023,972	21,993,816	22,058,946	£10,979			
£11,733	19,411,456	32,065,663	34,347,940	37,177,053	38,433,528	34,201,440	31,143,278	34,638,906	£11,733			
£12,486	21,565,708	35,251,453	38,454,143	42,267,311	44,584,749	41,323,080	40,247,961	47,170,038	£12,486			
£13,240	23,719,960	38,437,243	42,560,346	47,357,568	50,735,970	48,444,722	49,352,642	59,615,237	£13,240			V

RLVs less existing use value £4,000,000 per hectare £1,619,433 per acre £1,619,433 per acre £4,800,000 per hectare

Density -												
units/ha ->	100 uph	150 uph	200 uph	250 uph	300 uph	350 uph	450 uph	625 uph			Value ranges	
Build costs ->	£1554 per sqm	£1554 per sqm	£2087 per sqm	£2227 per sqm	£2584 per sqm	£2871 per sqm	£3261 per sqm	£3409 per sqm		Current	Inflated	Inflated
Sales value									Sales value		(10% real growth)	(25% real growth)
£per sq m									£per sq m			
£3,444	- 2,476,340	- 1,519,834	- 10,153,707	- 19,121,715	- 29,959,510	- 46,115,350	- 71,689,317	- 108,596,097	£3,444			
£4,198	- 304,284	1,711,732	- 5,781,140	- 13,669,375	- 23,416,702	- 38,532,653	- 62,096,248	- 95,304,454	£4,198		1 A	
£4,951	1,932,017	5,017,765	- 1,387,307	- 8,076,265	- 16,731,821	- 30,785,303	- 52,336,533	- 81,781,917	£4,951			A
£5,705	4,226,603	8,428,084	3,058,581	- 2,457,792	- 9,904,869	- 22,873,300	- 42,410,174	- 68,028,484	£5,705			
£6,458	6,380,855	11,629,832	7,255,548	2,815,046	- 3,469,241	- 15,290,602	- 32,817,104	- 54,736,841	£6,458			
£7,212	8,605,275	14,935,861	11,529,993	8,179,522	3,021,915	- 7,602,512	- 23,057,390	- 41,214,303	£7,212			
£7,965	10,899,861	18,329,182	15,908,184	13,629,502	9,573,965	109,821	- 13,165,503	- 27,460,871	£7,965			
£8,719	13,054,113	21,514,972	20,039,656	18,801,577	15,832,738	7,433,445	- 3,716,142	- 14,311,223	£8,719			
£9,472	15,208,365	24,700,762	24,171,128	23,940,939	22,039,229	14,703,593	5,605,481	- 1,405,664	£9,472			
£10,226	17,362,618	27,886,551	28,302,600	29,066,956	28,245,721	21,922,263	14,869,115	11,342,793	£10,226	V		
£10,979	19,657,203	31,279,873	32,641,737	34,460,113	34,682,307	29,423,972	24,393,816	24,458,946	£10,979		V	
£11,733	21,811,456	34,465,663	36,747,940	39,577,053	40,833,528	36,601,440	33,543,278	37,038,906	£11,733			
£12,486	23,965,708	37,651,453	40,854,143	44,667,311	46,984,749	43,723,080	42,647,961	49,570,038	£12,486			
£13,240	26,119,960	40,837,243	44,960,346	49,757,568	53,135,970	50,844,722	51,752,642	62,015,237	£13,240			V

Density -									
units/ha ->	100 uph	150 uph	200 uph	250 uph	300 uph	350 uph	450 uph	625 uph	
Build costs ->	£1554 per sqm	£1554 per sqm	£2087 per sqm	£2227 per sqm	£2584 per sqm	£2871 per sqm	£3261 per sqm	£3409 per sqm	
Sales value									Sales value
psm									psm
£3,444	2,323,660	3,280,166	- 5,353,707	- 14,321,715	- 25,159,510	- 41,315,350	- 66,889,317	- 103,796,097	£3,444
£4,198	4,495,716	6,511,732	- 981,140	- 8,869,375	- 18,616,702	- 33,732,653	- 57,296,248	- 90,504,454	£4,198
£4,951	6,732,017	9,817,765	3,412,693	- 3,276,265	- 11,931,821	- 25,985,303	- 47,536,533	- 76,981,917	£4,951
£5,705	9,026,603	13,228,084	7,858,581	2,342,208	- 5,104,869	- 18,073,300	- 37,610,174	- 63,228,484	£5,705
£6,458	11,180,855	16,429,832	12,055,548	7,615,046	1,330,759	- 10,490,602	- 28,017,104	- 49,936,841	£6,458
£7,212	13,405,275	19,735,861	16,329,993	12,979,522	7,821,915	- 2,802,512	- 18,257,390	- 36,414,303	£7,212
£7,965	15,699,861	23,129,182	20,708,184	18,429,502	14,373,965	4,909,821	- 8,365,503	- 22,660,871	£7,965
£8,719	17,854,113	26,314,972	24,839,656	23,601,577	20,632,738	12,233,445	1,083,858	- 9,511,223	£8,719
£9,472	20,008,365	29,500,762	28,971,128	28,740,939	26,839,229	19,503,593	10,405,481	3,394,336	£9,472
£10,226	22,162,618	32,686,551	33,102,600	33,866,956	33,045,721	26,722,263	19,669,115	16,142,793	£10,226
£10,979	24,457,203	36,079,873	37,441,737	39,260,113	39,482,307	34,223,972	29,193,816	29,258,946	£10,979
£11,733	26,611,456	39,265,663	41,547,940	44,377,053	45,633,528	41,401,440	38,343,278	41,838,906	£11,733
£12,486	28,765,708	42,451,453	45,654,143	49,467,311	51,784,749	48,523,080	47,447,961	54,370,038	£12,486
£13.240	30.919.960	45.637.243	49.760.346	54.557.568	57.935.970	55.644.722	56.552.642	66.815.237	£13.240

Aff Hsq	40%
% SR	50%
% SO	50%
S106 (private)	£1,500 per unit
S106 (affordable)	£1,500 per unit
CSH (% uplift on Private	
CSH (% uplift on AH)	0%
Grant	Yes
Developer's profi	17%
	il .

RLVs less existing use value	£15,620,000 per hectare £6.323.887 per acre	Office
	EdjoEdjoor per dore	

Density - units/ha ->	100 uph	150 uph	200 uph	250 uph	300 uph	350 uph	450 uph	625 uph			Value ranges	
Build costs->	£1554 per sqm	£1554 per sqm	£2087 per sqm	£2227 per sqm	£2584 per sqm	£2871 per sqm	£3261 per sqm	£3409 per sqm		Current	Inflated	Inflated
Sales value £per sq m									Sales value £per sq m		(10% real growth)	(25% real growth)
£3,444	8	8	8	8	8	8	8	8	£3,444	A		
£4,198	8	8	<u>®</u>	8	8	8	8	8	£4,198		A	
£4,951	8	8	<u>®</u>	8	8	8	8	8	£4,951			<u> </u>
£5,705	8	8	<u>®</u>	8	8	8	8	8	£5,705			
£6,458	8	8	®	8	8	8	8	8	£6,458			_
£7,212	8	8	®	8	8	8	8	8	£7,212			
£7,965	8	8	<u>©</u>	8	8	8	8	8	£7,965			
£8,719	8	8	<u>©</u>	8	8	8	8	8	£8,719			
£9,472	©	(3)	0	8	8	8	8	8	£9,472			
£10,226	(3)	(3)	0	9	0	0	(3)	8	£10,226	V		
£10,979	<u>©</u>	<u>©</u>	0	8	8	<u>©</u>	<u>©</u>	8	£10,979		V	
£11,733	(2)	(3)	0	(8)	(3)	(9)	(8)	(8)	£11,733			_
£12,486	(2)	(8)	0	8	0	0	(8)	0	£12,486			
£13,240	0	9	0	(8)		<u>O</u>	9	0	£13,240			V

RLVs less existing use value	£11,620,000 per hectare	Industrial/Storage/Distribution
	£4,704,453 per acre	

Density -													
units/ha ->	100 uph	150 uph	200 uph	250 uph	300 uph	350 uph	450 uph	625 uph			Value ranges		
Build costs ->	£1554 per sqm	£1554 per sqm	£2087 per sqm	£2227 per sqm	£2584 per sqm	£2871 per sqm	£3261 per sqm	£3409 per sqm		Current	Inflated	Inflated	
Sales value									Sales value		(10% real growth)	(25% real gro	owth)
per sq m									per sq m				
£3,444	8	8	8	8	8	8	8	8	£3,444	A			
£4,198	8	8	8	8	8	8	8	8	£4,198		A		
£4,951	8	8	8	8	8	8	8	8	£4,951				
£5,705	8	8	8	8	8	8	8	8	£5,705				
£6,458	8	8	8	8	8	8	8	8	£6,458				
£7,212	8	8	<u>©</u>	8	8	8	8	8	£7,212				
£7,965	8	8	<u>©</u>	8	<u> </u>	8	8	8	£7,965				
£8,719	8	8	<u>©</u>	8	©	8	8	8	£8,719				
£9,472	8	8	<u> </u>	3	0	©	8	8	£9,472				
£10,226	8	8	<u> </u>	8	0	8	<u> </u>	<u> </u>	£10,226	V			
£10,979	8	8	<u> </u>	8	8	8	<u> </u>	<u> </u>	£10,979		V		
£11,733	<u>(8)</u>	8	(9)	9	0	9	(9)	(9)	£11,733				
£12,486	8	8	<u>©</u>	8	<u> </u>	8	8	<u>©</u>	£12,486				
£13,240	(2)	<u>@</u>	<u>©</u>	<u>@</u>	<u>©</u>	<u>@</u>	<u>©</u>	<u>©</u>	£13,240			I ▼	

RLVs less existing use value	£6,000,000 per hectare £2,429,150 per acre	Car Parking sites etc

TEVO ICOS CAIGO				£2,429,150	per acre		our running on					
Density - units/ha ->	100 uph	150 uph	200 uph	250 uph	300 uph	350 uph	450 uph	625 uph			Value ranges	
Build costs ->	£1554 per sqm	£1554 per sqm	£2087 per sqm	£2227 per sqm	£2584 per sqm	£2871 per sqm	£3261 per sqm		, I	Current	Inflated (10% real growth)	Inflated (25% real growth)
Sales value £per sq m									Sales value £per sq m		, , ,	(20701200 granus)
£3,444	8	8	8	8	8	8	8	8	£3,444	<u> </u>		
£4,198	8	8	8	8	8	8	8	8	£4,198		A	
£4,951	8	8	8	8	8	8	8	8	£4,951			A
£5,705	0	0	0	8	8	8	8	8	£5,705			
£6,458	0	0	0	0	8	8	8	8	£6,458			T
£7,212	0	0	0	0	0	8	8	8	£7,212			
£7,965	9	9	9	9	0	8	8	8	£7,965			
£8,719	8	9	8	9	0	8	8	8	£8,719			
£9,472	8	8	8	8	8	<u>(9)</u>	8	8	£9,472			
£10,226	8	8	8	8	8	<u>(9)</u>	8	8	£10,226	V		
£10,979	8	8	8	8	<u>(0)</u>	(0)	<u>©</u>	8	£10,979		V	
£11,733	0	8	(6)	8	0	(0)	<u>©</u>	0	£11,733			_
£12,486	<u> </u>	9	9	9	<u> </u>	<u>©</u>	(3)	(6)	£12,486			
£13,240	(3)	8	8	8	6	8	(3)	(3)	£13,240			V

RLVs less existing use value	£4,000,000 per hectare	Community sites/backlands
	£1,619,433 per acre	

Density - units/ha ->	100 uph	150 uph	200 uph	250 uph	300 uph	350 uph	450 uph	625 uph			Value ranges	
Build costs ->						£2871 per sqm				Current	Inflated	Inflated
Sales value									Sales value		(10% real growth)	(25% real growth)
per sq m									per sq m			
£3,444	8	8	8	8	8	8	8	8	£3,444			
£4,198	8	©	8	8	8	8	8	8	£4,198		A	
£4,951	(3)	(3)	8	8	8	8	8	8	£4,951			A
£5,705	<u>©</u>	8	(3)	8	8	8	8	8	£5,705			
£6,458	<u>©</u>	8	(3)	9	8	8	8	8	£6,458			
£7,212	<u> </u>	<u>©</u>	<u>©</u>	(3)	<u> </u>	8	8	8	£7,212			
£7,965	8	8	8	8	0	0	8	8	£7,965			
£8,719	8	8	8	8	0	0	8	8	£8,719			
£9,472	(3)	<u>©</u>	9	8	<u> </u>	<u> </u>	<u>©</u>	8	£9,472			
£10,226	©	8	0	8	0	0	(3)	0	£10,226	V		
£10,979	(8	9	<u>(9)</u>	0	0	(3)	(£10,979		V	
£11,733	<u>©</u>	8	9	<u> </u>	0	0	0	8	£11,733			-
£12,486	<u>©</u>	8	(3)	9	8	8	3	(3)	£12,486			
£13,240	(0	0	(3)	0	0	(8)	0	£13,240	·		V

64.198 3.825.572 5.511.701 2.387.483 -10,655.899 20.797.001 38.307.518 -60,640.454 95.209.425 54.951 5.987.108 8.707.742 1.872.649 5.5827.54 1.435.374 2.88.013 33.93 5.123.501 5.125.502 5.275.654 2.124.168 41,665.925 68,919.333 2.823.74 2.88.013 3.305.542 3.241.9589 5.215.654 2.212.14.168 41,665.925 68,919.333 2.823.74 2.88.012.354 3.241.9589 5.6108.111 5.225.74 3.241.9589 5.209.425 3.241.9589 5.6108.111 5.27212 3.241.9589 5.6108.111 3.205.74 3.241.9589 5.6108.111 3.241.9589 5.6108.111 3.241.9589 5.6108.111 3.241.9589 5.6108.111 3.241.9589 5.6108.111 3.241.9589 5.6108.111 3.241.9589 5.6108.111 3.241.9589 5.6108.111 3.241.9589 5.6108.111 3.241.9589 5.6108.111 3.241.9589 5.6108.111 3.241.9589 5.6108.111 3.241.9589 5.6108.111 3.241.9589 5.6108.111 3.241.9589 <	
Build costs >> E1554 per sqm E1554 per sqm E2087 per sqm E2227 per sqm E2584 per sqm E2871 per sqm E3261 per sqm E3409 per sqm	£3,444
Sales value per sm Sales : Sal	£3,444
persm E3.444	£3,444
\$\begin{array}{cccccccccccccccccccccccccccccccccccc	£3,444
64.198 3.825.372 5.51.701 2.2887.483 -10.655.989 20.797.001 38.307.518 -60.644.54 95.209.425 54.951 5.987.108 8.707.742 1.872.649 5.288.754 1.883.734 2.88.043 93.574 2.88.043 93.574 2.88.043 93.574 2.88.043 93.574 2.88.023 93.574 2.88.023 93.574 2.88.023 93.574 2.88.023 93.574 2.88.023 93.574 2.88.023 93.574 2.88.023 93.574 2.88.023 93.574 2.88.023 93.574 2.88.023 93.574 2.88.023 93.574 2.88.023 93.574 2.88.023 93.574 2.88.023 93.574 2.88.023 93.574 2.88.023 93.574 2.88.023 93.574 2.88.023 93.574 2.88.023 93.574 2.88.023 93.574 2.88.023 93.574 2.88.023 93.574 2.88.023 93.574 2.88.023 93.574 2.88.023 93.574 2.88.023 93.574 2.88.023 93.574 2.88.023 93.574 <td< td=""><td></td></td<>	
64.198 3.825.372 5.51.701 2.2887.483 -10.655.989 20.797.001 38.307.518 -60.644.54 95.209.425 54.951 5.987.108 8.707.742 1.872.649 5.288.754 1.883.734 2.88.043 93.574 2.88.043 93.574 2.88.043 93.574 2.88.043 93.574 2.88.023 93.574 2.88.023 93.574 2.88.023 93.574 2.88.023 93.574 2.88.023 93.574 2.88.023 93.574 2.88.023 93.574 2.88.023 93.574 2.88.023 93.574 2.88.023 93.574 2.88.023 93.574 2.88.023 93.574 2.88.023 93.574 2.88.023 93.574 2.88.023 93.574 2.88.023 93.574 2.88.023 93.574 2.88.023 93.574 2.88.023 93.574 2.88.023 93.574 2.88.023 93.574 2.88.023 93.574 2.88.023 93.574 2.88.023 93.574 2.88.023 93.574 2.88.023 93.574 2.88.023 93.574 2.88.023 93.574 <td< td=""><td></td></td<>	
E4.951 5.987,108 8.707,742 1.872,649 5.283,754 1-4,353,743 28,840,193 51,233,501 8.2175,654 E5,706 8.199,600 1.1994,796 1.678,324 20,823 7,773,548 21,214,66 41,665,235 1.68,919,333 E6,458 10,275,994 15,090,818 10,225,479 5,311,795 1,515,424 13,905,542 32,419,593 56,108,111 F7,212 21,243,012 13,267,556 13,848,043 10,409,924 4,765,03 6,443,262 2,911,259 56,108,111 F3,965 14,631,862 21,547,765 18,888,617 15,773,218 11,120,100 1,042,442 13,445,063 2,9818,000 F8,719 16,708,050 24,618,040 22,686,654 20,785,831 11,710,256 13,770,226 1,397,022 4,208,836 29,818,000	£4 198
E5.706 8.199.00 11.994.706 6.178.324 208.823 7.773.548 2.12.14.166 41.865.925 68.919.333 E6.458 10.275.994 15.080.818 10.225.479 5.311.795 1.515.424 13.905.542 32.419.583 5.610.8111 E7.212 12.430.012 12.627.355 14.364.043 10.490.924 4.765.203 6.443.362 2.2012.638 43.074.338 E7.965 14.651.662 21.547.765 18.588.617 15.773.218 11.120.100 1.042.442 13.445.063 29.818.020 E8.719 16.708.050 24.618.008 22.586.654 20.778.351 17.167.225 8.139.702 4.296.853 29.818.020	
66.458 10.275.994 15.980.818 10.225.479 5.311.795 1.515.424 13.905.542 32.2419.593 56.108.111 67.212 12.420.012 13.267.355 1.384.043 10.409.924 4.765.03 6.443.262 2.2012.939 3.074.339 67.966 14.631.862 21.547.765 18.588.617 15.773.218 11.120.100 1.042.442 13.445.063 2.9816.200 28.719 16.708.050 24.618.040 22.586.654 20.775.85.81 17.17.025 8.137.92 4.469.083 2.9816.200	£4,951
E7.212 12.420.012 18.267.355 14.384.031 10.409.024 4.765.203 - 6.443.262 23.012.839 43.074.339 E7.965 14.8631.662 21.547.765 18.588.617 15.773.218 11.120.100 1.042.442 1.445.083 29.818.020 E8.719 16.708.050 24.618.000 22.586.654 20.758.351 17.167.225 8.139.72 4.296.835 17.00.594	£5,705
£7,965 14,631,662 21,547,765 18,588,617 15,773,218 11,120,100 1,042,442 - 13,445,063 - 29,818,020 £8,719 16,708,050 24,618,406 22,586,654 20,758,351 17,167,225 8,139,702 - 4,296,885 - 17,010,594	£6,458
£8,719 16,708,050 24,618,406 22,586,654 20,758,351 17,167,225 8,139,702 - 4,296,885 - 17,010,594	£7,212
	£7,965
£9.472 18.784.437 27.689.047 26.568.796 25.741.286 23.174.524 15.160.917 4.761.483 4.492.948	£8,719
	£9,472
£10,226 20,860,825 30,759,687 30,550,937 30,682,026 29,156,684 22,168,289 13,744,500 7,900,709 £	£10,226
£10,979 23,072,474 34,030,359 34,740,606 35,880,249 35,398,641 29,401,483 22,944,476 20,600,399 £	£10,979
£11,733 25,148,862 37,101,000 38,711,574 40,820,988 41,329,268 36,331,102 31,816,665 32,774,155 £	£11,733
£12,486 27,225,250 40,171,641 42,669,360 45,747,880 47,258,156 43,236,063 40,612,668 44,899,418 £	£12,486
£13,240 29,301,637 43,242,281 46,627,146 50,654,152 53,187,044 50,100,295 49,388,266 56,953,954 £	£13,240
Private floor area 4,584 6,876 9,168 11,460 13,752 16,044 20,628 28,650	
RLVs less existing use value £15,620,000 per hectare Cffice £6,223,887 per acre £6,223,887 per acre	


Aff Hsg	40%
% SR	60%
% SO	40%
S106 (private)	£1,500 per unit
S106 (affordable)	£1,500 per unit
CSH (uplift p.u. on PD)	Level 4
CSH (p.u. uplift on AH)	Level 4
Grant	Yes
Developer's profit	20%
CIL (per sqm)*	£250

RLVs less existing use value		£15,620,000 per hectare	Office
		£6,323,887 per acre	
	Incl premium to landowner	£18.744.000 per hectare	

Density -		1	l .					l	l	1					
units/ha ->	100 uph	150 uph	200 uph	250 uph	300 uph	350 uph	450 uph	625 uph				Value ra	nges		
Build costs ->	£1554 per sqm	£1554 per sqm	£2087 per sqm	£2227 per sqm	£2584 per sqm	£2871 per sqm	£3261 per sqm	£3409 per sqm		Curren	t	Inflat	ed	Infla	ted
Sales value									Sales value			(10% real	growth)	(25% rea	growth
per sq m									per sq m						
£3,444	- 17,012,176	- 16,348,800	- 25,361,785	- 34,655,227	- 45,847,322	- 62,360,143	- 88,630,786	- 126,764,647	£3,444						
£4,198	- 14,918,628	- 13,232,299	- 21,131,493	- 29,399,959	- 39,541,001	- 55,051,518	- 79,384,454	- 113,953,425	£4,198			/			
£4,951	- 12,756,892	- 10,036,258	- 16,871,351	- 24,007,754	- 33,097,743	- 47,584,193	- 69,977,501	- 100,919,654	£4,951					/	
£5,705	- 10,544,394	- 6,749,204	- 12,565,676	- 18,535,177	- 26,517,548	- 39,958,166	- 60,409,925	- 87,663,333	£5,705					/	
£6,458	- 8,468,006	- 3,663,182	- 8,508,521	- 13,432,205	- 20,259,424	- 32,649,542	- 51,163,593	- 74,852,111	£6,458					4	_
£7,212	- 6,323,988	- 476,645	- 4,379,957	- 8,253,076	- 13,978,797	- 25,187,262	- 41,756,639	- 61,818,339	£7,212						
£7,965	- 4,112,338	2,803,765	- 155,383	- 2,970,782	- 7,623,900	- 17,701,558	- 32,189,063	- 48,562,020	£7,965						
£8,719	- 2,035,950	5,874,406	3,842,654	2,014,351	- 1,576,775	- 10,604,298	- 23,040,885	- 35,754,594	£8,719						
£9,472	40,437	8,945,047	7,824,796	6,997,286	4,430,524	- 3,583,083	- 13,982,517	- 23,236,948	£9,472						
£10,226	2,116,825	12,015,687	11,806,937	11,938,026	10,412,684	3,424,289	- 4,999,500	- 10,843,291	£10,226			T .	7		
£10,979	4,328,474	15,286,359	15,996,606	17,136,249	16,654,641	10,657,483	4,200,476	1,856,399	£10,979			l (
£11,733	6,404,862	18,357,000	19,967,574	22,076,988	22,585,268	17,587,102	13,072,665	14,030,155	£11,733					-	5
£12,486	8,481,250	21,427,641	23,925,360	27,003,880	28,514,156	24,492,063	21,868,668	26,155,418	£12,486						_
£13.240	10.557.637	24.498.281	27.883.146	31.910.152	34,443,044	31.356.295	30.644.266	38.209.954	£13,240					1	

£11,620,000 per hectare £4,704,453 per acre Incl premium to landowner £13,944,000 per hectare Industrial/Storage/Distribution RLVs less existing use value

Density -									1
units/ha ->	100 uph	150 uph	200 uph	250 uph	300 uph	350 uph	450 uph	625 uph	
Build costs ->	£1554 per sqm	£1554 per sqm	£2087 per sqm	£2227 per sqm	£2584 per sqm	£2871 per sqm	£3261 per sqm	£3409 per sqm	1
Sales value					•				Sales value
per sq m									per sq m
£3,444	- 12,212,176	- 11,548,800	- 20,561,785	- 29,855,227	- 41,047,322	- 57,560,143	- 83,830,786	- 121,964,647	£3,444
£4,198	- 10,118,628	- 8,432,299	- 16,331,493	- 24,599,959	- 34,741,001	- 50,251,518	- 74,584,454	- 109,153,425	£4,198
£4,951	- 7,956,892	- 5,236,258	- 12,071,351	- 19,207,754	- 28,297,743	- 42,784,193	- 65,177,501	- 96,119,654	£4,951
£5,705	- 5,744,394	- 1,949,204	- 7,765,676	- 13,735,177	- 21,717,548	- 35,158,166	- 55,609,925	- 82,863,333	£5,705
£6,458	- 3,668,006	1,136,818	- 3,708,521	- 8,632,205	- 15,459,424	- 27,849,542	- 46,363,593	- 70,052,111	£6,458
£7,212	- 1,523,988	4,323,355	420,043	- 3,453,076	- 9,178,797	- 20,387,262	- 36,956,639	- 57,018,339	£7,212
£7,965	687,662	7,603,765	4,644,617	1,829,218	- 2,823,900	- 12,901,558	- 27,389,063	- 43,762,020	£7,965
£8,719	2,764,050	10,674,406	8,642,654	6,814,351	3,223,225	- 5,804,298	- 18,240,885	- 30,954,594	£8,719
£9,472	4,840,437	13,745,047	12,624,796	11,797,286	9,230,524	1,216,917	- 9,182,517	- 18,436,948	£9,472
£10,226	6,916,825	16,815,687	16,606,937	16,738,026	15,212,684	8,224,289	- 199,500	- 6,043,291	£10,226
£10,979	9,128,474	20,086,359	20,796,606	21,936,249	21,454,641	15,457,483	9,000,476	6,656,399	£10,979
£11,733	11,204,862	23,157,000	24,767,574	26,876,988	27,385,268	22,387,102	17,872,665	18,830,155	£11,733
£12,486	13,281,250	26,227,641	28,725,360	31,803,880	33,314,156	29,292,063	26,668,668	30,955,418	£12,486
£13,240	15,357,637	29,298,281	32,683,146	36,710,152	39,243,044	36,156,295	35,444,266	43,009,954	£13,240



£6,000,000 per hectare £2,429,150 per acre lncl premium to landowner £7,200,000 per hectare Car Parking sites etc RLVs less existing use value

Density -												
units/ha ->	100 uph	150 uph	200 uph	250 uph	300 uph	350 uph	450 uph	625 uph			Value ranges	
Build costs ->	£1554 per sqm	£1554 per sqm	£2087 per sqm	£2227 per sqm	£2584 per sqm	£2871 per sqm	£3261 per sqm	£3409 per sqm		Current	Inflated	Inflated
Sales value									Sales value		(10% real growth)	(25% real growth)
per sq m									per sq m			
£3,444	- 5,468,176	- 4,804,800	- 13,817,785	- 23,111,227	- 34,303,322	- 50,816,143	- 77,086,786	- 115,220,647	£3,444			
£4,198	- 3,374,628	- 1,688,299	- 9,587,493	- 17,855,959	- 27,997,001	- 43,507,518	- 67,840,454	- 102,409,425	£4,198			
£4,951	- 1,212,892	1,507,742	- 5,327,351	- 12,463,754	- 21,553,743	- 36,040,193	- 58,433,501	- 89,375,654	£4,951			
£5,705	999,606	4,794,796	- 1,021,676	- 6,991,177	- 14,973,548	- 28,414,166	- 48,865,925	- 76,119,333	£5,705			
£6,458	3,075,994	7,880,818	3,035,479	- 1,888,205	- 8,715,424	- 21,105,542	- 39,619,593	- 63,308,111	£6,458			4
£7,212	5,220,012	11,067,355	7,164,043	3,290,924	- 2,434,797	- 13,643,262	- 30,212,639	- 50,274,339	£7,212			
£7,965	7,431,662	14,347,765	11,388,617	8,573,218	3,920,100	- 6,157,558	- 20,645,063	- 37,018,020	£7,965			
£8,719	9,508,050	17,418,406	15,386,654	13,558,351	9,967,225	939,702	- 11,496,885	- 24,210,594	£8,719			
£9,472	11,584,437	20,489,047	19,368,796	18,541,286	15,974,524	7,960,917	- 2,438,517	- 11,692,948	£9,472			
£10,226	13,660,825	23,559,687	23,350,937	23,482,026	21,956,684	14,968,289	6,544,500	700,709	£10,226	V		
£10,979	15,872,474	26,830,359	27,540,606	28,680,249	28,198,641	22,201,483	15,744,476	13,400,399	£10,979			
£11,733	17,948,862	29,901,000	31,511,574	33,620,988	34,129,268	29,131,102	24,616,665	25,574,155	£11,733			
£12,486	20,025,250	32,971,641	35,469,360	38,547,880	40,058,156	36,036,063	33,412,668	37,699,418	£12,486			
£13,240	22,101,637	36,042,281	39,427,146	43,454,152	45,987,044	42,900,295	42,188,266	49,753,954	£13,240			V

£4,000,000 per hectare £1,619,433 per acre Incl premium to landowner £4,800,000 per hectare RLVs less existing use value Community sites/backlands

Density - units/ha ->	100 uph	150 uph	000	250 uph	000	050	450 uph	005				
			200 uph		300 uph	350 uph		625 uph			Value ranges	
Build costs ->	£1554 per sqm	£1554 per sqm	£2087 per sqm	£2227 per sqm	£2584 per sqm	£2871 per sqm	£3261 per sqm	£3409 per sqm		Current	Inflated	Inflated
Sales value									Sales value		(10% real growth)	(25% real growth)
£per sq m									£per sq m			
£3,444	- 3,068,176	- 2,404,800	- 11,417,785	- 20,711,227	- 31,903,322	- 48,416,143	- 74,686,786	- 112,820,647	£3,444			
£4,198	- 974,628	711,701	- 7,187,493	- 15,455,959	- 25,597,001	- 41,107,518	- 65,440,454	- 100,009,425	£4,198			
£4,951	1,187,108	3,907,742	- 2,927,351	- 10,063,754	- 19,153,743	- 33,640,193	- 56,033,501	- 86,975,654	£4,951			A
£5,705	3,399,606	7,194,796	1,378,324	- 4,591,177	- 12,573,548	- 26,014,166	- 46,465,925	- 73,719,333	£5,705			
£6,458	5,475,994	10,280,818	5,435,479	511,795	- 6,315,424	- 18,705,542	- 37,219,593	- 60,908,111	£6,458			1 1
£7,212	7,620,012	13,467,355	9,564,043	5,690,924	- 34,797	- 11,243,262	- 27,812,639	- 47,874,339	£7,212			
£7,965	9,831,662	16,747,765	13,788,617	10,973,218	6,320,100	- 3,757,558	- 18,245,063	- 34,618,020	£7,965			
£8,719	11,908,050	19,818,406	17,786,654	15,958,351	12,367,225	3,339,702	- 9,096,885	- 21,810,594	£8,719			
£9,472	13,984,437	22,889,047	21,768,796	20,941,286	18,374,524	10,360,917	- 38,517	- 9,292,948	£9,472			
£10,226	16,060,825	25,959,687	25,750,937	25,882,026	24,356,684	17,368,289	8,944,500	3,100,709	£10,226	V		
£10,979	18,272,474	29,230,359	29,940,606	31,080,249	30,598,641	24,601,483	18,144,476	15,800,399	£10,979			
£11,733	20,348,862	32,301,000	33,911,574	36,020,988	36,529,268	31,531,102	27,016,665	27,974,155	£11,733			
£12,486	22,425,250	35,371,641	37,869,360	40,947,880	42,458,156	38,436,063	35,812,668	40,099,418	£12,486			
£13,240	24,501,637	38,442,281	41,827,146	45,854,152	48,387,044	45,300,295	44,588,266	52,153,954	£13,240			V

ODEL									
Density -									1
units/ha ->	100 uph	150 uph	200 uph	250 uph	300 uph	350 uph	450 uph	625 uph	
Build costs ->	£1554 per sqm	£1554 per sqm	£2087 per sqm	£2227 per sqm	£2584 per sqm	£2871 per sqm	£3261 per sqm	£3409 per sqm	
Sales value									Sales value
psm									psm
£3,444	1,731,824	2,395,200	- 6,617,785	- 15,911,227	- 27,103,322	- 43,616,143	- 69,886,786	- 108,020,647	£3,444
£4,198	3,825,372	5,511,701	- 2,387,493	- 10,655,959	- 20,797,001	- 36,307,518	- 60,640,454	- 95,209,425	£4,198
£4,951	5,987,108	8,707,742	1,872,649	- 5,263,754	- 14,353,743	- 28,840,193	- 51,233,501	- 82,175,654	£4,951
£5,705	8,199,606	11,994,796	6,178,324	208,823	- 7,773,548	- 21,214,166	- 41,665,925	- 68,919,333	£5,705
£6,458	10,275,994	15,080,818	10,235,479	5,311,795	- 1,515,424	- 13,905,542	- 32,419,593	- 56,108,111	£6,458
£7,212	12,420,012		14,364,043	10,490,924	4,765,203	- 6,443,262	- 23,012,639	- 43,074,339	£7,212
£7,965	14,631,662	21,547,765	18,588,617	15,773,218	11,120,100	1,042,442	- 13,445,063	- 29,818,020	£7,965
£8,719	16,708,050	24,618,406	22,586,654	20,758,351	17,167,225	8,139,702	- 4,296,885	- 17,010,594	£8,719
£9,472	18,784,437	27,689,047	26,568,796	25,741,286	23,174,524	15,160,917	4,761,483	- 4,492,948	£9,472
£10,226	20,860,825	30,759,687	30,550,937	30,682,026	29,156,684	22,168,289	13,744,500	7,900,709	£10,226
£10,979	23,072,474	34,030,359	34,740,606	35,880,249	35,398,641	29,401,483	22,944,476	20,600,399	£10,979
£11,733	25,148,862	37,101,000	38,711,574	40,820,988	41,329,268	36,331,102	31,816,665	32,774,155	£11,733
£12,486	27,225,250	40,171,641	42,669,360	45,747,880	47,258,156	43,236,063	40,612,668	44,899,418	£12,486
£13,240	29,301,637	43,242,281	46,627,146	50,654,152	53,187,044	50,100,295	49,388,266	56,953,954	£13,240

Aff Hsq	40%
% SR	60%
% SO	40%
S106 (private)	£1,500 per unit
S106 (affordable)	£1,500 per unit
CSH (% uplift on Private	
CSH (% uplift on AH)	0%
Grant	Yes
Developer's profi	20%

RLVs less existing use value	£15,620,000 per hectare	Office

Density - units/ha ->	100 uph	150 uph	200 uph	250 uph	300 uph	350 uph	450 uph	625 uph			Value ranges	
Build costs->	£1554 per sqm	£1554 per sqm	£2087 per sqm	£2227 per sqm	£2584 per sqm	£2871 per sqm	£3261 per sqm	£3409 per sqm		Current	Inflated	Inflated
Sales value £per sq m									Sales value £per sq m		(10% real growth)	(25% real growth)
£3,444	8	8	8	8	8	8	8	8	£3,444	A		
£4,198	8	8	8	8	8	8	8	8	£4,198		A	
£4,951	8	8	8	8	8	8	8	8	£4,951			<u> </u>
£5,705	8	8	8	8	8	8	8	8	£5,705			
£6,458	8	8	8	8	8	8	8	8	£6,458			_
£7,212	8	8	8	8	8	8	8	8	£7,212			
£7,965	8	8	8	8	8	8	8	8	£7,965			
£8,719	8	8	8	8	8	8	8	8	£8,719			
£9,472	©	(3)	(8)	8	8	8	8	8	£9,472			
£10,226	(3)	(3)	9	9	0	9	8	8	£10,226	V		
£10,979	<u>©</u>	<u>©</u>	8	8	8	0	<u>©</u>	8	£10,979		V	
£11,733	0	(9)	0	(6)	8	(9)	(9)	0)	£11,733			-
£12,486	(2)	(8)	0	8	0	(9)	(8)	0	£12,486			
£13,240	0	9	0	(8)	0	0	9	0	£13,240			V

RLVs less existing use value	£11,620,000 per hectare	Industrial/Storage/Distribution
	£4,704,453 per acre	

Density -													
units/ha ->	100 uph	150 uph	200 uph	250 uph	300 uph	350 uph	450 uph	625 uph			Value ranges		
Build costs ->	£1554 per sqm	£1554 per sqm	£2087 per sqm	£2227 per sqm	£2584 per sqm	£2871 per sqm	£3261 per sqm	£3409 per sqm		Current	Inflated	Inflate	
Sales value									Sales value		(10% real growth)	(25% real g	rowth)
per sq m									per sq m				
£3,444	8	8	8	8	8	8	8	8	£3,444	A			
£4,198	8	8	8	8	8	8	8	8	£4,198		A		
£4,951	8	8	8	8	8	8	8	8	£4,951				
£5,705	8	8	8	8	8	8	8	8	£5,705				
£6,458	8	8	8	8	8	8	8	8	£6,458				•
£7,212	8	8	8	8	8	8	8	8	£7,212				
£7,965	8	8	8	©	8	8	8	8	£7,965				
£8,719	8	3	8	©	©	8	8	8	£8,719				
£9,472	8	3	©	9	0	8	8	8	£9,472				
£10,226	8	3	©	9	0	8	8	8	£10,226	V			
£10,979	8	8	©	8	8	8	<u> </u>	<u> </u>	£10,979		V		
£11,733	8	9	(9)	9	0	9	(9)	(9)	£11,733				
£12,486	8	0	8	8	0	9	(3)	(8)	£12,486				
£13,240	(2)	(9)	<u> </u>	(2)	<u>©</u>	0	<u>©</u>	<u>©</u>	£13,240			▼	

RLVs less existing use value	£6,000,000 per hectare	Car Parking sites etc
	£2,429,150 per acre	

units/ha ->	100 uph	150 uph	200 uph	250 uph	300 uph	350 uph	450 uph	625 uph			Value ranges	
Build costs ->	£1554 per sqm	£1554 per sqm	£2087 per sqm	£2227 per sqm	£2584 per sqm	£2871 per sqm	£3261 per sqm	£3409 per sqm		Current	Inflated	Inflated
Sales value									Sales value		(10% real growth)	(25% real growth)
Eper sq m									£per sq m			
£3,444	8	8	8	8	8	8	8	8	£3,444	A		
£4,198	8	8	8	8	8	8	8	8	£4,198		A	
£4,951	8	0	8	8	8	8	8	⊗	£4,951			A
£5,705	0	0	8	8	8	8	8	8	£5,705			
£6,458	0	0	89	8	8	8	8	8	£6,458			1
£7,212	0	0	89	8	8	8	8	8	£7,212			
£7,965	8	(3)	(9)	8	(3)	8	8	8	£7,965			
£8,719	(8)	(6)	(9)	8	(3)	(9)	8	8	£8,719			
£9,472	8	(0)	(9)	(9)	(9)	(9)	8	8	£9,472			
£10,226	8	0	(0)	0	0	0	(8)	0	£10,226	V		
£10,979	8	0	(0)	0	0	0	0	0	£10,979		V	
£11,733	8	0	0	0	0	8	8	0	£11,733			
£12,486	8	8	(9)	8	<u>(3)</u>	8	8	8	£12,486			
£13.240	(8)	(9)	(0)	(3)	(3)	(8)	(2)	(8)	£13,240			V

RLVs less existing use value	£4,000,000 per hectare	Community sites/backlands
	£1,619,433 per acre	

Density - units/ha ->	100 uph	150 uph	200 uph	250 uph	300 uph	350 uph	450 uph	625 uph			Value ranges	
Build costs ->						£2871 per sqm			 	Current	Inflated	Inflated
Sales value									Sales value		(10% real growth)	(25% real growth)
per sq m									per sq m			
£3,444	8	8	8	8	8	8	8	8	£3,444	A		
£4,198	8	(8	8	8	8	8	8	£4,198		A	
£4,951	<u>©</u>	0	8	8	8	8	8	8	£4,951			A
£5,705	<u>©</u>	(2)	<u>©</u>	8	8	8	8	8	£5,705			
£6,458	<u>©</u>	(2)	<u>©</u>	(3)	8	8	8	8	£6,458			
£7,212	<u>©</u>	(2)	8	(3)	8	8	8	8	£7,212			
£7,965	<u>©</u>	(3)	8	(3)	8	8	8	8	£7,965			
£8,719	8	(3)	8	(3)	<u>©</u>	8	8	8	£8,719			
£9,472	3	8	8	(3)	<u> </u>	8	8	8	£9,472			
£10,226	<u> </u>	8	8	8	©	8	8	©	£10,226			
£10,979	<u>(3)</u>	(3)	©	8	<u> </u>	(3)	(3)	(3)	£10,979		▼	
£11,733	<u>©</u>	0	<u>©</u>	0	0	<u>©</u>	(6)	9	£11,733			-
£12,486	<u>©</u>	(2)	<u>©</u>	8	8	<u>©</u>	(9)	8	£12,486			
£13,240	<u> </u>	<u>©</u>	<u>©</u>	<u>(0)</u>	<u> </u>	<u>©</u>	<u> </u>	<u>©</u>	£13,240			V

MODEL 24										All HSg
Density -										
units/ha ->	100 uph	150 uph	200 uph	250 uph	300 uph	350 uph	450 uph	625 uph		% SR
										% SO
Build costs ->	£1554 per sqm	£1554 per sqm	£2087 per sqm	£2227 per sqm	£2584 per sqm	£2871 per sqm	£3261 per sqm	£3409 per sqm		S106 (priva
Sales value									Sales value	
per sm									per sm	S106 (afford
										CSH (uplift
£3,444	1,948,279	2,721,456	- 6,107,100	- 15,257,489	- 26,278,331	- 42,611,781	- 68,523,411	- 106,059,114	£3,444	CSH (p.u. u
£4,198	4,041,826	5,837,958	- 1,879,334	- 10,002,222	- 19,972,010	- 35,303,157	- 59,277,080	- 93,247,891	£4,198	Grant
£4,951	6,201,396	9,029,208	2,368,943	- 4,610,017	- 13,528,752	- 27,835,831	- 49,870,126	- 80,214,120	£4,951	Developer's
£5,705	8,413,045	12,316,262	6,667,411	844,323	- 6,948,557	- 20,209,805	- 40,302,551	- 66,957,800	£5,705	CIL (per sqm)*
£6,458	10,489,434	15,402,284	10,724,566	5,946,711	- 701,932	- 12,901,180	- 31,056,219	- 54,146,578	£6,458	
£7,212	12,633,452	18,588,821	14,845,915	11,117,291	5,567,180	- 5,452,759	- 21,649,264	- 41,112,806	£7,212	* plus Mayoral
£7,965	14,845,101	21,865,160	19,070,489	16,390,441	11,910,551	2,019,071	- 12,081,689	- 27,856,487	£7,965	
£8,719	16,921,489	24,935,801	23,061,303	21,375,574	17,957,676	9,116,286	- 2,952,130	- 15,075,201	£8,719	
£9,472	18,997,876		27,043,444	26,349,356	23,953,436	16,123,657	6,087,597	- 2,583,727	£9,472	
£10,226	21,074,265	31,077,082	31,025,586	31,290,095	29,935,597	23,119,755	15,070,614	9,783,731	£10,226	
£10,979	23,285,914	34,347,753	35,215,253	36,488,317	36,167,740	30,350,317	24,251,928	22,483,420	£10,979	
£11,733	25,362,302	37,418,394	39,178,990	41,429,057	42,096,627	37,279,936	33,124,118	34,630,947	£11,733	
£12,486	27,438,689	40,489,036	43,136,776	46,346,783	48,025,515	44,170,976	41,901,439	46,756,210		
£13.240	29.515.077	43.559.677	47.094.563	51.253.056	53.954.403	51.035.209	50.677.036	58.784.487	£13.240	


Aff Hsg	40%
% SR	50%
% SO	50%
S106 (private)	£1,500 per unit
S106 (affordable)	£1,500 per unit
CSH (uplift p.u. on PD)	Level 4
CSH (p.u. uplift on AH)	Level 4
Grant	Yes
Developer's profit	20%
CIL (per sqm)*	£250

RLVs less existing use value £15,620,000 per hectare £6,323,887 per acre lncl premium to landowner £1,744,000 per hectare

Density -												
ınits/ha ->	100 uph	150 uph	200 uph	250 uph	300 uph	350 uph	450 uph	625 uph			Value ranges	
Build costs ->	£1554 per sqm	£1554 per sqm	£2087 per sqm	£2227 per sqm	£2584 per sqm	£2871 per sqm	£3261 per sqm	£3409 per sqm		Current	Inflated	Inflated
Sales value									Sales value		(10% real growth)	(25% real growth
er sq m									per sq m			
£3,444	- 16,795,721	- 16,022,544	- 24,851,100	- 34,001,489	- 45,022,331	- 61,355,781	- 87,267,411	- 124,803,114	£3,444	A		
£4,198	- 14,702,174	- 12,906,042	- 20,623,334	- 28,746,222	- 38,716,010	- 54,047,157	- 78,021,080	- 111,991,891	£4,198			
£4,951	- 12,542,604	- 9,714,792	- 16,375,057	- 23,354,017	- 32,272,752	- 46,579,831	- 68,614,126	- 98,958,120	£4,951			A
£5,705	- 10,330,955	- 6,427,738	- 12,076,589	- 17,899,677	- 25,692,557	- 38,953,805	- 59,046,551	- 85,701,800	£5,705			
£6,458	- 8,254,566	- 3,341,716	- 8,019,434	- 12,797,289	- 19,445,932	- 31,645,180	- 49,800,219	- 72,890,578	£6,458			
£7,212	- 6,110,548	- 155,179	- 3,898,085	- 7,626,709	- 13,176,820	- 24,196,759	- 40,393,264	- 59,856,806	£7,212			
£7,965	- 3,898,899	3,121,160	326,489	- 2,353,559	- 6,833,449	- 16,724,929	- 30,825,689	- 46,600,487	£7,965			
£8,719	- 1,822,511	6,191,801	4,317,303	2,631,574	- 786,324	- 9,627,714	- 21,696,130	- 33,819,201	£8,719			
£9,472	253,876	9,262,442	8,299,444	7,605,356	5,209,436	- 2,620,343	- 12,656,403	- 21,327,727	£9,472	l V		
£10,226	2,330,265	12,333,082	12,281,586	12,546,095	11,191,597	4,375,755	- 3,673,386	- 8,960,269	£10,226	V		
£10,979	4,541,914	15,603,753	16,471,253	17,744,317	17,423,740	11,606,317	5,507,928	3,739,420	£10,979			
£11,733	6,618,302	18,674,394	20,434,990	22,685,057	23,352,627	18,535,936	14,380,118	15,886,947	£11,733			7 5
£12,486	8,694,689	21,745,036	24,392,776	27,602,783	29,281,515	25,426,976	23,157,439	28,012,210	£12,486			
£13,240	10,771,077	24,815,677	28,350,563	32,509,056	35,210,403	32,291,209	31,933,036	40,040,487	£13,240			T .

RLVs less existing use value £11,620,000 per hectare £4,704,453 per acre lncl premium to landowner £4,704,453 per acre telephone £4,944,000 per hectare

Density -									1
units/ha ->	100 uph	150 uph	200 uph	250 uph	300 uph	350 uph	450 uph	625 uph	
Build costs ->	£1554 per sqm	£1554 per sqm	£2087 per sqm	£2227 per sqm	£2584 per sqm	£2871 per sqm	£3261 per sqm	£3409 per sqm]
Sales value									Sales value
per sq m									per sq m
£3,444	- 11,995,721	- 11,222,544	- 20,051,100	- 29,201,489	- 40,222,331	- 56,555,781	- 82,467,411	- 120,003,114	£3,444
£4,198	- 9,902,174	- 8,106,042	- 15,823,334	- 23,946,222	- 33,916,010	- 49,247,157	- 73,221,080	- 107,191,891	£4,198
£4,951	- 7,742,604	- 4,914,792	- 11,575,057	- 18,554,017	- 27,472,752	- 41,779,831	- 63,814,126	- 94,158,120	£4,951
£5,705	- 5,530,955	- 1,627,738	- 7,276,589	- 13,099,677	- 20,892,557	- 34,153,805	- 54,246,551	- 80,901,800	£5,705
£6,458	- 3,454,566	1,458,284	- 3,219,434	- 7,997,289	- 14,645,932	- 26,845,180	- 45,000,219	- 68,090,578	£6,458
£7,212	- 1,310,548	4,644,821	901,915	- 2,826,709	- 8,376,820	- 19,396,759	- 35,593,264	- 55,056,806	£7,212
£7,965	901,101	7,921,160	5,126,489	2,446,441	- 2,033,449	- 11,924,929	- 26,025,689	- 41,800,487	£7,965
£8,719	2,977,489	10,991,801	9,117,303	7,431,574	4,013,676	- 4,827,714	- 16,896,130	- 29,019,201	£8,719
£9,472	5,053,876	14,062,442	13,099,444	12,405,356	10,009,436	2,179,657	- 7,856,403	- 16,527,727	£9,472
£10,226	7,130,265	17,133,082	17,081,586	17,346,095	15,991,597	9,175,755	1,126,614	- 4,160,269	£10,226
£10,979	9,341,914	20,403,753	21,271,253	22,544,317	22,223,740	16,406,317	10,307,928	8,539,420	£10,979
£11,733	11,418,302	23,474,394	25,234,990	27,485,057	28,152,627	23,335,936	19,180,118	20,686,947	£11,733
£12,486	13,494,689	26,545,036	29,192,776	32,402,783	34,081,515	30,226,976	27,957,439	32,812,210	£12,486
£13.240	15 571 077	29 615 677	33 150 563	37 309 056	40 010 403	37 091 209	36 733 036	44 840 487	£13 240



RLVs less existing use value 25,000,000 per hectare 22,429,150 per acre 1ccl premium to landowner 27,200,000 per hectare 22,429,150 per acre

Density - units/ha ->	400	450	000	250 uph	300 uph	350 uph	450 uph	625 uph				
	100 uph	150 uph	200 uph								Value ranges	
Build costs ->	£1554 per sqm	£1554 per sqm	£2087 per sqm	£2227 per sqm	£2584 per sqm	£2871 per sqm	£3261 per sqm	£3409 per sqm		Current	Inflated	Inflated
Sales value									Sales value		(10% real growth)	(25% real growth)
per sq m									per sq m			
£3,444	- 5,251,721	- 4,478,544	- 13,307,100	- 22,457,489	- 33,478,331	- 49,811,781	- 75,723,411	- 113,259,114	£3,444	A		
£4,198	- 3,158,174	- 1,362,042	- 9,079,334	- 17,202,222	- 27,172,010	- 42,503,157	- 66,477,080	- 100,447,891	£4,198			
£4,951	- 998,604	1,829,208	- 4,831,057	- 11,810,017	- 20,728,752	- 35,035,831	- 57,070,126	- 87,414,120	£4,951			A
£5,705	1,213,045	5,116,262	- 532,589	- 6,355,677	- 14,148,557	- 27,409,805	- 47,502,551	- 74,157,800	£5,705			
£6,458	3,289,434	8,202,284	3,524,566	- 1,253,289	- 7,901,932	- 20,101,180	- 38,256,219	- 61,346,578	£6,458			1
£7,212	5,433,452	11,388,821	7,645,915	3,917,291	- 1,632,820	- 12,652,759	- 28,849,264	- 48,312,806	£7,212			
£7,965	7,645,101	14,665,160	11,870,489	9,190,441	4,710,551	- 5,180,929	- 19,281,689	- 35,056,487	£7,965			
£8,719	9,721,489	17,735,801	15,861,303	14,175,574	10,757,676	1,916,286	- 10,152,130	- 22,275,201	£8,719			
£9,472	11,797,876	20,806,442	19,843,444	19,149,356	16,753,436	8,923,657	- 1,112,403	- 9,783,727	£9,472			
£10,226	13,874,265	23,877,082	23,825,586	24,090,095	22,735,597	15,919,755	7,870,614	2,583,731	£10,226	V		
£10,979	16,085,914	27,147,753	28,015,253	29,288,317	28,967,740	23,150,317	17,051,928	15,283,420	£10,979			
£11,733	18,162,302	30,218,394	31,978,990	34,229,057	34,896,627	30,079,936	25,924,118	27,430,947	£11,733		-	
£12,486	20,238,689	33,289,036	35,936,776	39,146,783	40,825,515	36,970,976	34,701,439	39,556,210	£12,486			
£13,240	22,315,077	36,359,677	39,894,563	44,053,056	46,754,403	43,835,209	43,477,036	51,584,487	£13,240			V

RLVs less existing use value £4,000,000 per hectare £1,619,433 per acre £1,819,433 per acre £4,800,000 per hectare

Density -	400	450	000	050	000	050	450	005				
units/ha ->	100 uph	150 uph	200 uph	250 uph	300 uph	350 uph	450 uph	625 uph			Value ranges	
Build costs ->	£1554 per sqm	£1554 per sqm	£2087 per sqm	£2227 per sqm	£2584 per sqm	£2871 per sqm	£3261 per sqm	£3409 per sqm		Current	Inflated	Inflated
Sales value									Sales value		(10% real growth)	(25% real growth)
£per sq m									£per sq m			
£3,444	- 2,851,721	- 2,078,544	- 10,907,100	- 20,057,489	- 31,078,331	- 47,411,781	- 73,323,411	- 110,859,114	£3,444	A		
£4,198	- 758,174	1,037,958	- 6,679,334	- 14,802,222	- 24,772,010	- 40,103,157	- 64,077,080	- 98,047,891	£4,198			
£4,951	1,401,396	4,229,208	- 2,431,057	- 9,410,017	- 18,328,752	- 32,635,831	- 54,670,126	- 85,014,120	£4,951			A
£5,705	3,613,045	7,516,262	1,867,411	- 3,955,677	- 11,748,557	- 25,009,805	- 45,102,551	- 71,757,800	£5,705			
£6,458	5,689,434	10,602,284	5,924,566	1,146,711	- 5,501,932	- 17,701,180	- 35,856,219	- 58,946,578	£6,458			1 1
£7,212	7,833,452	13,788,821	10,045,915	6,317,291	767,180	- 10,252,759	- 26,449,264	- 45,912,806	£7,212			
£7,965	10,045,101	17,065,160	14,270,489	11,590,441	7,110,551	- 2,780,929	- 16,881,689	- 32,656,487	£7,965			
£8,719	12,121,489	20,135,801	18,261,303	16,575,574	13,157,676	4,316,286	- 7,752,130	- 19,875,201	£8,719			
£9,472	14,197,876	23,206,442	22,243,444	21,549,356	19,153,436	11,323,657	1,287,597	- 7,383,727	£9,472			
£10,226	16,274,265	26,277,082	26,225,586	26,490,095	25,135,597	18,319,755	10,270,614	4,983,731	£10,226	V		
£10,979	18,485,914	29,547,753	30,415,253	31,688,317	31,367,740	25,550,317	19,451,928	17,683,420	£10,979			
£11,733	20,562,302	32,618,394	34,378,990	36,629,057	37,296,627	32,479,936	28,324,118	29,830,947	£11,733			
£12,486	22,638,689	35,689,036	38,336,776	41,546,783	43,225,515	39,370,976	37,101,439	41,956,210	£12,486			
£13,240	24,715,077	38,759,677	42,294,563	46,453,056	49,154,403	46,235,209	45,877,036	53,984,487	£13,240			V

	-								
Density -									
units/ha ->	100 uph	150 uph	200 uph	250 uph	300 uph	350 uph	450 uph	625 uph	
Build costs ->	£1554 per sqm	£1554 per sqm	£2087 per sqm	£2227 per sqm	£2584 per sqm	£2871 per sqm	£3261 per sqm	£3409 per sqm	
Sales value									Sales value
psm									psm
£3,444	1,948,279	2,721,456	- 6,107,100	- 15,257,489	- 26,278,331	- 42,611,781	- 68,523,411	- 106,059,114	£3,444
£4,198	4,041,826	5,837,958	- 1,879,334	- 10,002,222	- 19,972,010	- 35,303,157	- 59,277,080	- 93,247,891	£4,198
£4,951	6,201,396	9,029,208	2,368,943	- 4,610,017	- 13,528,752	- 27,835,831	- 49,870,126	- 80,214,120	£4,951
£5,705	8,413,045	12,316,262	6,667,411	844,323	- 6,948,557	- 20,209,805	- 40,302,551	- 66,957,800	£5,705
£6,458	10,489,434	15,402,284	10,724,566	5,946,711	- 701,932	- 12,901,180	- 31,056,219	- 54,146,578	£6,458
£7,212	12,633,452	18,588,821	14,845,915	11,117,291	5,567,180	- 5,452,759	- 21,649,264	- 41,112,806	£7,212
£7,965	14,845,101	21,865,160	19,070,489	16,390,441	11,910,551	2,019,071	- 12,081,689	- 27,856,487	£7,965
£8,719	16,921,489	24,935,801	23,061,303	21,375,574	17,957,676	9,116,286	- 2,952,130	- 15,075,201	£8,719
£9,472	18,997,876	28,006,442	27,043,444	26,349,356	23,953,436	16,123,657	6,087,597	- 2,583,727	£9,472
£10,226	21,074,265	31,077,082	31,025,586	31,290,095	29,935,597	23,119,755	15,070,614	9,783,731	£10,226
£10,979	23,285,914	34,347,753	35,215,253	36,488,317	36,167,740	30,350,317	24,251,928	22,483,420	£10,979
£11,733	25,362,302	37,418,394	39,178,990	41,429,057	42,096,627	37,279,936	33,124,118	34,630,947	£11,733
£12,486	27,438,689	40,489,036	43,136,776	46,346,783	48,025,515	44,170,976	41,901,439	46,756,210	£12,486
£13,240	29,515,077	43,559,677	47,094,563	51,253,056	53,954,403	51,035,209	50,677,036	58,784,487	£13,240

Aff Hsg	40%
% SR	50%
% SO	50%
S106 (private)	£1,500 per unit
S106 (affordable)	£1,500 per unit
CSH (% uplift on Private	0%
CSH (% uplift on AH)	0%
Grant	Yes
Developer's profi	20%

RLVs less existing use value	£15,620,000 per hectare	Office
	CC 222 007 max anno	

Density - units/ha ->	100 uph	150 uph	200 uph	250 uph	300 uph	350 uph	450 uph	625 uph			Value ranges	
Build costs->	£1554 per sqm	£1554 per sqm	£2087 per sqm	£2227 per sqm	£2584 per sqm	£2871 per sqm	£3261 per sqm	£3409 per sqm		Current	Inflated	Inflated
Sales value £per sq m									Sales value £per sq m		(10% real growth)	(25% real growth)
£3,444	8	8	8	8	8	8	8	8	£3,444	A		
£4,198	8	8	8	8	8	8	8	8	£4,198		A	
£4,951	8	8	8	8	8	8	8	8	£4,951			<u> </u>
£5,705	8	8	8	8	8	8	8	8	£5,705			
£6,458	8	8	8	8	8	8	8	8	£6,458			_
£7,212	8	8	8	8	8	8	8	8	£7,212			
£7,965	8	8	8	8	8	8	8	8	£7,965			
£8,719	8	8	8	8	8	8	8	8	£8,719			
£9,472	(2)	8	(8)	8	8	8	8	8	£9,472			
£10,226	(9)	8	9	9	0	9	8	8	£10,226	V		
£10,979	(3)	(3)	(8)	8	(9)	(9)	(6)	(8)	£10,979		V	
£11,733	(3)	(3)	(8)	(8)	(3)	(9)	(6)	(8)	£11,733			_
£12,486	<u> </u>	(0)	8	8	(0)	(0)	(6)	8	£12,486			
£13,240	8	8	0	(8)	0	0	9	0	£13,240			V

RLVs less existing use value	£11,620,000 per hectare	Industrial/Storage/Distribution
	£4,704,453 per acre	

Density -									1			
units/ha ->	100 uph	150 uph	200 uph	250 uph	300 uph	350 uph	450 uph	625 uph			Value ranges	
Build costs ->	£1554 per sqm	£1554 per sqm	£2087 per sqm	£2227 per sqm	£2584 per sqm	£2871 per sqm	£3261 per sqm	£3409 per sqm	ļ	Current	Inflated	Inflated
Sales value									Sales value		(10% real growth)	(25% real growth)
per sq m									per sq m			
£3,444	8	8	8	8	8	8	8	8	£3,444	A		
£4,198	8	8	8	8	8	8	8	8	£4,198			
£4,951	8	8	8	8	8	8	8	8	£4,951			A
£5,705	8	8	8	8	8	8	8	8	£5,705			
£6,458	8	8	8	8	8	8	8	8	£6,458			
£7,212	8	8	<u>©</u>	8	8	8	8	8	£7,212			
£7,965	8	8	<u>©</u>	©	8	8	8	8	£7,965			
£8,719	8	8	<u>©</u>	©	<u>©</u>	8	8	8	£8,719			
£9,472	8	8	<u> </u>	9	<u> </u>	8	8	8	£9,472			
£10,226	8	8	<u> </u>	9	©	8	<u> </u>	8	£10,226	V		
£10,979	8	8	<u> </u>	8	©	8	<u> </u>	8	£10,979		V	
£11,733	8	8	(9)	9	(9)	9	(9)	8	£11,733			
£12,486	8	8	(9)	8	(9)	9	(9)	8	£12,486			
£13,240	<u> </u>	<u> </u>	0	0	<u> </u>	<u>@</u>	<u> </u>	<u>©</u>	£13,240			▼

RLVs less exis	ting use value			£6,000,000 £2,429,150	per hectare per acre		Car Parking sites etc		
Density -	100 uph	150 uph	200 uph	250 unh	300 uph	350 unh	450 uph	625	

RLVs less existi	£6,000,000 £2,429,150	per hectare per acre		Car Parking si	tes etc							
Density - units/ha ->	100 uph	150 uph	200 uph	250 uph	300 uph	350 uph	450 uph	625 uph			Value ranges	
Build costs ->	£1554 per sqm	£1554 per sqm	£2087 per sqm	£2227 per sqm	£2584 per sqm	£2871 per sqm	£3261 per sqm			Current	Inflated (10% real growth)	Inflated (25% real growth)
Sales value £per sq m									Sales value £per sq m		(10% teal growth)	(25% real glowth)
£3,444	8	8	8	8	8	8	8	8	£3,444			
£4,198	8	8	8	8	8	8	8	8	£4,198			
£4,951	8	0	8	8	8	8	8	⊗	£4,951			A
£5,705	8	0	8	8	8	8	8	⊗	£5,705			
£6,458	©	0	8	8	8	8	8	8	£6,458			1
£7,212	©	0	8	8	8	8	8	8	£7,212			
£7,965	(8)	8	8	<u> </u>	0	8	8	8	£7,965			
£8,719	(8)	0	8	(9)	0	8	8	8	£8,719			
£9,472	(8)	0	8	(4)	0	8	8	8	£9,472			
£10,226	8	0	8	(3)	0	0	0	0	£10,226	V		
£10,979	8	0	8	<u>()</u>	0	0	0	0	£10,979		V	
£11,733	8	0	8	8	0	0	0	0	£11,733			
£12,486	8	0	9	8	0	0	0	0	£12,486			
£13,240	8	8	8	8	8	8	8	8	£13,240			V V

RLVs less existing use value	£4,000,000 per hectare	Community sites/backlands
	£1,619,433 per acre	

Density - units/ha ->	100 uph	150 uph	200 uph	250 uph	300 uph	350 uph	450 uph	625 uph			Value ranges	
Build costs ->		£1554 per sqm								Current	Inflated	Inflated
Sales value									Sales value		(10% real growth)	(25% real growth)
per sq m									per sq m			
£3,444	8	8	8	8	8	8	8	8	£3,444			
£4,198	8	8	8	8	8	8	8	8	£4,198		A	
£4,951	(3)	3	8	8	8	8	8	8	£4,951			A
£5,705	<u>©</u>	8	<u>©</u>	8	8	8	8	8	£5,705			
£6,458	<u>©</u>	8	<u>©</u>	9	8	8	8	8	£6,458			1
£7,212	<u> </u>	<u>©</u>	<u>©</u>	(3)	<u> </u>	8	8	8	£7,212			
£7,965	8	0	0	8	0	8	8	8	£7,965			
£8,719	8	8	(9)	8	0	0	8	8	£8,719			
£9,472	(3)	<u> </u>	©	8	<u> </u>	<u> </u>	<u>©</u>	8	£9,472			
£10,226	©	0	0	8	0	0	(3)	0	£10,226	V		
£10,979	(0	©	<u>(9)</u>	0	0	(3)	(£10,979		V	
£11,733	<u>©</u>	0	<u> </u>	<u> </u>	0	0	0	8	£11,733			-
£12,486	<u>©</u>	8	<u>©</u>	9	8	8	3	(3)	£12,486			
£13,240	(0	0		0	0	(8)	0	£13,240			V